

A new look at life



Investment Report January, 2010

BALANCED & GROWTH FUND 1
LIFE LIQUID FUND
LIFE INCOME FUND
LIFE EQUITY FUND
LIFE AGGRESSIVE GROWTH FUND
LIFE STABLE GROWTH FUND
LIFE SHORT-TERM FIXED INCOME FUND
LIFE GROWTH MAXIMISER FUND
LIFE LARGE CAP EQUITY FUND
LIFE GROWTH ENABLER FUND
LIFE CAPITAL GUARANTEE FUND
LIFE SELECT EQUITY FUND 12
110% CAPITAL GUARANTEE FUND
TATA AIG TOP 50
TATA AIG TOP 200 15
TATA AIG AGGRESSIVE FLEXI FUND
TATA AIG STABLE FLEXI FUND 17
TATA AIG BOND FUND
TATA AIG APEX INVESTMENT FUND
TATA AIG APEX RETURN LOCK-IN FUND
INFRASTRUCTURE
SUPER SELECT EQUITY FUND
TATA AIG APEX RETURN LOCK-IN FUND - 2 23
SUPER 110% CAP GR FUND
SUPER SELECT EQUITY PENSION FUND
APEX PENSION INVESTMENT FUND (10 YEARS TERM)
APEX PENSION INVESTMENT FUND (15 YEARS TERM)
APEX PENSION INVESTMENT FUND (20 YEARS TERM)
APEX PENSION INVESTMENT FUND SP
WHOLE LIFE AGGRESSIVE GROWTH FUND
WHOLE LIFE INCOME FUND
WHOLE LIFE STABLE GROWTH FUND
WHOLE LIFE MID-CAP EQUITY FUND
WHOLE LIFE SHORT-TERM FIXED INCOME FUND
FUTURE EQUITY PENSION FUND
FUTURE GROWTH PENSION FUND
FUTURE CAPITAL GUARANTEE PENSION FUND
FUTURE BALANCED PENSION FUND
FUTURE INCOME PENSION FUND
FUTURE SELECT EQUITY FUND

Balanced and Growth Fund

Investment Report January, 2010

PERFORMANCE - BALANCED FUND (NAV [in Rs.] as on 29-Jan-10 is 18.9930)

PERIOD	DATE	NAV	NAV Change
Last 1 Month	31-Dec-09	19.3860	-2.03%
Last 3 Months	30-Oct-09	18.6260	1.97%
Last 6 Months	31-Jul-09	18.2370	4.15%
Last 1 Year	30-Jan-09	14.7300	28.94%
Since Inception	02-Mar-04	10.0000	11.45%

Note: The investment income and prices may go down as well as up. "Since Inception" period returns are calculated as per CAGR.

PERFORMANCE - GROWTH FUND

(NAV [in Rs.] as on 29-Jan-10 is 22.8950)

PERIOD	DATE	NAV	NAV Change
Last 1 Month	31-Dec-09	23.6650	-3.25%
Last 3 Months	30-Oct-09	22.4250	2.10%
Last 6 Months	31-Jul-09	21.8170	4.94%
Last 1 Year	30-Jan-09	15.9890	43.19%
Since Inception	02-Mar-04	10.0000	15.03%

Note: The investment income and prices may go down as well as up. "Since Inception" period returns are calculated as per CAGR.

Life Liquid Fund

Investment Report January, 2010

Investment Objective: To provide safety of funds, liquidity and return on investments, in that order.

NAV Calculation: Daily

Tax Benefits: Premiums paid under this plan are eligible for tax benefits under Section 80C of the Income Tax Act, 1961. Also, any sum received under this plan is exempt from tax under Section 10(10D) of the Income Tax Act, 1961 and are subject to amendments made therein from time to time.

Fund Manager: Mr. Saravana Kumar

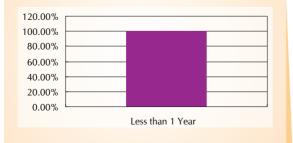
PERFORMANCE - LIF	E LIQUID FUND	(NAV [in Rs.] & (CRISIL Liquid Fund Index as on 29-Jan-10 is	13.8400 and 154	49.7719 respectively)
PERIOD	DATE	NAV	CRISIL Liquid Fund Index	NAV Change	INDEX Change
Last 1 Month	31-Dec-09	13.7880	1545.9790	0.38%	0.25%
Last 3 Months	30-Oct-09	13.6470	1539.0416	1.41%	0.70%
Last 6 Months	31-Jul-09	13.4410	1528.5427	2.97%	1.39%
Last 1 Year	30-Jan-09	12.9890	1486.2349	6.55%	4.28%
Since Inception	02-Mar-04	10.0000	1103.1500	5.65%	5.92%

Note: The investment income and prices may go down as well as up. "Since Inception" period returns are calculated as per CAGR.



RATING	% to NAV
CD/CP's	79.50
Cash Bank & Others	20.50
Total	100.00





	ASSET A	ALLOCATION
79.1	50%	20.50%
	CD/CP's	Cash, Bank & Others
	CD/CP's	Cash, Bank & Others

ASSET ALLOCATION	% to NAV
CD/CP's	79.50
Cash Bank & Others	20.50
Net Assets	100.00

PORTFOLIO		
Instrument	Rating	% of NAV
CD/CP's		79.50
RECL 2010 - CP	P1 +	19.56
Canara Bank 2010 - CD	P1+	10.35
Indian Oil Corp. 2010 - CP	P1+	10.13
ICICI Bank 2010 - CD	P1+	9.49
HDFC Bank 2010 - CD	P1+	9.05
Corporation Bank 2010 - CD	P1+	8.99
Axis Bank 2010 -CD	P1+	5.90
State Bank of Patiala 2010 - CD	P1+	3.02
Bank of Baroda 2010 - CD	P1 +	3.01
CASH BANK & OTHERS		20.50
Cash Bank & Others		20.50
Net Assets		100.00

Life Income Fund

10.08% 9.82%

9 53%

Government Securities Cash Bank & Others

Investment Report January, 2010

Investment Objective: To provide long-term capital appreciation by investing in high credit quality fixed-income instruments. Stability of return and protection of principal over a long-term investment horizon will be the prime driver for investment management.

NAV Calculation: Daily

Tax Benefits: Premiums paid under this plan are eligible for tax benefits under Section 80C of the Income Tax Act, 1961. Also, any sum received under this plan is exempt from tax under Section 10(10D) of the Income Tax Act, 1961 and are subject to amendments made therein from time to time.

Fund Manager: Mr. Saravana Kumar

PERFORMANCE - LIFE INCOME FUND

(NAV [in Rs.] & CRISIL Composite Bond Fund Index as on 29-Jan-10 is 13.2900 and 1575.3191 respectively)

PERIOD	DATE	NAV	CRISIL Composite Bond Fund Index	NAV Change	INDEX Change	ASSET A	
Last 1 Month	31-Dec-09	13.2090	1566.5262	0.61%	0.56%		
Last 3 Months	30-Oct-09	13.0160	1548.1524	2.11%	1.75%		
Last 6 Months	31-Jul-09	12.9100	1543.0987	2.94%	2.09%		
Last 1 Year	30-Jan-09	12.2540	1504.7636	8.45%	4.69%	70.58%	∠ 9.
Since Inception	02-Mar-04	10.0000	1193.2000	4.93%	4.81%	Corporate Bonds	Government Securi
A CONTRACT OF A CONTRACT.					<u></u>	CD/CP's	Cash Bank & Other

Note: The investment income and prices may go down as well as up. "Since Inception" period returns are calculated as per CAGR.

Instrument Rating % of NAV Government Securities 10.08 7.59% GOI 2016 Sovereign 5.88 6.07% GOI 2015 Sovereign 0.72 8.07% GOI 2015 Sovereign 0.63 9.39% GOI 2011 Sovereign 0.63 9.39% GOI 2011 Sovereign 0.09 Corporate Bonds 70.58 200% Tata Motors Ltd 2014 AAA 4.91 11.00% IDFC 2010 AAA 3.83 9.50% Exim Bank 2013 AAA 3.72 10.00% IDFC 2012 AAA 3.30 2.00% Power Grid 2014 AAA 3.72 10.00% IDFC 2012 AAA 3.30 2.00% Power Grid 2014 AAA 2.96 8.50% Exim Bank 2011 AAA 2.96 9.35% ILFS 2010 AAA 2.96 8.40% HDFC 2012 AAA 2.95 8.40% HDFC 2012 AAA 2.92 10.75% Reliance Industries 2018 AAA 2.43 9.85% Rural Elect Corp. 2017 AAA 2.30 9.45% REC 2013 AAA 2.16 7.45% 1.00%	PORTFOLIO		
Government Securities10.087.59% GOI 2016Sovereign5.886.07% GOI 2015Sovereign0.728.07% GOI 2017Sovereign0.639.39% GOI 2011Sovereign0.639.39% GOI 2011Sovereign0.632.00% Tata Motors Ltd 2014AAA4.9111.00% IDFC 2010AAA4.4210.00% PFC 2012AAA3.839.50% Exim Bank 2013AAA3.7210.00% IDFC 2012AAA3.302.00% IDFC 2012AAA3.302.00% IDFC 2012AAA2.968.50% Exim Bank 2011AAA2.969.35% ILFS 2010AAA2.958.40% HDFC 2012AAA2.920.75% Reliance Industries 2018AAA2.939.45% Rtral Elect Corp. 2017AAA2.309.45% Rtral Elect Corp. 2017AAA2.167.45% ILC Housing Finance Ltd 2012AAA2.167.45% Rural Elect Corp. 2011AAA2.0310.95% Rural Elect Corp. 2011AAA2.0310.95% Rural Elect Corp. 2012AAA1.8410.75% Rural Elect Corp. 2012AAA1.539.20% LUC Housing Finance 2010AAA1.539.20% Power Grid Corp. 2012AAA1.539.20% HDFC 2013AAA1.539.20% Luch Auta 2013AAA1.539.20% Power Grid Corp. 2020AAA1.439.20% Power Grid Corp. 2012AAA1.539.20% HDFC 2013AAA1.539.20% HDFC 2014 </th <th></th> <th>Rating</th> <th>% of NAV</th>		Rating	% of NAV
7.59% GOI 2016 Sovereign 5.88 6.07% GOI 2014 Sovereign 2.77 7.61% GOI 2015 Sovereign 0.63 9.39% GOI 2011 Sovereign 0.09 Corporate Bonds 70.58 2.00% Tata Motors Ltd 2014 AAA 4.42 10.00% IDFC 2012 AAA 3.83 9.50% Exim Bank 2013 AAA 3.83 9.50% Exim Bank 2011 AAA 3.30 2.00% IDFC 2012 AAA 3.30 2.00% Indian Hotels Company Ltd 2014 AAA 2.96 8.50% Exim Bank 2011 AAA 2.96 9.35% ILFS 2010 AAA 2.95 8.40% HDFC 2012 AAA 2.95 8.40% HDFC 2014 AAA 2.90 7.35% HPCL 2012 AAA 2.30 9.45% Rural Elect Corp. 2017 AAA 2.30 9.45% REC 2013 AAA 2.43 9.45% REC 2013 AAA 2.36 9.45% REC 2013 AAA 2.05 10.00% HDFC Ltd. 2010 AAA 2.05 10.00% HDFC Ltd. 2010 AAA 2.05			
6.07% GOI 2014 Sovereign 2.77 7.61% GOI 2015 Sovereign 0.72 8.07% GOI 2017 Sovereign 0.09 Corporate Bonds 70.58 2.00% Tata Motors Ltd 2014 AAA 4.91 11.00% IDFC 2010 AAA 3.83 9.50% Exim Bank 2013 AAA 3.83 9.50% Exim Bank 2013 AAA 3.30 2.00% IDFC 2012 AAA 3.30 2.00% IDFC 2012 AAA 3.30 2.00% IDFC 2012 AAA 2.96 8.50% Exim Bank 2011 AAA 2.96 9.35% ILFS 2010 AAA 2.95 8.40% HDFC 2014 AAA 2.92 7.35% HPCL 2012 AAA 2.92 9.45% REC 2013 AAA 2.92 10.75% Reliance Industries 2018 AAA 2.43 9.45% REC 2013 AAA 2.30 9.45% REC 2013 AAA 2.06 11.00% PFC 2018 AAA 2.05 10.00% HDFC Ltd. 2010 AAA 2.05 10.00% HDFC Ltd. 2010 AAA 1.61 11.00%		Sovoroign	
7.61% GOI 2015 Sovereign 0.72 8.07% GOI 2017 Sovereign 0.63 9.39% GOI 2011 Sovereign 0.09 Corporate Bonds 70.58 2.00% Tata Motors Ltd 2014 AAA 4.91 11.00% IDFC 2010 AAA 3.83 9.50% Exim Bank 2013 AAA 3.75 9.20% Power Grid 2014 AAA 3.75 9.20% Nower Grid 2014 AAA 3.72 10.00% IDFC 2012 AAA 3.30 2.00% Indian Hotels Company Ltd 2014 AAA 2.96 8.50% Exim Bank 2011 AAA 2.96 8.40% HDFC 2012 AAA 2.95 8.40% HDFC 2014 AAA 2.92 8.40% HDFC 2014 AAA 2.93 9.85% Rural Elect Corp. 2017 AAA 2.30 9.45% REC 2013 AAA 2.30 9.45% REC 2012 AAA 2.30 9.45% REC 2013 AAA 2.05 10.00% PFC 2018 AAA 2.03 10.95% Rural Elect Corp. 2011 AAA 2.06 9.60% ICIC Housing Finance 2010 AAA			
8.07% GOI 2017 Sovereign 0.63 9.39% GOI 2011 Sovereign 0.09 Corporate Bonds 70.58 2.00% Tata Motors Ltd 2014 AAA 4.91 11.00% IDFC 2010 AAA 3.83 9.50% Exim Bank 2013 AAA 3.75 9.20% Power Grid 2014 AAA 3.72 10.00% IDFC 2012 AAA 3.30 2.00% Idian Hotels Company Ltd 2014 AAA 2.96 8.50% Exim Bank 2011 AAA 2.96 8.50% Exim Bank 2011 AAA 2.95 8.40% HDFC 2012 AAA 2.95 8.40% HDFC 2012 AAA 2.95 8.40% HDFC 2012 AAA 2.95 8.40% HPC 2012 AAA 2.30 9.45% REC 2013 AAA 2.43 9.85% Rural Elect Corp. 2017 AAA 2.30 9.45% REC 2013 AAA 2.28 6.90% PFC 2012 AAA 2.16 7.45% LIC Housing Finance Ltd 2012 AAA 2.16 7.45% Rera Elect Corp. 2011 AAA <td></td> <td></td> <td></td>			
9.39% GOI 2011 Sovereign 0.09 Corporate Bonds 70.58 2.00% Tata Motors Ltd 2014 AAA 4.91 11.00% IDFC 2010 AAA 3.83 9.50% Exim Bank 2013 AAA 3.75 9.20% Power Grid 2014 AAA 3.72 10.00% IDFC 2012 AAA 3.30 2.00% Indian Hotels Company Ltd 2014 AAA 2.96 9.35% ILFS 2010 AAA 2.95 8.40% HDFC 2014 AAA 2.96 9.35% ILFS 2010 AAA 2.95 8.40% HDFC 2014 AAA 2.96 9.35% Rel Les 2010 AAA 2.92 0.7.35% Reliance Industries 2018 AAA 2.43 9.85% Rural Elect Corp. 2017 AAA 2.30 9.45% REC 2013 AAA 2.28 6.90% PFC 2012 AAA 2.16 7.45% LIC Housing Finance Ltd 2012 AAA 2.03 10.00% HDFC Ltd. 2010 AAA 1.61 10.00% REC 2018 AAA 1.63 9.80% RECL 2016 AAA<			
Corporate Bonds70.582.00% Tata Motors Ltd 2014AAA4.9111.00% IDFC 2010AAA4.4210.00% PFC 2012AAA3.839.50% Exim Bank 2013AAA3.759.20% Power Grid 2014AAA3.302.00% Indian Hotels Company Ltd 2014AAA2.969.35% LIFS 2010AAA2.969.35% HPC 2012AAA2.958.40% HDFC 2014AAA2.907.35% HPCL 2012AAA2.9210.75% Reliance Industries 2018AAA2.439.85% Rural Elect Corp. 2017AAA2.309.45% REC 2013AAA2.167.45% LIC Housing Finance Ltd 2012AAA2.167.45% RCL 2018AAA2.0510.00% HDFC Ltd. 2010AAA2.0510.00% HDFC Ltd. 2010AAA2.0310.95% Rural Elect Corp. 2011AAA1.879.15% LIC Housing Finance 2010AAA1.589.80% RCL 2016AAA1.589.80% Rural Elect Corp. 2013AAA1.569.20% Larsen & Toubro 2012AAA1.508.80% Power Grid Corp. 2012AAA1.439.20% Larsen & Toubro 2012AAA1.508.80% PrC 2013AAA1.439.20% Lord Grid 2015AAA1.519.20% Lord Grid 2015AAA1.439.20% Lord Bank 2010AAA1.519.20% Lord Corp. 2012AAA0.15CD/CP's9.821.44HDFC Bank 2010 - CDP1 +1.44 <td>9 39% GOL 2011</td> <td></td> <td></td>	9 39% GOL 2011		
2.00% Tata Motors Ltd 2014 AAA 4.91 11.00% IDFC 2010 AAA 3.43 10.00% PFC 2012 AAA 3.83 9.50% Exim Bank 2013 AAA 3.75 9.20% Power Grid 2014 AAA 3.72 10.00% IDFC 2012 AAA 3.30 2.00% Indian Hotels Company Ltd 2014 AAA 2.96 8.50% Exim Bank 2011 AAA 2.96 9.35% ILFS 2010 AAA 2.95 8.40% HDFC 2014 AAA 2.95 8.40% HDFC 2012 AAA 2.52 10.75% Reliance Industries 2018 AAA 2.43 9.85% Rural Elect Corp. 2017 AAA 2.30 9.45% REC 2013 AAA 2.16 7.45% LIC Housing Finance Ltd 2012 AAA 2.16 7.45% LIC Housing Finance Ltd 2012 AAA 2.03 10.95% Rural Elect Corp. 2011 AAA 2.03 10.95% Rural Elect Corp. 2011 AAA 1.87 9.15% LIC Housing Finance 2010 AAA 1.84 10.75% Rural Elect Corp. 2012 AAA 1.53 9.20% Larsen & Toubro 2012 AAA 1	Corporate Bonds	Jovereign	
11.00% IDFC 2010 AAA 4.42 10.00% PFC 2012 AAA 3.83 9.50% Exim Bank 2013 AAA 3.75 9.20% Power Grid 2014 AAA 3.72 10.00% IDFC 2012 AAA 3.30 2.00% Indian Hotels Company Ltd 2014 AAA 2.96 8.50% Exim Bank 2011 AAA 2.96 9.35% ILFS 2010 AAA 2.95 8.40% HDFC 2014 AAA 2.95 8.40% HDFC 2012 AAA 2.95 8.40% HDFC 2014 AAA 2.95 8.40% HDFC 2012 AAA 2.95 8.40% HDFC 2012 AAA 2.95 9.85% Rural Elect Corp. 2017 AAA 2.30 9.45% REC 2013 AAA 2.16 11.00% PFC 2018 AAA 2.16 11.00% PFC 2018 AAA 2.05 10.00% HDFC Ltd. 2010 AAA 2.05 10.00% HDFC Ltd. 2010 AAA 1.87 9.15% LIC Housing Finance 2010 AAA 1.87 9.15% Rural Elect Corp. 2013 AAA 1.50 8.80% Power Grid Corp. 2012 AAA	2 00% Tata Motors Ltd 2014	AAA	
10.00% PFC 2012 AAA 3.83 9.50% Exim Bank 2013 AAA 3.75 9.20% Power Grid 2014 AAA 3.72 10.00% IDFC 2012 AAA 3.30 2.00% Indian Hotels Company Ltd 2014 AA+ 2.96 8.50% Exim Bank 2011 AAA 2.96 9.35% ILFS 2010 AAA 2.95 8.40% HDFC 2014 AAA 2.90 7.35% HPCL 2012 AAA 2.52 10.75% Reliance Industries 2018 AAA 2.43 9.85% Rural Elect Corp. 2017 AAA 2.30 9.45% REC 2013 AAA 2.16 7.45% REC 2013 AAA 2.16 7.45% REC 2013 AAA 2.05 10.00% PFC 2012 AAA 2.05 10.00% PFC 2013 AAA 2.05 10.00% HDFC Ltd. 2010 AAA 1.91 7.65% RECL 2016 AAA 1.91 7.65% RECL 2016 AAA 1.87 9.80% ICICI Bank 2013 AAA 1.53 9.20% Power Grid Corp. 2012 AAA 1.53 9.20% Power Grid Corp. 2012 AAA			
9.50% Exim Bank 2013 AAA 3.75 9.20% Power Grid 2014 AAA 3.72 10.00% IDFC 2012 AAA 3.30 2.00% Initian Hotels Company Ltd 2014 AA+ 2.96 8.50% Exim Bank 2011 AAA 2.96 9.35% ILFS 2010 AAA 2.96 9.35% ILFS 2010 AAA 2.95 8.40% HDFC 2014 AAA 2.95 8.40% HDFC 2012 AAA 2.52 10.75% Reliance Industries 2018 AAA 2.43 9.85% Rural Elect Corp. 2017 AAA 2.30 9.45% REC 2013 AAA 2.43 9.85% Rural Elect Corp. 2017 AAA 2.05 10.00% PFC 2018 AAA 2.16 11.00% PFC 2018 AAA 2.05 10.00% HDFC Ltd. 2010 AAA 2.05 10.00% HDFC Ltd. 2010 AAA 1.84 10.75% Rural Elect Corp. 2013 AAA 1.84 10.75% Rural Elect Corp. 2012 AAA 1.50 9.80% ICICI Bank 2013 AAA 1.43 9.20% Larsen & Toubro 2012 AAA 1.43 9.20% Pow			
9.20% Power Grid 2014 AAA 3.72 10.00% IDFC 2012 AAA 3.30 2.00% Indian Hotels Company Ltd 2014 AA+ 2.96 8.50% Exim Bank 2011 AAA 2.96 9.35% ILFS 2010 AAA 2.95 8.40% HDFC 2014 AAA 2.95 8.40% HDFC 2012 AAA 2.92 10.75% Reliance Industries 2018 AAA 2.43 9.85% Rural Elect Corp. 2017 AAA 2.30 9.45% REC 2013 AAA 2.28 6.90% PFC 2012 AAA 2.16 7.45% LIC Housing Finance Ltd 2012 AAA 2.05 10.00% HDFC Ltd. 2010 AAA 2.03 10.95% Rural Elect Corp. 2011 AAA 2.03 10.95% Rural Elect Corp. 2010 AAA 1.87 9.15% LIC Housing Finance 2010 AAA 1.88 10.75% Rural Elect Corp. 2013 AAA 1.58 9.80% ICICI Bank 2013 AAA 1.58 9.80% Power Grid Corp. 2020 AAA 1.43 9.20% Power Grid Corp. 2012 AAA 1.43 9.20% Power Grid Corp. 2013 AAA 1			
10.00% IDFC 2012 AAA 3.30 2.00% Indian Hotels Company Ltd 2014 AA + 2.96 8.50% Exim Bank 2011 AAA 2.96 9.35% ILFS 2010 AAA 2.95 8.40% HDFC 2014 AAA 2.90 7.35% HPCL 2012 AAA 2.52 10.75% Reliance Industries 2018 AAA 2.30 9.45% REC 2013 AAA 2.28 6.90% PFC 2012 AAA 2.16 7.45% LIC Housing Finance Ltd 2012 AAA 2.05 10.00% HDFC Ltd. 2010 AAA 2.03 10.95% Rural Elect Corp. 2011 AAA 1.91 7.65% RECL 2016 AAA 1.87 9.15% LIC Housing Finance 2010 AAA 1.87 9.15% Rural Elect Corp. 2013 AAA 1.58 9.80% ICICI Bank 2013 AAA 1.58 9.20% Larsen & Toubro 2012 AAA 1.53 9.20% Rural Elect Corp. 2012 AAA 1.45 7.20% Rural Elect Corp. 2012 AAA 1.53 9.20% Larsen & Toubro 2012 AAA 1.45 7.20% Rural Elect Corp. 2012 AAA 1.43			
2.00% Indian Hotels Company Ltd 2014 AA+ 2.96 8.50% Exim Bank 2011 AAA 2.96 9.35% ILFS 2010 AAA 2.95 8.40% HDFC 2014 AAA 2.90 7.35% HPCL 2012 AAA 2.52 10.75% Reliance Industries 2018 AAA 2.43 9.85% Rural Elect Corp. 2017 AAA 2.30 9.45% REC 2013 AAA 2.16 7.45% LIC Housing Finance Ltd 2012 AAA 2.16 7.45% LIC Housing Finance Ltd 2012 AAA 2.05 10.00% HDFC Ltd. 2010 AAA 2.03 10.95% Rural Elect Corp. 2011 AAA 1.91 7.65% RECL 2016 AAA 1.87 9.15% LIC Housing Finance 2010 AAA 1.88 10.95% Rural Elect Corp. 2013 AAA 1.53 9.80% ICICI Bank 2013 AAA 1.53 9.20% Larsen & Toubro 2012 AAA 1.45 7.20% Rural Elect Corp. 2020 AAA 1.45 7.20% Rural Elect Corp. 2012 AAA 1.45 7.20% Rural Elect Corp. 2012 AAA 1.45 7.20% Rural Elect Corp. 2012			
8.50% Exim Bank 2011 AAA 2.96 9.35% ILFS 2010 AAA 2.95 8.40% HDFC 2014 AAA 2.90 7.35% HPCL 2012 AAA 2.52 10.75% Reliance Industries 2018 AAA 2.43 9.85% Rural Elect Corp. 2017 AAA 2.30 9.45% REC 2013 AAA 2.16 7.45% LIC Housing Finance Ltd 2012 AAA 2.16 7.45% LIC Housing Finance Ltd 2012 AAA 2.05 10.00% PFC 2018 AAA 2.03 10.95% Rural Elect Corp. 2011 AAA 2.03 10.95% Rural Elect Corp. 2010 AAA 1.87 9.15% LIC Housing Finance 2010 AAA 1.84 10.75% Rural Elect Corp. 2013 AAA 1.58 9.80% ICIC Bank 2013 AAA 1.53 9.20% Larsen & Toubro 2012 AAA 1.45 7.20% Rural Elect Corp. 2012			
9.35% ILFS 2010 AAA 2.95 8.40% HDFC 2014 AAA 2.90 7.35% HPCL 2012 AAA 2.52 10.75% Reliance Industries 2018 AAA 2.43 9.85% Rural Elect Corp. 2017 AAA 2.30 9.45% REC 2013 AAA 2.28 6.90% PFC 2012 AAA 2.16 7.45% LIC Housing Finance Ltd 2012 AAA 2.03 10.00% PFC 2018 AAA 2.05 10.00% PFC 2018 AAA 2.03 10.95% Rural Elect Corp. 2011 AAA 2.03 10.95% Rural Elect Corp. 2011 AAA 1.87 9.15% LIC Housing Finance 2010 AAA 1.87 9.15% LIC Housing Finance 2010 AAA 1.58 9.80% ICICI Bank 2013 AAA 1.58 9.80% ICICI Bank 2013 AAA 1.53 9.20% Larsen & Toubro 2012 AAA 1.45 7.20% Rural Elect Corp. 2012 AAA 1.43 9.20% Larsen & Toubro 2012 AAA 1.43 9.20% Larsen & Toubro 2012 AAA 1.58 9.80% IRFC 2010 AAA 1.17			
8.40% HDFC 2014 AAA 2.90 7.35% HPCL 2012 AAA 2.52 10.75% Reliance Industries 2018 AAA 2.43 9.85% Rural Elect Corp. 2017 AAA 2.30 9.45% REC 2013 AAA 2.28 6.90% PFC 2012 AAA 2.16 7.45% LIC Housing Finance Ltd 2012 AAA 2.16 7.45% LIC Housing Finance Ltd 2012 AAA 2.03 10.00% PFC 2018 AAA 2.03 10.95% Rural Elect Corp. 2011 AAA 1.61 10.00% HDFC Ltd. 2010 AAA 1.91 7.65% RECL 2016 AAA 1.87 9.15% LIC Housing Finance 2010 AAA 1.84 10.75% Rural Elect Corp. 2013 AAA 1.58 9.80% ICICI Bank 2013 AAA 1.53 9.20% Larsen & Toubro 2012 AAA 1.45 7.20% Rural Elect Corp. 2012 AAA 1.43 9.20% Power Grid Corp. 2012 AAA 1.43 9.20% Power Grid Corp 2013 AAA 1.43 9.20% Power Grid Corp 2013 AAA 0.58 9.80% PFC 2012 AAA 0.38 <td></td> <td></td> <td></td>			
7.35% HPCL 2012 AAA 2.52 10.75% Reliance Industries 2018 AAA 2.43 9.85% Rural Elect Corp. 2017 AAA 2.30 9.45% REC 2013 AAA 2.28 6.90% PFC 2012 AAA 2.16 7.45% LIC Housing Finance Ltd 2012 AAA 2.16 11.00% PFC 2018 AAA 2.05 10.00% HDFC Ltd. 2010 AAA 2.03 10.95% Rural Elect Corp. 2011 AAA 1.87 9.15% LIC Housing Finance 2010 AAA 1.87 9.15% Rural Elect Corp. 2013 AAA 1.58 9.80% ICICI Bank 2013 AAA 1.58 9.20% Larsen & Toubro 2012 AAA 1.50 8.80% Power Grid Corp. 2020 AAA 1.43 9.20% Rural Elect Corp. 2012 AAA 1.43 9.20% Rural Elect Corp. 2012 AAA 1.51 8.80% Power Grid Corp. 2012 AAA 1.43 9.20% Power Grid Corp 2013 AAA 1.53 9.20% HDFC Ltd. 2010 AAA 1.53 9.80% PFC 2012 AAA 0.58 9.80% HFC 2013 AAA 0.58			
10.75% Reliance Industries 2018 AAA 2.43 9.85% Rural Elect Corp. 2017 AAA 2.30 9.45% REC 2013 AAA 2.30 9.45% REC 2012 AAA 2.28 6.90% PFC 2012 AAA 2.16 7.45% LIC Housing Finance Ltd 2012 AAA 2.16 7.45% LIC Housing Finance Ltd 2012 AAA 2.05 10.00% HDFC Ltd. 2010 AAA 2.03 10.95% Rural Elect Corp. 2011 AAA 1.87 9.15% LIC Housing Finance 2010 AAA 1.87 9.15% LIC Housing Finance 2010 AAA 1.87 9.15% Rural Elect Corp. 2013 AAA 1.58 9.80% ICICI Bank 2013 AAA 1.53 9.20% Larsen & Toubro 2012 AAA 1.45 7.20% Rural Elect Corp. 2020 AAA 1.45 7.20% Rural Elect Corp. 2012 AAA 1.45 7.20% Rural Elect Corp. 2012 AAA 1.45 7.20% Rural Elect Corp. 2012 AAA 1.45 7.20% Rural Elect Corp. 2013 AAA 0.58 9.80% PFC 2013 AAA 0.58 9.80% PFC 2013 <			
9.85% Rural Elect Corp. 2017 AAA 2.30 9.45% REC 2013 AAA 2.28 6.90% PFC 2012 AAA 2.16 7.45% LIC Housing Finance Ltd 2012 AAA 2.16 11.00% PFC 2018 AAA 2.05 10.00% HDFC Ltd. 2010 AAA 2.03 10.95% Rural Elect Corp. 2011 AAA 1.91 7.65% RECL 2016 AAA 1.87 9.15% LIC Housing Finance 2010 AAA 1.87 9.15% Rural Elect Corp. 2013 AAA 1.58 9.80% ICICI Bank 2013 AAA 1.53 9.20% Larsen & Toubro 2012 AAA 1.45 7.20% Rural Elect Corp. 2012 AAA 1.45 9.20% Power Grid Corp. 2020 AAA 1.45 9.20% Power Grid Corp. 2012 AAA 1.43 9.20% Power Grid Corp. 2012 AAA 1.45 7.20% Rural Elect Corp. 2013 AAA 1.58 9.40% Power Grid Corp. 2013 AAA 1.58 9.20% Power Grid Corp 2013 AAA 1.58 9.68% IRFC 2010 AAA 1.17 10.10% Power Grid Corp 2013 AAA			
9.45% REC 2013 AAA 2.28 6.90% PFC 2012 AAA 2.16 7.45% LIC Housing Finance Ltd 2012 AAA 2.16 11.00% PFC 2018 AAA 2.05 10.00% HDFC Ltd. 2010 AAA 2.03 10.95% Rural Elect Corp. 2011 AAA 1.91 7.65% RECL 2016 AAA 1.87 9.15% LIC Housing Finance 2010 AAA 1.88 10.75% Rural Elect Corp. 2013 AAA 1.58 9.80% ICICI Bank 2013 AAA 1.53 9.20% Larsen & Toubro 2012 AAA 1.53 9.20% Rural Elect Corp. 2020 AAA 1.45 7.20% Rural Elect Corp. 2012 AAA 1.43 9.20% Larsen & Toubro 2012 AAA 1.43 9.20% Power Grid Corp. 2012 AAA 1.43 9.20% Power Grid Corp 2013 AAA 1.31 9.68% IRFC 2010 AAA 1.71 10.10% Power Grid Corp 2013 AAA 0.38 7.20% HDFC 2013 AAA 0.22 9.50% HDFC 2013 AAA 0.15 CD/CP's 9.82 9.82 <t< td=""><td></td><td></td><td></td></t<>			
6.90% PFC 2012 AAA 2.16 7.45% LIC Housing Finance Ltd 2012 AAA 2.16 11.00% PFC 2018 AAA 2.05 10.00% HDFC Ltd. 2010 AAA 2.03 10.95% Rural Elect Corp. 2011 AAA 1.91 7.65% RECL 2016 AAA 1.87 9.15% LIC Housing Finance 2010 AAA 1.84 10.75% Rural Elect Corp. 2013 AAA 1.58 9.80% ICICI Bank 2013 AAA 1.53 9.20% Larsen & Toubro 2012 AAA 1.50 8.80% Power Grid Corp. 2020 AAA 1.45 7.20% Rural Elect Corp. 2012 AAA 1.43 9.20% Power Grid Corp. 2012 AAA 1.58 9.80% IFC 2010 AAA 1.71 10.10% Power Grid Corp 2013 AAA 0.58 9.80% PFC 2012 AAA 0.38 7.20% HDFC Ltd. 2010 AAA 0.22 9.50% HDFC 2013 AAA 0.15			
7.45% LIC Housing Finance Ltd 2012 AAA 2.16 11.00% PFC 2018 AAA 2.05 10.00% HDFC Ltd. 2010 AAA 2.03 10.95% Rural Elect Corp. 2011 AAA 1.91 7.65% RECL 2016 AAA 1.87 9.15% LIC Housing Finance 2010 AAA 1.84 10.75% Rural Elect Corp. 2013 AAA 1.58 9.80% ICICI Bank 2013 AAA 1.53 9.20% Larsen & Toubro 2012 AAA 1.50 8.80% Power Grid Corp. 2020 AAA 1.45 7.20% Rural Elect Corp. 2012 AAA 1.43 9.20% Power Grid Corp. 2012 AAA 1.43 9.20% Power Grid Corp 2013 AAA 1.43 9.20% Power Grid Corp 2013 AAA 0.58 9.80% PFC 2012 AAA 0.58 9.80% PFC 2012 AAA 0.58 9.80% HDFC Ltd. 2010 AAA 0.58 9.80% HDFC 2013 AAA 0.58 <td< td=""><td></td><td></td><td></td></td<>			
11.00% PFC 2018 AAA 2.05 10.00% HDFC Ltd. 2010 AAA 2.03 10.95% Rural Elect Corp. 2011 AAA 1.91 7.65% RECL 2016 AAA 1.87 9.15% LIC Housing Finance 2010 AAA 1.84 10.75% Rural Elect Corp. 2013 AAA 1.84 10.75% Rural Elect Corp. 2013 AAA 1.58 9.80% ICICI Bank 2013 AAA 1.55 9.20% Larsen & Toubro 2012 AAA 1.45 7.20% Rural Elect Corp. 2020 AAA 1.45 7.20% Rural Elect Corp. 2012 AAA 1.45 7.20% Rural Elect Corp. 2013 AAA 1.45 9.60% PFC 2012 AAA 0.58 9.80% PFC 2012 AAA 0.38 7.20% HDFC Ltd. 2010 AAA 0.22 9.50% HDFC 2013 AAA 0.22 9.50% HDFC 2013 AAA 0.15 CD/CP's 9.82 9.82			
10.00% HDFC Ltd. 2010 AAA 2.03 10.95% Rural Elect Corp. 2011 AAA 1.91 7.65% RECL 2016 AAA 1.87 9.15% LIC Housing Finance 2010 AAA 1.84 10.75% Rural Elect Corp. 2013 AAA 1.84 9.15% LIC Housing Finance 2010 AAA 1.58 9.80% ICICI Bank 2013 AAA 1.53 9.20% Larsen & Toubro 2012 AAA 1.50 8.80% Power Grid Corp. 2020 AAA 1.45 7.20% Rural Elect Corp. 2012 AAA 1.45 9.20% Power Grid 2015 AAA 1.31 9.68% IRFC 2010 AAA 1.17 10.10% Power Grid Corp 2013 AAA 0.58 9.80% PFC 2012 AAA 0.38 7.20% HDFC Ltd. 2010 AAA 0.22 9.50% HDFC 2013 AAA 0.15 CD/CP's 9.82 9.82 HDFC Bank 2010 - CD P1 + 5.83 ICICI Bank 2010 - CD P1 + 1.03 Bank of Baroda 2010 - CD P1 + 1.03 Bank of Baroda 2010 - CD P1 + 0.49			
10.95% Rural Elect Corp. 2011 AAA 1.91 7.65% RECL 2016 AAA 1.87 9.15% LIC Housing Finance 2010 AAA 1.87 9.15% LIC Housing Finance 2010 AAA 1.84 10.75% Rural Elect Corp. 2013 AAA 1.58 9.80% ICICI Bank 2013 AAA 1.53 9.20% Larsen & Toubro 2012 AAA 1.50 8.80% Power Grid Corp. 2020 AAA 1.45 7.20% Rural Elect Corp. 2012 AAA 1.43 9.20% Power Grid 2015 AAA 1.43 9.68% IRFC 2010 AAA 1.17 10.10% Power Grid Corp 2013 AAA 0.58 9.80% PFC 2012 AAA 0.38 7.20% HDFC Ltd. 2010 AAA 0.22 9.50% HDFC 2013 AAA 0.15 CD/CP's 9.82 9.82 HDFC Bank 2010 - CD P1 + 5.83 ICICI Bank 2010 - CD P1 + 1.03 Bank of Patiala 2010 - CD P1 + 1.03 Indian Oil Corp. 2010 - CP P1 + 0.49 CASH BANK & OTHERS 9.53 Cash Bank & O			
7.65% RECL 2016 AAA 1.87 9.15% LIC Housing Finance 2010 AAA 1.84 10.75% Rural Elect Corp. 2013 AAA 1.58 9.80% ICICI Bank 2013 AAA 1.53 9.20% Larsen & Toubro 2012 AAA 1.50 8.80% Power Grid Corp. 2020 AAA 1.45 7.20% Rural Elect Corp. 2012 AAA 1.43 9.20% Power Grid 2015 AAA 1.43 9.68% IRFC 2010 AAA 1.17 10.10% Power Grid Corp 2013 AAA 0.58 9.80% PFC 2012 AAA 0.38 7.20% HDFC Ltd. 2010 AAA 0.22 9.50% HDFC 2013 AAA 0.15 CD/CP's 9.82 9.82 HDFC Bank 2010 - CD P1 + 5.83 ICICI Bank 2010 - CD P1 + 1.03 Bank of Patiala 2010 - CD P1 + 1.03 Bank of Baroda 2010 - CD P1 + 1.03 Indian Oil Corp. 2010 - CP P1 + 0.49 CASH BANK & OTHERS 9.53 Cash Bank & Others 9.53	10.95% Rural Elect Corp. 2011		
9.15% LIC Housing Finance 2010 AAA 1.84 10.75% Rural Elect Corp. 2013 AAA 1.58 9.80% ICICI Bank 2013 AAA 1.53 9.20% Larsen & Toubro 2012 AAA 1.50 8.80% Power Grid Corp. 2020 AAA 1.45 7.20% Rural Elect Corp. 2012 AAA 1.43 9.20% Power Grid 2015 AAA 1.43 9.20% Power Grid 2015 AAA 1.31 9.68% IRFC 2010 AAA 1.77 10.10% Power Grid Corp 2013 AAA 0.58 9.80% PFC 2012 AAA 0.38 7.20% HDFC Ltd. 2010 AAA 0.22 9.50% HDFC 2013 AAA 0.15 CD/CP's 9.82 9.82 HDFC Bank 2010 - CD P1 + 5.83 ICICI Bank 2010 - CD P1 + 1.44 State Bank of Patiala 2010 - CD P1 + 1.03 Bank of Baroda 2010 - CD P1 + 1.03 Indian Oil Corp. 2010 - CP P1 + 0.49 CASH BANK & OTHERS 9.53 9.53			
10.75% Rural Elect Corp. 2013 AAA 1.58 9.80% ICICI Bank 2013 AAA 1.53 9.20% Larsen & Toubro 2012 AAA 1.50 8.80% Power Grid Corp. 2020 AAA 1.45 7.20% Rural Elect Corp. 2012 AAA 1.43 9.20% Power Grid 2015 AAA 1.43 9.20% Power Grid 2015 AAA 1.31 9.68% IRFC 2010 AAA 1.17 10.10% Power Grid Corp 2013 AAA 0.38 7.20% HDFC 2012 AAA 0.38 7.20% HDFC Ltd. 2010 AAA 0.22 9.50% HDFC 2013 AAA 0.15 CD/CP's 9.82 HDFC Bank 2010 - CD P1 + 5.83 ICICI Bank 2010 - CD P1 + 1.03 Bank of Patiala 2010 - CD P1 + 1.03 Indian Oil Corp. 2010 - CP P1 + 0.49 CASH BANK & OTHERS 9.53 9.53			
9.80% ICICI Bank 2013 AAA 1.53 9.20% Larsen & Toubro 2012 AAA 1.50 8.80% Power Grid Corp. 2020 AAA 1.45 7.20% Rural Elect Corp. 2012 AAA 1.43 9.20% Power Grid 2015 AAA 1.43 9.20% Power Grid 2015 AAA 1.31 9.68% IRFC 2010 AAA 1.17 10.10% Power Grid Corp 2013 AAA 0.58 9.80% PFC 2012 AAA 0.38 7.20% HDFC Ltd. 2010 AAA 0.22 9.50% HDFC 2013 AAA 0.15 CD/CP's 9.82 HDFC Bank 2010 - CD P1 + 5.83 ICICI Bank 2010 - CD P1 + 1.03 Bank of Patiala 2010 - CD P1 + 1.03 Indian Oil Corp. 2010 - CP P1 + 0.49 CASH BANK & OTHERS 9.53 9.53			
9.20% Larsen & Toubro 2012 AAA 1.50 8.80% Power Grid Corp. 2020 AAA 1.45 7.20% Rural Elect Corp. 2012 AAA 1.43 9.20% Power Grid 2015 AAA 1.31 9.68% IRFC 2010 AAA 1.17 10.10% Power Grid Corp 2013 AAA 0.58 9.80% PFC 2012 AAA 0.38 7.20% HDFC Ltd. 2010 AAA 0.22 9.50% HDFC 2013 AAA 0.15 CD/CP's 9.82 9.82 HDFC Bank 2010 - CD P1 + 5.83 ICICI Bank 2010 - CD P1 + 1.03 Bank of Patiala 2010 - CD P1 + 1.03 Indian Oil Corp. 2010 - CP P1 + 0.49 CASH BANK & OTHERS 9.53 9.53			
8.80% Power Grid Corp. 2020 AAA 1.45 7.20% Rural Elect Corp. 2012 AAA 1.43 9.20% Power Grid 2015 AAA 1.31 9.68% IRFC 2010 AAA 1.17 10.10% Power Grid Corp 2013 AAA 0.58 9.80% PFC 2012 AAA 0.38 7.20% HDFC Ltd. 2010 AAA 0.22 9.50% HDFC 2013 AAA 0.15 CD/CP's 9.82 HDFC Bank 2010 - CD P1 + 5.83 ICICI Bank 2010 - CD P1 + 1.03 Bank of Patiala 2010 - CD P1 + 1.03 Indian Oil Corp. 2010 - CP P1 + 0.49 CASH BANK & OTHERS 9.53 Cash Bank & Others 9.53			
7.20% Rural Elect Corp. 2012 AAA 1.43 9.20% Power Grid 2015 AAA 1.31 9.68% IRFC 2010 AAA 1.17 10.10% Power Grid Corp 2013 AAA 0.58 9.80% PFC 2012 AAA 0.38 7.20% HDFC Ltd. 2010 AAA 0.22 9.50% HDFC 2013 AAA 0.15 CD/CP's 9.82 HDFC Bank 2010 - CD HDFC Bank 2010 - CD P1 + 5.83 ICICI Bank 2010 - CD P1 + 1.44 State Bank of Patiala 2010 - CD P1 + 1.03 Bank of Baroda 2010 - CP P1 + 1.03 Indian Oil Corp. 2010 - CP P1 + 0.49 CASH BANK & OTHERS 9.53 Cash Bank & Others 9.53			
9.20% Power Grid 2015 AAA 1.31 9.68% IRFC 2010 AAA 1.17 10.10% Power Grid Corp 2013 AAA 0.58 9.80% PFC 2012 AAA 0.38 7.20% HDFC Ltd. 2010 AAA 0.22 9.50% HDFC 2013 AAA 0.15 CD/CP's 9.82 HDFC Bank 2010 - CD P1 + 5.83 ICICI Bank 2010 - CD P1 + 1.03 Bank of Patiala 2010 - CD P1 + 1.03 Indian Oil Corp. 2010 - CP P1 + 0.49 CASH BANK & OTHERS 9.53 Cash Bank & Others 9.53			
9.68% IRFC 2010 AAA 1.17 10.10% Power Grid Corp 2013 AAA 0.58 9.80% PFC 2012 AAA 0.38 7.20% HDFC Ltd. 2010 AAA 0.22 9.50% HDFC 2013 AAA 0.15 CD/CP's 9.82 HDFC Bank 2010 - CD P1 + 5.83 ICICI Bank 2010 - CD P1 + 1.03 Bank of Patiala 2010 - CD P1 + 1.03 Bank of Baroda 2010 - CD P1 + 0.49 CASH BANK & OTHERS 9.53 9.53			
10.10% Power Grid Corp 2013 AAA 0.58 9.80% PFC 2012 AAA 0.38 7.20% HDFC Ltd. 2010 AAA 0.22 9.50% HDFC 2013 AAA 0.15 CD/CP's 9.82 HDFC Bank 2010 - CD P1 + 5.83 ICICI Bank 2010 - CD P1 + 1.03 Bank of Patiala 2010 - CD P1 + 1.03 Indian Oil Corp. 2010 - CP P1 + 0.49 CASH BANK & OTHERS 9.53 Cash Bank & Others 9.53			
9.80% PFC 2012 AAA 0.38 7.20% HDFC Ltd. 2010 AAA 0.22 9.50% HDFC 2013 AAA 0.15 CD/CP's 9.82 HDFC Bank 2010 - CD P1 + 5.83 ICICI Bank 2010 - CD P1 + 1.44 State Bank of Patiala 2010 - CD P1 + 1.03 Bank of Baroda 2010 - CD P1 + 1.03 Indian Oil Corp. 2010 - CP P1 + 0.49 CASH BANK & OTHERS 9.53 9.53			
7.20% HDFC Ltd. 2010 AAA 0.22 9.50% HDFC 2013 AAA 0.15 CD/CP's 9.82 HDFC Bank 2010 - CD P1 + 5.83 ICICI Bank 2010 - CD P1 + 1.44 State Bank of Patiala 2010 - CD P1 + 1.03 Bank of Baroda 2010 - CD P1 + 1.03 Indian Oil Corp. 2010 - CP P1 + 0.49 CASH BANK & OTHERS 9.53 Cash Bank & Others 9.53			
9.50% HDFC 2013 AAA 0.15 CD/CP's 9.82 HDFC Bank 2010 - CD P1 + 5.83 ICICI Bank 2010 - CD P1 + 1.44 State Bank of Patiala 2010 - CD P1 + 1.03 Bank of Baroda 2010 - CD P1 + 1.03 Indian Oil Corp. 2010 - CP P1 + 0.49 CASH BANK & OTHERS 9.53 Cash Bank & Others 9.53			
CD/CP's 9.82 HDFC Bank 2010 - CD P1 + 5.83 ICICI Bank 2010 - CD P1 + 1.44 State Bank of Patiala 2010 - CD P1 + 1.03 Bank of Baroda 2010 - CD P1 + 1.03 Indian Oil Corp. 2010 - CP P1 + 0.49 CASH BANK & OTHERS 9.53 Cash Bank & Others 9.53			
HDFC Bank 2010 - CD P1 + 5.83 ICICI Bank 2010 - CD P1 + 1.44 State Bank of Patiala 2010 - CD P1 + 1.03 Bank of Baroda 2010 - CD P1 + 1.03 Indian Oil Corp. 2010 - CP P1 + 0.49 CASH BANK & OTHERS 9.53 Cash Bank & Others 9.53		,,,,,,,,,,,,,,,,,,,,,,,,,,,,,,,,,,,,,,,	
ICICI Bank 2010 - CD P1 + 1.44 State Bank of Patiala 2010 - CD P1 + 1.03 Bank of Baroda 2010 - CD P1 + 1.03 Indian Oil Corp. 2010 - CP P1 + 0.49 CASH BANK & OTHERS 9.53 Cash Bank & Others 9.53	HDFC Bank 2010 - CD	P1+	
State Bank of Patiala 2010 - CD P1+ 1.03 Bank of Baroda 2010 - CD P1+ 1.03 Indian Oil Corp. 2010 - CP P1+ 0.49 CASH BANK & OTHERS 9.53 Cash Bank & Others 9.53			
Bank of Baroda 2010 - CD P1 + 1.03 Indian Oil Corp. 2010 - CP P1 + 0.49 CASH BANK & OTHERS 9.53 Cash Bank & Others 9.53			
Indian Oil Corp. 2010 - CP P1 + 0.49 CASH BANK & OTHERS 9.53 Cash Bank & Others 9.53			
CASH BANK & OTHERS9.53Cash Bank & Others9.53			
Cash Bank & Others 9.53			

ASSET ALLOCATION	% to NAV
Corporate Bonds	70.58
Government Securities	10.08
CD/CP's	9.82
Cash Bank & Others	9.53
Net Assets	100.00



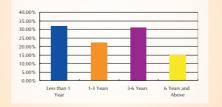
9.53%

AAA Sovereign CD/CP's Cash Bank & Others AA+

RATING	% to NAV
AAA	67.61
AA+	2.96
Sovereign	10.08
CD/CP's	9.82
Cash Bank & Others	9.53
Total	100.00

67.61%

MATURITY PROFILE



Life Equity Fund

Investment Report January, 2010

Investment Objective: To deliver medium to long-term capital appreciation through a portfolio essentially comprising of large cap stocks that can perform well through market and economic cycles.

NAV Calculation: Daily

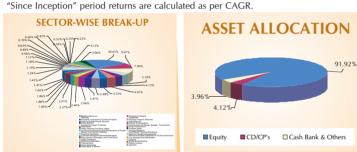
Tax Benefits: Premiums paid under this plan are eligible for tax benefits under Section 80C of the Income Tax Act, 1961. Also, any sum received under this plan is exempt from tax under Section 10(10D) of the Income Tax Act, 1961 and are subject to amendments made therein from time to time.

Fund Manager: Mr. Saravana Kumar

PERFORMANCE - LIFE EQUITY FUND (NAV [in Rs.] & BSE SENSEX as on 29-Jan-10 is 28.6610 and 16357.96 respectively)

PERIOD	DATE	NAV	BSE Sensex	NAV Change	INDEX Change
Last 1 Month	31-Dec-09	30.1080	17464.81	-4.81%	-6.34%
Last 3 Months	30-Oct-09	27.8780	15896.28	2.81%	2.90%
Last 6 Months	31-Jul-09	26.8350	15670.31	6.80%	4.39%
Last 1 Year	30-Jan-09	16.7370	9424.24	71.24%	73.57%
Since Inception	02-Mar-04	10.0000	5823.17	19.48%	19.08%

Note: The investment income and prices may go down as well as up.



SECTOR STRATEGY

Sector	% to NAV
Banking Services	20.63
Computer software	9.47
Refinery	7.90
Cigarettes	5.10
Industrial Contracts & Turnkey Projects	4.12
Housing Finance Services	4.01
Cellular Mobile Phone Service	3.53
Petroleum Oil	3.48
Prime Movers	3.47
Motors & Generators	2.96
Copper & Copper Products	2.46
Construction Of Roads, Bridges, Tunnels Etc.	2.27
Diversified	2.01
Drug Formulations	1.95
Utility Vehicles Including Jeeps	1.88
Finished Steel	1.86
Construction/Erection and Maintenance of Power	1.66
Storage Batteries	1.47
Heavy Commercial Vehicles	1.43
Coal Based Thermal Electricity	1.24
Paints & Varnishes	1.19
Material Handling Equipments	1.18
Cosmetics/Soaps/Toiletries/Detergents	1.12
Service Activities Incidental To Oil And Gas Extra	0.96
Ethyl Alcohol (Strength Less Than 80)	0.89
Lng Storage And Distribution	0.84
Other Fertilisers	0.70
Cement	0.60
Switching Apparatus	0.42
Media-Broadcasting	0.34
Transformers	0.32
Mobile Cranes	0.25
Hydro Electricity	0.22
CD/CP's	4.12
Cash Bank & Others	3.96
Total	100.00

ASSET ALLOCATION	% to NAV
Equity	91.92
CD/CP's	4.12
Cash Bank & Others	3.96
Net Assets	100.00

19.40%	15.00 /0	
PORTFOLIO		
Instrument	Industry	% of NA\
Equity	maastry	91.92
Reliance Industries Ltd	Refinery	7.90
Infosys Technologies Ltd	Computer Software	6.10
ICICI Bank Ltd	Banking Services	5.43
ITC Ltd	Cigarettes	5.10
HDFC Bank	Banking Services	4.70
State Bank Of India	Banking Services	4.08
Larsen And Toubro Ltd	Industrial Contracts & Turnkey Projects	3.83
HDFC Ltd	Housing Finance Services	3.57
Bharti Airtel Ltd	Cellular Mobile Phone Service	3.53
Oil & Natural Gas Corp Ltd	Petroleum Oil	3.48
Bharat Heavy Electricals Ltd	Prime Movers	3.47
Axis Bank Ltd	Banking Services	3.16
Crompton Greaves Ltd	Motors & Generators	2.96
Sterlite Industries (India) Ltd	Copper & Copper Products	2.46
Bank Of Baroda	Banking Services	2.32
Mahindra And Mahindra Ltd	Utility Vehicles Including Jeeps	1.88
Tata Steel Ltd	Finished Steel	1.86
Sintex Industries Ltd	Diversified	1.79
Mphasis Ltd	Computer software	1.71
Wipro Ltd	Computer Software	1.65
Exide Industries Ltd	Storage Batteries	1.47
Tata Motors Ltd	Heavy Commercial Vehicles	1.43
Jaiprakash Associates Ltd	Construction Of Roads, Bridges, Tunnels Etc.	1.32
Cesc Ltd	Coal Based Thermal Electricity	1.24
Asian Paints (India) Ltd	Paints & Varnishes	1.19
Hindustan Unilever Ltd	Cosmetics/Soaps/Toiletries/Detergents	1.12 0.99
Sun Pharmaceutical Industries Ltd Oil India Ltd	Drug Formulations Service Activities Incidental To Oil And Gas Extra	0.99
Ivrcl Infrastructures & Projects Ltd	Construction Of Roads, Bridges, Tunnels Etc.	0.96
Punjab National Bank	Banking Services	0.94
Simplex Infrastructures Ltd	Construction/Erection and Maintenance of Power	0.94
United Spirits Ltd	Ethyl Alcohol (Strength Less Than 80%)	0.89
Gujarat State Petronet Ltd	Lng Storage And Distribution	0.89
Mcnally Bharat Engineering Co Ltd		0.80
DLF Ltd	Construction/Erection and Maintenance of Power	0.77
Glenmark Pharmaceuticals Ltd	Drug Formulations	0.75
Tata Chemicals Ltd	Other Fertilisers	0.70
Ultratech Cement Ltd	Cement	0.60
Lic Housing Finance Ltd	Housing Finance Services	0.44
Areva T&D India Ltd	Switching Apparatus	0.42
Elecon Engineering Co Ltd	Material Handling Equipments	0.38
Zee News Ltd	Media-Broadcasting	0.34
Emco Ltd	Transformers	0.32
Alstom Projects India Ltd	Industrial Contracts & Turnkey Projects	0.29
Action Construction Equipments Ltd	Mobile Cranes	0.25
NHPC Ltd	Hydro Electricity	0.22
Voltas Limited	Diversified	0.22
Piramal Healthcare Limited	Drug Formulations	0.21
TRF Ltd	Material Handling Equipments	0.00
CD/CP's		4.12
ICICI Bank 2010 - CD	P1 +	1.30
Indian Oil Corp. 2010 - CP	P1 +	0.73
Axis Bank 2010 - CD	P1 +	0.56
State Bank of Patiala 2010 - CD	P1 +	0.46
Bank of Baroda 2010 - CD	P1 +	0.46
Canara Bank 2010 - CD	P1 +	0.36
Corporation Bank 2010 - CD	P1+	0.26
Cash Bank & Others		3.96
Cash Bank & Others		3.96
Net Assets		100.00

Life Aggressive Growth Fund

SECTOR-WISE BREAK-UP

Investment Report January, 2010

Investment Objective: To maximise the return while investing in a mix of Equity & Fixed-Income Investments. The fund will maintain a medium to high risk profile. The Equity investments will be in a range of 50% - 80% of the fund.

NAV Calculation: Daily

Tax Benefits: Premiums paid under this plan are eligible for tax benefits under Section 80C of the Income Tax Act, 1961. Also, any sum received under this plan is exempt from tax under Section 10(10D) of the Income Tax Act, 1961 and are subject to amendments made therein from time to time.

Fund Manager: Mr. Saravana Kumar

PERFORMANCE - LIFE AGGRESSIVE GROWTH FUND (NAV [in Rs.] as on 29-Jan-10 is 14.3130)

DATE	NAV	NAV Change	INDEX Change
31-Dec-09	14.8250	-3.45%	-3.92%
30-Oct-09	13.9270	2.77%	2.50%
31-Jul-09	13.5320	5.77%	3.58%
30-Jan-09	9.7710	46.48%	49.46%
01-Jul-06	10.0000	10.52%	10.58%
	31-Dec-09 30-Oct-09 31-Jul-09 30-Jan-09	31-Dec-09 14.8250 30-Oct-09 13.9270 31-Jul-09 13.5320 30-Jan-09 9.7710	31-Dec-09 14.8250 -3.45% 30-Oct-09 13.9270 2.77% 31-Jul-09 13.5320 5.77% 30-Jan-09 9.7710 46.48%

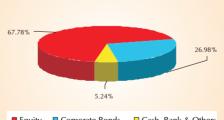
Note: The investment income and prices may go down as well as up. "Since Inception" period returns are calculated as per CAGR

PORTFOLIO		
	Industry	% of NAV
Equity	í de la companya de	67.78
Reliance Industries Ltd Infosys Technologies Ltd	Refinery Computer Software	5.42 3.94
ITC Ltd	Cigarettes	3.42
ICICI Bank Ltd	Banking Services	3.31
Larsen And Toubro Ltd HDFC Bank	Industrial Contracts & Turnkey Projects	2.84
Bharat Heavy Electricals Ltd	Banking Services Prime Movers	2.79
HDFC Ltd	Housing Finance Services	2.37
Bharti Airtel Ltd State Bank Of India	Cellular Mobile Phone Service Banking Services	2.20 2.13
Oil & Natural Gas Corp Ltd	Petroleum Oil	1.97
Sterlite Industries (India) Ltd	Copper & Copper Products	1.65
Tata Steel Ltd	Finished Steel Motors & Generators	1.59 1.56
Crompton Greaves Ltd Axis Bank Ltd	Banking Services	1.55
Bank Of Baroda	Banking Services	1.39
Mphasis Ltd	Computer software Computer Software Diversified	1.35
Wipro Ltd Sintex Industries Ltd	Computer Software Diversified	1.29 1.28
Aditya Birla Nuvo Ltd	Weaving, Manufacturing Of Man-Made Fiber	1.18
Tata Motors Ltd	Heavy Commercial Vehicles	1.11
Exide Industries Ltd IVRCL Infrastructures & Projects Ltd	Storage Batteries Construction Of Roads, Bridges, Tunnels Etc.	1.07
Mahindra And Mahindra Ltd	Utility Vehicles Including Jeeps	1.04
United Spirits Ltd	Ethyl Alcohol (Strength Less Than 80%)	0.98
LIC Housing Finance Ltd Jaiprakash Associates Ltd	Housing Finance Services	0.95 0.90
Oil India Ltd	Construction Of Roads, Bridges, Tunnels Etc. Service Activities Incidental To Oil And Gas Extra	0.89
Cesc Ltd	Coal Based Thermal Electricity	0.89
Hindustan Unilever Ltd	Cosmetics/Soaps/Toiletries/Detergents	0.88
Asian Paints (India) Ltd Tata Power Co Ltd	Paints & Varnishes Thermal Electricity	0.86
Gammon India Ltd	Construction - Civil / Turnkey - Large	0.73
Gujarat State Petronet Ltd	Lng Storage And Distribution	0.73 0.72
Cipla Ltd Punjab National Bank	Drug Formulations Banking Services	0.72
ING Vysya Bank Ltd	Banking services	0.71
Bajaj Auto Ltd - New Shs	Motorcycles	0.70
Voltas Limited NTPC Ltd	Diversified	0.63
Sun Pharmaceutical Industries Ltd	Thermal Electricity Drug Formulations	0.60
Rural Electrification Corporation Ltd	All India Development Institutions (Dfis)	0.54
Dishman Pharmaceuticals & Chemicals Ltd	Drug Formulations	0.51
Tata Chemicals Ltd Infrastructure Dev Fin Co Ltd	Other Fertilisers Finance Related Allied Activities	0.47
Simplex Infrastructures Ltd	Construction/Erection and Maintenance of Power	0.43
Mcnally Bharat Engineering Co Ltd	Material Handling Equipments	0.41
Areva T&D India Ltd Piramal Healthcare Limited	Switching Apparatus Drug Formulations	0.27
Siemens India Ltd	Switching Apparatus	0.25
Thermax Limited	Steam Boilers	0.24
Glenmark Pharmaceuticals Ltd ABB Ltd	Drug Formulations Switchgears	0.19 0.19
Elecon Engineering Co Ltd	Material Handling Equipments	0.19
Emco Ltd	Transformers	0.15
Marico Ltd	Edible Oils Mobile Cranes	0.04 0.03
Action Construction Equipments Ltd DB Corp Ltd	Entertainment	0.03
Alstom Projects India Ltd	Industrial Contracts & Turnkey Projects	0.01
Corporate Bonds 2.00% Tata Motors Ltd 2014	ААА	26.98 4.59
9.35% ILFS 2010	AAA	2.85
11.25% PFC 2018	AAA	2.30
8.40% Exim Bank 2010	AAA	2.22
10.25% HDFC Ltd. 2012 7.65% RECL 2016	ААА ААА	2.13 1.91
7.65% RECL 2016 9.50% HDFC Ltd. 2013	AAA	1.68
8.60% PFC 2014	AAA	1.61
8.60% PFC 2014 8.40% HDFC 2014 10.9% Rural Elect Corp. 2013	AAA AAA	1.60 1.40
9 45% PEC 2013	AAA	1.26
9.80% PFC 2012	AAA	0.84
0.90% PFC Ltd. 2012	ААА ААА	0.80 0.67
9.80% PFC 2012 6.90% PFC Ltd. 2012 10.60% IRFC 2018 6.84% HDFC 2011	AAA	0.60
Citifin Cons Fin I Ltd Nsembr + 300Bps	AA+	0.40
9.68% IRFC 2008 Cash Bank & Others	ААА	0.12 5.24
Net Assets		100.00



Sector	% to NAV
Banking Services	12.60
Computer Software	6.59
Refinery	5.42
Cigarettes	3.42
HousingFinanceServices	3.33
IndustrialContracts&TurnkeyProjects	2.85
Prime Movers	2.40
Drug Formulations	2.28
Cellular Mobile Phone Service	2.20
Petroleum Oil	1.97
ConstructionOfRoads,Bridges,TunnelsEtc.	1.94
Diversified	1.91
Copper & Copper Products	1.65
Finished Steel	1.59
Motors & Generators	1.56
Thermal Electricity	1.38
Weaving, Manufacturing Of Man-MadeFiber	1.18
Heavy Commercial Vehicles	1.11
Storage Batteries	1.07
Utility Vehicles Including Jeeps	1.01
Ethyl Alcohol (Strength Less Than 80)	0.98
ServiceActivitiesIncidentalToOil&GasExtra	0.89

Corporate Bonds Cath Bar	k & Others
Sector	% to NAV
Coal Based Thermal Electricity	0.89
Cosmetics/Soaps/Toiletries/Detergents	0.88
Paints & Varnishes	0.86
Construction - Civil / Turnkey - Large	0.73
Lng Storage And Distribution	0.73
Motorcycles	0.70
MaterialHandlingEquipments	0.60
AllIndiaDevelopmentInstitutions(Dfis)	0.54
Switching Apparatus	0.53
Other Fertilisers	0.47
FinanceRelatedAlliedActivities	0.45
Construction/Erectionand/MaintenanceofPower	0.43
Steam Boilers	0.24
Switchgears	0.19
Transformers	0.15
Edible Oils	0.04
Mobile Cranes	0.03
Entertainment	0.02
Corporate Bonds	26.98
Cash Bank & Others	5.24
Total	100.00



ASSET ALLOCATION

Equity Corporate Bonds Cash, Bank & Others

ASSET ALLOCATION	% to NAV
Equity	67.78
Corporate Bonds	26.98
Cash Bank & Others	5.24
NET ASSETS	100.00

Life Stable Growth Fund

Investment Report January, 2010

Investment Objective: To provide reasonable returns by investing in a mix of Equity and Fixed-Income instruments. The fund will maintain low to medium risk profile with the equity investments ranging from 30% - 50% of the fund.

NAV Calculation: Daily

Tax Benefits: Premiums paid under this plan are eligible for tax benefits under Section 80C of the Income Tax Act, 1961. Also, any sum received under this plan is exempt from tax under Section 10(10D) of the Income Tax Act, 1961 and are subject to amendments made therein from time to time.

Fund Manager: Mr. Saravana Kumar

PERFORMANCE - LIFE STABLE GROWTH FUND (NAV [in Rs.] as on 29-Jan-10 is 14.1150)

PERIOD	DATE	NAV	NAV Change	INDEX Change
Last 1 Month	31-Dec-09	14.3080	-1.35%	-2.20%
Last 3 Months	30-Oct-09	13.8330	2.04%	2.21%
Last 6 Months	31-Jul-09	13.5620	4.08%	3.01%
Last 1 Year	30-Jan-09	10.8430	30.18%	32.24%
Since Inception	01-Jul-06	10.0000	10.10%	8.97%

Note: The investment income and prices may go down as well as up. "Since Inception" period returns are calculated as per CAGR. PORTFOLIO

0.19% 0.156 ¹⁰ / ₁₀ % 0.04% 49.11% 0.20% 0.20% 0.04% 49.11% 0.20% 0.20% 0.04% 49.11% 0.20\% 0.20%
Experimentary of the second seco

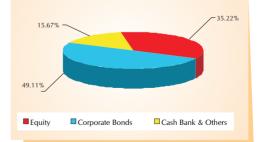
SECTOR-WISE BREAK-UP

SECTOR STRATEGY

Sector	% to NAV	Sector	% to NAV
Banking Services	7.98	Coal Based Thermal Electricity	0.47
Computer Software	2.97	Cosmetics/Soaps/Toiletries/Detergents	0.42
Refinery	2.84	CivilEngineering	0.39
Cigarettes	2.00	Construction/ErectionandMaintenanceofPower	0.36
Housing Finance Services	1.66	Edible Oils	0.34
CellularMobilePhoneService	1.50	Other Fertilisers	0.31
IndustrialContracts&TurnkeyProjects	1.46	Finance Related Allied Activities	0.26
DrugFormulations	1.34	Lng Storage And Distribution	0.20
ConstructionOfRoads, Bridges, TunnelsEtc.	1.22	Switching Apparatus	0.19
Petroleum Oil	1.18	Thermal Electricity	0.19
Motors & Generators	1.06	Material Handling Equipments	0.15
Storage Batteries	0.97	Steam Boilers	0.15
Diversified	0.88	Mobile Cranes	0.09
Prime Movers	0.84	Entertainment	0.05
Paints & Varnishes	0.80	Service Activities Incidental To Oil & Gas Extra	0.04
Copper & Copper Products	0.65	Transformers	0.04
FinishedSteel	0.59	Corporate Bonds	49.11
Weaving, Manufacturing Of Man-Made Fiber	0.59	Cash Bank & Others	15.67
Ethyl Alcohol (Strength Less Than 80)	0.54	Total	100.00
Media-Broadcasting	0.49		

Instrument	industry	™⁄0 OF INA
Equity		35.22
Reliance Industries Ltd	Refinery	2.84
ITC Ltd Infosys Technologies Ltd	Cigarettes Computer Software	2.00 1.89
HDFC Bank	Banking Services	1.81
ICICI Bank Ltd	Banking Services	1.73
Larsen And Toubro Ltd	Industrial Contracts & Turnkey Projects	1.36
State Bank Of India	Banking Services	1.25
Bharti Airtel Ltd	Cellular Mobile Phone Service	1.20
Oil & Natural Gas Corp Ltd	Petroleum Oil	1.18
Axis Bank Ltd	Banking Services	1.07
Crompton Greaves Ltd HDFC Ltd	Motors & Generators Housing Finance Services	1.06 0.99
Exide Industries Ltd	Storage Batteries	0.99
Bharat Heavy Electricals Ltd	Prime Movers	0.84
Asian Paints (India) Ltd	Paints & Varnishes	0.80
Bank Of Baroda	Banking Services	0.80
Sintex Industries Ltd	Diversified	0.70
Wipro Ltd	Computer Software	0.68
LIC Housing Finance Ltd	Housing Finance Services	0.67
Cipla Ltd Sterlite Industries (India) Ltd	Drug Formulations Copper & Copper Products	0.66 0.65
Ivrcl Infrastructures & Projects Ltd	Construction Of Roads, Bridges, Tunnels Etc.	0.64
Tata Steel Ltd	Finished Steel	0.59
Aditya Birla Nuvo Ltd	Weaving, Manufacturing Of Man-Made Fiber	
Jaiprakash Associates Ltd	Construction Of Roads, Bridges, Tunnels Etc.	0.57
Oriental Bank Of Commerce	Banking Services	0.55
United Spirits Ltd	Ethyl Alcohol (Strength Less Than 80%)	0.54
Cesc Ltd	Coal Based Thermal Electricity	0.47
Zee News Ltd	Media-Broadcasting	0.46
Hindustan Unilever Ltd Punjab National Bank	Cosmetics/Soaps/Toiletries/Detergents Banking Services	0.42
Patni Computer Systems Ltd	Computer Software	0.40
Punj Lloyd Ltd	Civil Engineering	0.39
Sun Pharmaceutical Industries Ltd	Drug Formulations	0.36
Simplex Infrastructures Ltd	Construction/Erection and Maintenance of Power	0.36
Union Bank Of India	Banking Services	0.35
Marico Ltd	Edible Oils	0.34
Tata Chemicals Ltd	Other Fertilisers	0.31
Reliance Communication Ltd Infrastructure Dev Fin Co Ltd	Cellular Mobile Phone Service Finance Related Allied Activities	0.30
Glenmark Pharmaceuticals Ltd	Drug Formulations	0.26
Gujarat State Petronet Ltd	Lng Storage And Distribution	0.20
Areva T&D India Ltd	Switching Apparatus	0.19
NTPC Ltd	Thermal Electricity	0.19
Voltas Limited	Diversified	0.18
Thermax Limited	Steam Boilers	0.15
Mcnally Bharat Engineering Co Ltd	Material Handling Equipments	0.13
Dishman Pharmaceuticals & Chemicals Ltd Alstom Projects India Ltd	Drug Formulations Industrial Contracts & Turnkey Projects	0.11 0.10
Action Construction Equipments Ltd	Mobile Cranes	0.10
DB Corp Ltd	Entertainment	0.05
Oil India Ltd	Service Activities Incidental To Oil And Gas Extra	0.04
Emco Ltd	Transformers	0.04
Television Eighteen India Ltd	Media-Broadcasting	0.03
Elecon Engineering Co Ltd	Material Handling Equipments	0.03
Corporate Bonds		49.11
10.75% Reliance Ind 2018	AAA	7.82
9.45% REC 2013 11.50% Rural Elect Corp. 2013		7.32
8.40% Exim Bank 2010	AAA	5.29
8.60% PFC Ltd 2014	AAA	5.27
10.9% Rural Elect Corp. 2013	AAA	4.21
9.80% PFC 2012	AAA	3.67
9.05% IDFC 2010	AAA	2.83
9.50% HDFC MD 2013	AAA	2.20
2.00% Tata Motors Ltd 2014	AAA	1.82
Citifin Cons Fin I Ltd Nsembr + 300Bps	AA+	1.74
Cash Bank & Others Net Assets		15.67 100.00

ASSET ALLOCATION



ASSET ALLOCATION	% to NAV
Equity	35.22
Corporate Bonds	49.11
Cash Bank & Others	15.67
Net Asset	100.00

Life Short-Term Fixed Income Fund

Investment Report January, 2010

Investment Objective: The primary objective is to generate stable returns by investing in fixed income securities having maturities between 1 & 3 years.

NAV Calculation: Daily

Tax Benefits: Premiums paid under this plan are eligible for tax benefits under Section 80C of the Income Tax Act, 1961. Also, any sum received under this plan is exempt from tax under Section 10(10D) of the Income Tax Act, 1961 and are subject to amendments made therein from time to time.

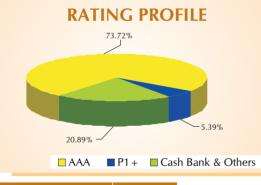
Fund Manager: Mr. Saravana Kumar

PERFORMANCE - LIFE SHORT-TERM FIXED INCOME FUND

(NAV [in Rs.] & CRISIL Short-Term Bond Index as on 29-Jan-10 is 12.6620 and 1620.4374 respectively)

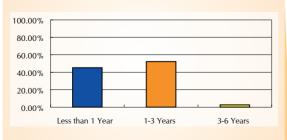
PERIOD	DATE	NAV	CRISIL Short-Term Bond Index	NAV Change	INDEX Change
Last 1 Month	31-Dec-09	12.5930	1612.5226	0.55%	0.49%
Last 3 Months	30-Oct-09	12.4730	1597.9520	1.52%	1.41%
Last 6 Months	31-Jul-09	12.3450	1585.1401	2.57%	2.23%
Last 1 Year	30-Jan-09	11.7460	1525.5280	7.80%	6.22%
Since Inception	01-Jul-06	10.0000	1241.9973	6.81%	7.70%

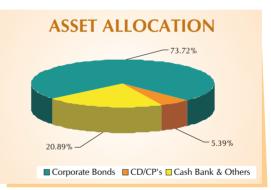
Note: The investment income and prices may go down as well as up. "Since Inception" period returns are calculated as per CAGR.



RATING	% to NAV
AAA	73.72
P1+	5.39
Cash Bank & Others	20.89
Total	100.00

MATURITY PROFILE





ASSET ALLOCATION	% to NAV
Corporate Bonds	73.72
CD/CP's	5.39
Cash Bank & Others	20.89
Net Assets	100.00

PORTFOLIO		
Instrument	Rating	% of NAV
Corporate Bonds		73.72
7.20% HDFC Ltd 2010	AAA	12.79
9.68% IRFC 2012	AAA	12.55
7.90% RECL 2012	AAA	10.43
7.35% HPCL 2012	AAA	7.95
9.45% LIC Housing 2012	AAA	7.49
6.84% HDFC Ltd 2011	AAA	6.37
9.68% IRFC 2010	AAA	4.04
8.40% Exim Bank 2010	AAA	4.03
6.90% PFC Ltd 2012	AAA	3.18
9.50% HDFC 2013	AAA	2.51
7.40% Infrastructure 2012	AAA	2.38
CD/CP's		5.39
Indian Oil Corp. 2010 - CP	P1 +	5.39
CASH BANK & OTHERS		20.89
Cash Bank & Others		20.89
Net Assets		100.00

Life Growth Maximiser Fund

Investment Report January, 2010

Investment Objective: The primary objective of the fund is to maximise the returns with medium to high risk.

NAV Calculation: Daily

Tax Benefits: Premiums paid under this plan are eligible for tax benefits under Section 80C of the Income Tax Act, 1961. Also, any sum received under this plan is exempt from tax under Section 10(10D) of the Income Tax Act, 1961 and are subject to amendments made therein from time to time.


Fund Manager: Mr. Saravana Kumar

PERFORMANCE - LIFE GROWTH MAXIMISER FUND (NAV [in Rs.] as on 29-Jan-10 is 9.0180)

DATE	NAV	NAV Change	INDEX Change
31-Dec-09	9.2540	-2.55%	-3.79%
30-Oct-09	8.7950	2.54%	2.96%
31-Jul-09	8.5520	5.45%	4.17%
30-Jan-09	6.3130	42.85%	47.03%
15-Oct-07	10.0000	-4.41%	-1.79%
	31-Dec-09 30-Oct-09 31-Jul-09 30-Jan-09	31-Dec-09 9.2540 30-Oct-09 8.7950 31-Jul-09 8.5520 30-Jan-09 6.3130	31-Dec-09 9.2540 -2.55% 30-Oct-09 8.7950 2.54% 31-Jul-09 8.5520 5.45% 30-Jan-09 6.3130 42.85%

Note: The investment income and prices may go down as well as up. "Since Inception" period returns are calculated as per CAGR.

PORTFOLIO					
Instrument	Industry	% of NAV			
Equity		52.42			
Reliance Industries Ltd	Refinery	4.33			
ICICI Bank Ltd	Banking Services	2.86			
Infosys Technologies Ltd ITC Ltd	Computer Software	2.85 2.59			
HDFC Bank	Cigarettes Banking Services	2.59			
Larsen And Toubro Ltd	Industrial Contracts & Turnkey Projects	2.05			
State Bank Of India	Banking Services	2.01			
Oil & Natural Gas Corp Ltd	Petroleum Oil	1.89			
Bharti Airtel Ltd	Cellular Mobile Phone Service	1.76			
Crompton Greaves Ltd	Motors & Generators	1.50			
Bharat Heavy Electricals Ltd	Prime Movers	1.38			
HDFC Ltd	Housing Finance Services	1.23			
Exide Industries Ltd	Storage Batteries	1.20			
Bank Of Baroda	Banking Services	1.19			
Axis Bank Ltd	Banking Services	1.18			
Simplex Infrastructures Ltd Sintex Industries Ltd	Construction/Erection and Maintenance of Power Diversified	1.17 1.16			
Asian Paints (India) Ltd	Paints & Varnishes	1.18			
Sterlite Industries (India) Ltd	Copper & Copper Products	1.04			
NTPC Ltd	Thermal Electricity	0.99			
Hindustan Unilever Ltd	Cosmetics/Soaps/Toiletries/Detergents	0.97			
Mahindra And Mahindra Ltd	Utility Vehicles Including Jeeps	0.94			
United Spirits Ltd	Ethyl Alcohol (Strength Less Than 80%)	0.92			
Glaxosmithkline Consumer Healthcare Ltd	Drug Formulations	0.91			
LIC Housing Finance Ltd	Housing Finance Services	0.89			
Ivrcl Infrastructures & Projects Ltd	Construction Of Roads, Bridges, Tunnels Etc.	0.89			
Jaiprakash Associates Ltd	Construction Of Roads, Bridges, Tunnels Etc.	0.83			
Punjab National Bank	Banking Services	0.83			
Oriental Bank Of Commerce Wipro Ltd	Banking Services Computer Software	0.76			
Zee News Ltd	Media-Broadcasting	0.74			
Cesc Ltd	Coal Based Thermal Electricity	0.67			
Tata Steel Ltd	Finished Steel	0.65			
Punj Lloyd Ltd	Civil Engineering	0.65			
Tata Power Co Ltd	Thermal Electricity	0.60			
Sun Pharmaceutical Industries Ltd	Drug Formulations	0.51			
Tata Motors Ltd	Heavy Commercial Vehicles	0.48			
Union Bank Of India	Banking Services	0.44			
Glenmark Pharmaceuticals Ltd	Drug Formulations	0.42			
Reliance Communication Ltd Infrastructure Dev Fin Co Ltd	Cellular Mobile Phone Service Finance Related Allied Activities	0.35			
Marico Ltd	Edible Oils	0.35			
Alstom Projects India Ltd	Industrial Contracts & Turnkey Projects	0.34			
Television Eighteen India Ltd	Media-Broadcasting	0.18			
Areva T&D India Ltd	Switching Apparatus	0.16			
ABB Ltd	Switchgears	0.14			
Voltas Limited	Diversified	0.12			
Tata Chemicals Ltd	Other Fertilisers	0.12			
Mcnally Bharat Engineering Co Ltd	Material Handling Equipments	0.10			
Gujarat Nre Coke Ltd	Mining	0.08			
Elecon Engineering Co Ltd	Material Handling Equipments	0.08			
Siemens India Ltd	Switching Apparatus Mobile Cranes	0.07			
Action Construction Equipments Ltd Oil India Ltd	Service Activities Incidental To Oil And Gas Extra	0.07			
Thermax Limited	Steam Boilers	0.06			
Emco Ltd	Transformers	0.00			
Corporate Bonds		10.60			
8.40% Exim Bank 2010	AAA	4.66			
8.83% IRFC 2012	AAA	3.57			
9.50% HDFC 2013	AAA	1.21			
6.98% IRFC 2012	ААА	1.15			
Cash Bank & Others		36.98			
Cash Bank & Others		36.98			
Net Assets		100.00			



SECTOR STRATEGY

Sector	% to NAV	Sector	% to NAV
Banking Services	11.81	Ethyl Alcohol (Strength Less Than 80)	0.92
Refinery	4.33	Media-Broadcasting	0.86
Computer Software	3.59	Coal Based Thermal Electricity	0.67
Cigarettes	2.59	Finished Steel	0.65
Industrial Contracts & Turnkey Projects	2.35	Civil Engineering	0.65
Housing Finance Services	2.12	Heavy Commercial Vehicles	0.48
Cellular Mobile Phone Service	2.11	Finance Related Allied Activities	0.35
Petroleum Oil	1.89	Edible Oils	0.34
DrugFormulations	1.84	Switching Apparatus	0.22
ConstructionOfRoads,Bridges,TunnelsEtc.	1.72	Material Handling Equipments	0.17
Thermal Electricity	1.59	Switchgears	0.14
Motors & Generators	1.50	Other Fertilisers	0.12
Prime Movers	1.38	Mining	0.08
Diversified	1.28	Mobile Cranes	0.07
Storage Batteries	1.20	Service Activities Incidental To Oil & Gas Extra	0.06
Construction/ErectionandMaintenanceofPower	1.17	Steam Boilers	0.06
Paints & Varnishes	1.12	Transformers	0.04
Copper & Copper Products	1.04	Corporate Bonds	10.60
Cosmetics/Soaps/Toiletries/Detergents	0.97	Cash Bank & Others	36.98
Utility Vehicles Including Jeeps	0.94	Total	100.00



ASSET ALLOCATION	% to NAV
Equity	52.42
Corporate Bonds	10.60
Cash Bank & Others	36.98
NET ASSETS	100.00

Life Large Cap Equity Fund

Investment Report January, 2010

Investment Objective: The primary investment objective of the fund is to generate long-term capital appreciation from a portfolio that is invested pre-dominantly in equity and equity linked securities.

NAV Calculation: Daily

Tax Benefits: Premiums paid under this plan are eligible for tax benefits under Section 80C of the Income Tax Act, 1961. Also, any sum received under this plan is exempt from tax under Section 10(10D) of the Income Tax Act, 1961 and are subject to amendments made therein from time to time.

Fund Manager: Mr. Saravana Kumar

PERFORMANCE - LIFE LARGE CAP EQUITY FUND (NAV [in Rs.] & S&P CNX NIFTY as on 29-Jan-10 is 9.5290 and 4882.05 respectively)

PERIOD	DATE	NAV	S&P CNX NIFTY	NAV Change	INDEX Change
Last 1 Month	31-Dec-09	9.9790	5201.05	-4.51%	-6.13%
Last 3 Month	30-Oct-09	9.1960	4711.70	3.62%	3.62%
Last 6 Month	31-Jul-09	8.8260	4636.45	7.97%	5.30%
Last 1 Year	30-Jan-09	5.6740	2874.80	67.94%	69.82%
Since Inception	07-Jan-08	10.0000	6279.10	-2.31%	-11.48%

Note: The investment income and prices may go down as well as up. "Since Inception" period returns are calculated as per CAGR.

PORTFOLIO		
Instrument	Industry	% of NAV
Equity		91.57
Reliance Industries Ltd	Refinery	7.18
Infosys Technologies Ltd	Computer Software	5.94
ICICI Bank Ltd	Banking Services	5.62
ITC Ltd	Cigarettes	4.47
HDFC Bank	Banking Services	3.76
Larsen And Toubro Ltd	Industrial Contracts & Turnkey Projects	3.72
Bank Of Baroda	Banking Services	3.19
State Bank Of India	Banking Services	3.16
Bharat Heavy Electricals Ltd	Prime Movers	2.96
HDFC Ltd	Housing Finance Services	2.93
Oil & Natural Gas Corp Ltd Sterlite Industries (India) Ltd	Petroleum Oil Copper & Copper Products	2.70 2.67
Bharti Airtel Ltd	Cellular Mobile Phone Service	2.67
Crompton Greaves Ltd	Motors & Generators	2.34
Mahindra And Mahindra Ltd	Utility Vehicles Including Jeeps	2.10
Axis Bank Ltd	Banking Services	2.09
Sintex Industries Ltd	Diversified	1.86
Cipla Ltd	Drug Formulations	1.46
Exide Industries Ltd	Storage Batteries	1.46
Mphasis Ltd	Computer software	1.42
Tata Steel Ltd	Finished Steel	1.40
Wipro Ltd	Computer Software	1.40
United Spirits Ltd	Ethyl Alcohol (Strength Less Than 80%)	1.33
Jaiprakash Associates Ltd	Construction Of Roads, Bridges, Tunnels Etc.	1.28
Punjab National Bank	Banking Services	1.24
Oil India Ltd	Service Activities Incidental To Oil & Gas Extra	1.21
Gujarat State Petronet Ltd	Lng Storage And Distribution	1.12
Hindustan Unilever Ltd	Cosmetics/Soaps/Toiletries/Detergents	1.12
Bajaj Auto Ltd - New Shs	Motorcycles	1.08
Pantaloon Retail India Ltd	Retail Trade	1.05
Simplex Infrastructures Ltd Cesc Ltd	Construction/Erection and Maintenance of Power Coal Based Thermal Electricity	1.03
Gail India Ltd	LPG Storage And Distribution	0.97
Ivrcl Infrastructures & Projects Ltd	Construction Of Roads, Bridges, Tunnels Etc.	0.97
Grasim Industries Ltd	Construction Of Roads, Bridges, Tunnels Etc.	0.88
ING Vysya Bank Ltd	Banking services	0.83
Siemens India Ltd	Switching Apparatus	0.79
NTPC Ltd	Thermal Electricity	0.79
Aditya Birla Nuvo Ltd	Weaving, Manufacturing Of Man-Made Fiber	0.78
Tata Motors Ltd	Heavy Commercial Vehicles	0.75
Sun Pharmaceutical Industries Ltd	Drug Formulations	0.68
Dr Reddys Laboratories Ltd	Manufacture Of Pharmaceuticals, Medicinal Chemical	0.67
Power Grid Corp Of India Ltd	Power Transmission Line Services	0.62
Emco Ltd	Transformers	0.55
Dishman Pharmaceuticals & Chemicals Ltd	Drug Formulations	0.54
Maruti Suzuki India Ltd	Passenger Cars & Multi Utility Vehicles	0.53
Union Bank Of India	Banking Services	0.53
Asian Paints (India) Ltd	Paints & Varnishes	0.46
Glenmark Pharmaceuticals Ltd Gmr Infrastructure Ltd	Drug Formulations Securities And Stock Traders	0.45
DLF Ltd		0.44
Mcnally Bharat Engineering Co Ltd	Construction/Erection and Maintenance of Power Material Handling Equipments	0.26
Tata Chemicals Ltd	Other Fertilisers	0.25
Voltas Limited	Diversified	0.23
NHPC Ltd	Hydro Electricity	0.19
Godrej Consumer Products Ltd	Soaps	0.15
CD/CP's	a compare a	1.40
Bank of Baroda 2010 - CD	P1+	0.70
State Bank of Patiala 2010 - CD	P1+	0.70
Cash Bank & Others		7.03
Cash Bank & Others		7.03
Net Assets		100.00

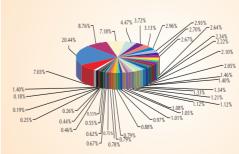


ASSET ALLOCATION	% to NAV
Equity	91.57
CD/CP's	1.40
Cash Bank & Others	7.03
NET ASSETS	100.00

SECTOR STRATEGY

Sector	% to NAV	Sector	% to NAV
Banking Services	20.44	Motorcycles	1.08
Computer Software	8.76	Retail Trade	1.05
Refinery	7.18	Coal Based Thermal Electricity	1.01
Cigarettes	4.47	LPG Storage And Distribution	0.97
Industrial Contracts & Turnkey Projects	3.72	Cement	0.88
Drug Formulations	3.13	Switching Apparatus	0.79
Prime Movers	2.96	Thermal Electricity	0.79
Housing Finance Services	2.93	Weaving, Manufacturing Of Man-Made Fiber	0.78
Petroleum Oil	2.70	Heavy Commercial Vehicles	0.75
Copper & Copper Products	2.67	Manufacture Of Pharmaceuticals, Medicinal Chemical	0.67
Cellular Mobile Phone Service	2.64	Power Transmission Line Services	0.62
Motors & Generators	2.34	Transformers	0.55
Construction Of Roads, Bridges, Tunnels Etc.	2.22	Passenger Cars & Multi Utility Vehicles	0.53
Utility Vehicles Including Jeeps	2.10	Paints & Varnishes	0.46
Diversified	2.05	Securities And Stock Traders	0.44
Storage Batteries	1.46	Material Handling Equipments	0.26
Finished Steel	1.40	Other Fertilisers	0.25
Construction/Erection and Maintenance of Power	1.34	Hydro Electricity	0.19
Ethyl Alcohol (Strength Less Than 80)	1.33	Soaps	0.18
Service Activities Incidental To Oil & Gas Extra	1.21	CD/CP's	1.40
Lng Storage And Distribution	1.12	Cash Bank & Others	7.03
Cosmetics/Soaps/Toiletries/Detergents	1.12	Total	100.00

SECTOR-WISE BREAK-UP



Banking Services	
Refinery	
Industrial Contracts & Turnkey Projects	
Prime Movera	
Petroleum Oil	
Cellular Mobile Phone Service Construction Of Roads, Bridges, Tunnels Etc.	
Diversified	
Finished Steel	
Ethyl Alcohol (Strength Less Then 80%)	
Lng Storage And Distribution	
Motorcycles	
Coal Based Thermal Electricity	
Cement	
Thermal Electricity	
Heavy Commercial Vehicles	
Power Transmission Line Services	
Passenger Cars & Multi Utility Vehicles	
Securities And Stock Traders	
Other Fertilizers	
Sceps	
Cash Bank & Others	
Computer Software	
Cigarettes	
Drug Formulations	
Housing Finance Services	
Copper & Copper Products	
Motors & Generators	
Utility Vehicles Including Jeeps	
Storage Batteries	
Construction/Erection and Maintenance of Power	
Service Activities Incidental To Oil And Gas Extra	
Cosmetics/Soaps/Toiletries/Deterpents	
Retail Trade	
LPG Storage And Distribution	
Switching Apparatus	
Weaving, Manufacturing Of Man-Made Fiber	
Manufacture Of Pharmaceuticals, Medicinal Chemic	5
Transformera	
Painta & Varnishes	
Material Handling Equipments	
Hydro Electricity	
DCD/CP's	

Life Growth Enabler Fund

ASSET ALLOCATION

Equity Government Securities Cash Bank & Others

30.66%

11.96%

Investment Report January, 2010

Investment Objective: The primary investment objective of the fund is to provide reasonable returns with low to medium risk.

NAV Calculation: Daily

Tax Benefits: Premiums paid under this plan are eligible for tax benefits under Section 80C of the Income Tax Act, 1961. Also, any sum received under this plan is exempt from tax under Section 10(10D) of the Income Tax Act, 1961 and are subject to amendments made therein from time to time.

Fund Manager: Mr. Saravana Kumar

PERFORMANCE - LIFE GROWTH ENABLER FUND (NAV [in Rs.] as on 29-Jan-10 is 10.6110)

PERIOD	DATE	NAV	NAV Change	INDEX Change
Last 1 Month	31-Dec-09	10.7380	-1.18%	-2.12%
Last 3 Months	30-Oct-09	10.3560	2.46%	2.50%
Last 6 Months	31-Jul-09	10.1840	4.19%	3.37%
Last 1 Year	30-Jan-09	8.5220	24.51%	30.74%
Since Inception	15-Oct-07	10.0000	2.62%	1.45%

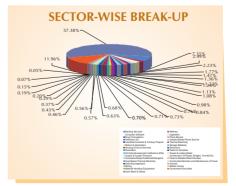
Note: The investment income and prices may go down as well as up. "Since Inception" period returns are calculated as per CAGR.

PORTFOLIO		
Instrument	Industry	% of NAV
Equity		30.66
Reliance Industries Ltd	Refinery	2.49
Infosys Technologies Ltd	Computer Software	1.87
ITC Ltd	Cigarettes	1.77
HDFC Bank	Banking Services	1.69
ICICI Bank Ltd	Banking Services	1.57
Bharat Heavy Electricals Ltd	Prime Movers	1.36
Oil & Natural Gas Corp Ltd	Petroleum Oil	1.24
State Bank Of India	Banking Services	1.16
Larsen And Toubro Ltd	Industrial Contracts & Turnkey Projects	1.13
Bharti Airtel Ltd	Cellular Mobile Phone Service	0.98
Crompton Greaves Ltd	Motors & Generators	0.98
Axis Bank Ltd	Banking Services	0.97
Bank Of Baroda	Banking Services	0.87
Exide Industries Ltd	Storage Batteries	0.84
HDFC Ltd	Housing Finance Services	0.76
Oriental Bank Of Commerce	Banking Services	0.75
Bharat Electronics Ltd	Electronics	0.73
Sintex Industries Ltd	Diversified	0.71
Asian Paints (India) Ltd	Paints & Varnishes	0.70
Rural Electrification Corporation Ltd	All India Development Institutions (Dfis)	0.68
Jyoti Structures Ltd	Towers & Lattice Masts	0.63
Glaxosmithkline Consumer Healthcare Ltd	Drug Formulations	0.62
NTPC Ltd	Thermal Electricity	0.59
Sterlite Industries (India) Ltd	Copper & Copper Products	0.57
Sun Pharmaceutical Industries Ltd	Drug Formulations	0.56
Tata Power Co Ltd	Thermal Electricity	0.49
Ivrcl Infrastructures & Projects Ltd	Construction Of Roads, Bridges, Tunnels Etc.	0.46
Hindustan Unilever Ltd	Cosmetics/Soaps/Toiletries/Detergents	0.46
Infrastructure Dev Fin Co Ltd	Finance Related Allied Activities	0.43
Cesc Ltd	Coal Based Thermal Electricity	0.37
Wipro Ltd	Computer Software	0.37
Punjab National Bank	Banking Services	0.34
Simplex Infrastructures Ltd	Construction/Erection and Maintenance of Power	0.29
Reliance Communication Ltd	Cellular Mobile Phone Service	0.24
Glenmark Pharmaceuticals Ltd	Drug Formulations	0.23
Areva T&D India Ltd	Switching Apparatus	0.20
Ambuja Cements Ltd	Cement	0.19
Gujarat Nre Coke Ltd	Mining	0.15
Jaiprakash Associates Ltd	Construction Of Roads, Bridges, Tunnels Etc.	0.10
Action Construction Equipments Ltd	Mobile Cranes	0.07
Elecon Engineering Co Ltd	Material Handling Equipments	0.05
Government Securities		11.96
9.39% GOI 2011	Sovereign	11.96
CASH BANK & OTHERS	-	57.38
Cash Bank & Others		57.38
Net Assets		100.00

SECTOR STRATECY

Refinery 2.49 Computer Software 2.33 Cigarettes 1.77 Drug Formulations 1.41 Prime Movers 1.36 Petroleum Oil 1.22 Industrial Contracts & Turnkey Projects 1.13 Thermal Electricity 1.08 Motors & Generators 0.98 Storage Batteries 0.84 Housing Finance Services 0.73 Diversified 0.71 Paints & Vamishes 0.72 Copper & Copper Products 0.55 Construction Of Roads, Bridges, Tunnels Etc. 0.56 Construction/Erection and Maintenance of Power 0.29 Switching Apparatus 0.202 Cement 0.15 Mobile Cranes 0.07	AV	% to NAV	Sector
Computer Software 2.23 Cigarettes 1.77 Drug Formulations 1.41 Prime Movers 1.36 Petroleum Oil 1.24 Cellular Mobile Phone Service 1.22 Industrial Contracts & Turnkey Projects 1.13 Thermal Electricity 1.08 Motors & Generators 0.98 Storage Batteries 0.84 Housing Finance Services 0.76 Electronics 0.77 Diversified 0.77 Paints & Varnishes 0.70 All India Development Institutions (Dfis) 0.68 Towers & Lattice Masts 0.63 Cosper Products 0.57 Construction Of Roads, Bridges, Tunnels Etc. 0.56 Cosmetics/Soaps/Toiletries/Detergents 0.44 Coal Based Thermal Electricity 0.37 Construction/Erection and Maintenance of Power 0.29 Switching Apparatus 0.20 Cement 0.15 Mobile Cranes 0.07 Material Handling Equipments 0.07	5	7.35	Banking Services
Cigarettes 1.77 Drug Formulations 1.41 Prime Movers 1.36 Petroleum Oil 1.24 Cellular Mobile Phone Service 1.22 Industrial Contracts & Turnkey Projects 1.13 Thermal Electricity 1.08 Motors & Generators 0.98 Storage Batteries 0.73 Diversified 0.71 Paints & Varnishes 0.72 Copper & Copper Products 0.55 Construction Of Roads, Bridges, Tunnels Etc. 0.56 Costruction Of Roads, Bridges, Tunnels Etc. 0.44 Coal Based Thermal Electricity 0.37 Construction/Erection and Maintenance of Power 0.29 Switching Apparatus 0.20 Cement 0.19 Mining 0.15 Mobile Cranes 0.07	9	2.49	Refinery
Drug Formulations 1.41 Prime Movers 1.36 Petroleum Oil 1.22 Cellular Mobile Phone Service 1.22 Industrial Contracts & Turnkey Projects 1.13 Thermal Electricity 1.08 Motors & Generators 0.98 Storage Batteries 0.84 Housing Finance Services 0.73 Diversified 0.71 Paints & Vanishes 0.72 All India Development Institutions (Dfis) 0.68 Towers & Lattice Masts 0.63 Copper & Copper Products 0.55 Construction Of Roads, Bridges, Tunnels Etc. 0.56 Costruction/Erection and Maintenance of Power 0.29 Switching Apparatus 0.202 Cement 0.15 Mobile Cranes 0.07 Material Handling Equipments 0.07	3	2.23	Computer Software
Prime Movers 1.36 Petroleum Oil 1.24 Cellular Mobile Phone Service 1.22 Industrial Contracts & Turnkey Projects 1.13 Thermal Electricity 1.08 Motors & Generators 0.98 Storage Batteries 0.84 Housing Finance Services 0.76 Electronics 0.77 Diversified 0.77 Paints & Varnishes 0.70 All India Development Institutions (Dfis) 0.68 Cosper & Copper Products 0.57 Construction Of Roads, Bridges, Tunnels Etc. 0.56 Cosmetics/Soaps/Toiletries/Detergents 0.44 Finance Related Allied Activities 0.43 Coal Based Thermal Electricity 0.37 Cosmetucion/Erection and Maintenance of Power 0.29 Switching Apparatus 0.20 Cement 0.15 Mobile Cranes 0.07 Material Handling Equipments 0.07	7	1.77	Cigarettes
Petroleum Oil 1.24 Cellular Mobile Phone Service 1.22 Industrial Contracts & Turnkey Projects 1.13 Thermal Electricity 1.08 Motors & Generators 0.98 Storage Batteries 0.84 Housing Finance Services 0.76 Electronics 0.73 Diversified 0.71 Paints & Varnishes 0.76 Copper & Copper Products 0.55 Construction Of Roads, Bridges, Tunnels Etc. 0.56 Costruction/Erection and Maintenance of Power 0.23 Switching Apparatus 0.26 Cement 0.15 Mobile Cranes 0.07 Moling Langel Handling Equipments 0.07	1	1.41	Drug Formulations
Cellular Mobile Phone Service 1.22 Industrial Contracts & Turnkey Projects 1.13 Thermal Electricity 1.08 Motors & Generators 0.98 Storage Batteries 0.84 Housing Finance Services 0.73 Diversified 0.71 Paints & Vanishes 0.77 All India Development Institutions (Dfis) 0.68 Towers & Lattice Masts 0.63 Copper & Copper Products 0.57 Construction Of Roads, Bridges, Tunnels Etc. 0.56 Coal Based Thermal Electricity 0.33 Coal Based Thermal Electricity 0.32 Switching Apparatus 0.202 Gement 0.19 Mining 0.15 Mobile Cranes 0.07	6	1.36	Prime Movers
Industrial Contracts & Turnkey Projects 1.13 Thermal Electricity 1.08 Motors & Generators 0.98 Storage Batteries 0.84 Housing Finance Services 0.76 Electronics 0.71 Diversified 0.71 Paints & Varnishes 0.70 All India Development Institutions (Dfis) 0.68 Towers & Lattice Masts 0.63 Copper & Copper Products 0.57 Construction Of Roads, Bridges, Tunnels Etc. 0.56 Cosmetics/Soaps/Toiletries/Detergents 0.44 Finance Related Allied Activities 0.43 Coal Based Thermal Electricity 0.33 Coal Based Thermal Electricity 0.22 Switching Apparatus 0.22 Cement 0.15 Mobile Cranes 0.07 Material Handling Equipments 0.05	4	1.24	Petroleum Oil
Thermal Electricity 1.08 Motors & Generators 0.98 Storage Batteries 0.84 Housing Finance Services 0.76 Electronics 0.73 Diversified 0.71 Paints & Varnishes 0.72 All India Development Institutions (Dfis) 0.68 Towers & Lattice Masts 0.63 Copper & Copper Products 0.55 Construction Of Roads, Bridges, Tunnels Etc. 0.56 Coal Based Thermal Electricity 0.37 Construction/Erection and Maintenance of Power 0.22 Switching Apparatus 0.22 Cement 0.15 Mobile Cranes 0.07 Material Handling Equipments 0.07	2	1.22	Cellular Mobile Phone Service
Motors & Generators 0.98 Storage Batteries 0.84 Housing Finance Services 0.77 Electronics 0.73 Diversified 0.71 Paints & Varnishes 0.77 All India Development Institutions (Dfis) 0.68 Towers & Lattice Masts 0.63 Copper & Copper Products 0.57 Construction Of Roads, Bridges, Tunnels Etc. 0.56 Cosmetics/Soaps/Toiletries/Detergents 0.44 Coal Based Thermal Electricity 0.37 Costruction/Erection and Maintenance of Power 0.29 Switching Apparatus 0.20 Cement 0.15 Mobile Cranes 0.07 Material Handling Equipments 0.07	3	1.13	Industrial Contracts & Turnkey Projects
Storage Batteries 0.84 Housing Finance Services 0.76 Electronics 0.73 Diversified 0.71 Paints & Varnishes 0.72 All India Development Institutions (Dfis) 0.68 Towers & Lattice Masts 0.63 Copper & Copper Products 0.57 Construction Of Roads, Bridges, Tunnels Etc. 0.56 Cosmetics/Soaps/Toiletries/Detergents 0.44 Finance Related Allied Activities 0.43 Coal Based Thermal Electricity 0.37 Construction/Erection and Maintenance of Power 0.22 Switching Apparatus 0.15 Mobile Cranes 0.07 Material Handling Equipments 0.05	8	1.08	Thermal Electricity
Housing Finance Services 0.76 Electronics 0.73 Diversified 0.71 Paints & Varnishes 0.70 All India Development Institutions (Dfis) 0.68 Towers & Lattice Masts 0.63 Copper & Copper Products 0.57 Construction Of Roads, Bridges, Tunnels Etc. 0.56 Cosmetics/Soaps/Toiletries/Detergents 0.43 Coal Based Thermal Electricity 0.37 Construction/Erection and Maintenance of Power 0.22 Switching Apparatus 0.02 Mobile Cranes 0.07 Material Handling Equipments 0.07	8	0.98	Motors & Generators
Electronics 0.73 Diversified 0.71 Paints & Varnishes 0.72 All India Development Institutions (Dfis) 0.68 Towers & Lattice Masts 0.63 Copper & Copper Products 0.57 Construction Of Roads, Bridges, Tunnels Etc. 0.56 Cosmetics/Soaps/Toiletries/Detergents 0.46 Finance Related Allied Activities 0.43 Coal Based Thermal Electricity 0.37 Costruction/Erection and Maintenance of Power 0.29 Switching Apparatus 0.202 Cernent 0.15 Mobile Cranes 0.07 Material Handling Equipments 0.05	4	0.84	Storage Batteries
Diversified 0.71 Paints & Varnishes 0.72 All India Development Institutions (Dfis) 0.68 Towers & Lattice Masts 0.63 Copper & Copper Products 0.57 Construction Of Roads, Bridges, Tunnels Etc. 0.56 Cosmetics/Soaps/Toiletries/Detergents 0.44 Finance Related Allied Activities 0.43 Coanstruction/Erection and Maintenance of Power 0.29 Switching Apparatus 0.20 Cement 0.15 Mobile Cranes 0.00 Material Handling Equipments 0.05	6	0.76	Housing Finance Services
Paints & Varnishes 0.70 All India Development Institutions (Dfis) 0.68 Towers & Lattice Masts 0.63 Copper & Copper Products 0.57 Costruction Of Roads, Bridges, Tunnels Etc. 0.56 Cosmetics/Soaps/Toiletries/Detergents 0.46 Finance Related Allied Activities 0.43 Coal Based Thermal Electricity 0.37 Construction/Erection and Maintenance of Power 0.22 Switching Apparatus 0.22 Cement 0.15 Mobile Cranes 0.07 Material Handling Equipments 0.05	3	0.73	Electronics
All India Development Institutions (Dfis) 0.68 Towers & Lattice Masts 0.63 Copper & Copper Products 0.57 Construction Of Roads, Bridges, Tunnels Etc. 0.56 Cosmetics/Soaps/Toiletries/Detergents 0.46 Finance Related Allied Activities 0.43 Coal Based Thermal Electricity 0.37 Costruction/Erection and Maintenance of Power 0.29 Switching Apparatus 0.20 Cernent 0.19 Mining 0.15 Mobile Cranes 0.07 Material Handling Equipments 0.05	1	0.71	Diversified
Towers & Lattice Masts 0.63 Copper & Copper Products 0.57 Construction Of Roads, Bridges, Tunnels Etc. 0.56 Cosmetics/Soaps/Toiletries/Detergents 0.46 Finance Related Allied Activities 0.37 Construction/Erection and Maintenance of Power 0.29 Switching Apparatus 0.20 Cement 0.11 Mining 0.15 Mobile Cranes 0.007 Material Handling Equipments 0.05	0	0.70	Paints & Varnishes
Copper & Copper Products 0.57 Construction Of Roads, Bridges, Tunnels Etc. 0.56 Cosmetics/Soaps/Toiletries/Detergents 0.46 Finance Related Allied Activities 0.43 Coal Based Thermal Electricity 0.37 Construction/Erection and Maintenance of Power 0.29 Switching Apparatus 0.12 Cement 0.19 Mining 0.15 Mobile Cranes 0.00 Material Handling Equipments 0.05	8	0.68	All India Development Institutions (Dfis)
Construction Of Roads, Bridges, Tunnels Etc. 0.56 Cosmetics/Soaps/Toiletries/Detergents 0.46 Finance Related Allied Activities 0.43 Coal Based Thermal Electricity 0.37 Construction/Erection and Maintenance of Power 0.29 Switching Apparatus 0.20 Cement 0.19 Mining 0.15 Mobile Cranes 0.07 Material Handling Equipments 0.05	3	0.63	Towers & Lattice Masts
Cosmetics/Soaps/Toiletries/Detergents 0.46 Finance Related Allied Activities 0.43 Coal Based Thermal Electricity 0.37 Construction/Erection and Maintenance of Power 0.29 Switching Apparatus 0.20 Cement 0.19 Mining 0.15 Mobile Cranes 0.07 Material Handling Equipments 0.05	7	0.57	Copper & Copper Products
Finance Related Allied Activities 0.43 Coal Based Thermal Electricity 0.37 Construction/Erection and Maintenance of Power 0.29 Switching Apparatus 0.20 Cement 0.11 Mining 0.15 Mobile Cranes 0.07 Material Handling Equipments 0.05	6	0.56	Construction Of Roads, Bridges, Tunnels Etc.
Coal Based Thermal Electricity 0.37 Construction/Erection and Maintenance of Power 0.29 Switching Apparatus 0.20 Cement 0.19 Mining 0.15 Mobile Cranes 0.07 Material Handling Equipments 0.05	6	0.46	Cosmetics/Soaps/Toiletries/Detergents
Construction/Erection and Maintenance of Power 0.29 Switching Apparatus 0.20 Cement 0.19 Mining 0.15 Mobile Cranes 0.07 Material Handling Equipments 0.05	3	0.43	Finance Related Allied Activities
Switching Apparatus 0.20 Cement 0.19 Mining 0.15 Mobile Cranes 0.07 Material Handling Equipments 0.05	7	0.37	Coal Based Thermal Electricity
Cement 0.19 Mining 0.15 Mobile Cranes 0.07 Material Handling Equipments 0.05	9	0.29	Construction/Erection and Maintenance of Power
Mining 0.15 Mobile Cranes 0.07 Material Handling Equipments 0.05	0	0.20	Switching Apparatus
Mobile Cranes 0.07 Material Handling Equipments 0.05	9	0.19	Cement
Material Handling Equipments 0.05	5	0.15	Mining
	7	0.07	Mobile Cranes
	5	0.05	Material Handling Equipments
Government Securities 11.96	6	11.96	Government Securities
		57.38	Cash Bank & Others
Total 100.00	0	100.00	Total

57.38



ASSET ALLOCATION	% to NAV
Equity	30.66
Government Securities	11.96
Cash Bank & Others	57.38
Net Assets	100.00

Life Capital Guarantee Fund

Investment Report January, 2010

Investment Objective: The key objective of the fund is to protect the capital by investing in high quality fixed income securities and at the same time provide access to the upside potential of equities by investing a maximum of 15% in equities and equity linked instruments.

NAV Calculation: Daily

Tax Benefits: Premiums paid under this plan are eligible for tax benefits under Section 80C of the Income Tax Act, 1961. Also, any sum received under this plan is exempt from tax under Section 10(10D) of the Income Tax Act, 1961 and are subject to amendments made therein from time to time.

Fund Manager: Mr. Saravana Kumar

PERFORMANCE - LIFE CAPITAL GUARANTEE FUND (NAV [in Rs.] as on 29-Jan-10 is 11.5090)

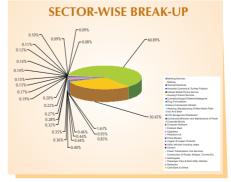
PERIOD	DATE	NAV	NAV Change	INDEX Change
Last 1 Month	31-Dec-09	11.5290	-0.17%	-0.44%
Last 3 Months	30-Oct-09	11.4230	0.75%	2.03%
Last 6 Months	31-Jul-09	11.3120	1.74%	2.57%
Last 1 Year	30-Jan-09	10.7450	7.11%	14.46%
Since Inception	15-Oct-07	10.0000	6.32%	4.68%



Note: The investment income and prices may go down as well as up. "Since Inception" period returns are calculated as per CAGR.

PORTFOLIO		
Instrument	Industry	% of NAV
Equity		8.66
Reliance Industries Ltd	Refinery	0.83
Infosys Technologies Ltd	Computer Software	0.61
ICICI Bank Ltd	Banking Services	0.52
ITC Ltd	Cigarettes	0.44
HDFC Bank	Banking Services	0.40
Larsen And Toubro Ltd	Industrial Contracts & Turnkey Projects	0.40
Oil & Natural Gas Corp Ltd	Petroleum Oil	0.36
Bharti Airtel Ltd	Cellular Mobile Phone Service	0.35
State Bank Of India	Banking Services	0.34
Bharat Heavy Electricals Ltd	Prime Movers	0.32
Tata Steel Ltd	Finished Steel	0.31
HDFC Ltd	Housing Finance Services	0.28
Sterlite Industries (India) Ltd	Copper & Copper Products	0.27
Axis Bank Ltd	Banking Services	0.25
Hindustan Unilever Ltd	Cosmetics/Soaps/Toiletries/Detergents	0.22
Wipro Ltd	Computer Software	0.21
Mahindra And Mahindra Ltd	Utility Vehicles Including Jeeps	0.20
Grasim Industries Ltd	Cement	0.17
Steel Authority Of India Ltd	Finished Steel	0.15
NTPC Ltd	Thermal Electricity	0.15
Tata Power Co Ltd	Thermal Electricity	0.15
Tata Motors Ltd	Heavy Commercial Vehicles	0.15
Power Grid Corp Of India Ltd	Power Transmission Line Services	0.15
Aditya Birla Nuvo Ltd	Weaving, Manufacturing Of Man-Made Fiber	0.14
Reliance Infrastructure	Thermal Electricity	0.14
Jaiprakash Associates Ltd	Construction Of Roads, Bridges, Tunnels Etc.	0.14
Jindal Steel & Power Ltd	Iron And Steel	0.12
ABB Ltd	Switchgears	0.11
Punjab National Bank	Banking Services	0.10
Gail India Ltd	LPG Storage And Distribution	0.10
HCL Technologies Ltd	Computer Software	0.10
Sun Pharmaceutical Industries Ltd	Drug Formulations	0.10
Cipla Ltd	Drug Formulations	0.09
Maruti Suzuki India Ltd	Passenger Cars & Multi Utility Vehicles	0.09
DLF Ltd	Construction/Erection and Maintenance of Power	0.09
Indian Oil Corp Ltd	Refineries	0.08
Corporate Bonds		60.89
9.45% LIC Housing 2012	AAA	17.30
7.90% RECL 2012	AAA	13.35
7.4% Infrastructure 2012	AAA	9.92
9.50% HDFC 2013	AAA	6.97
8.40% Exim Bank 2010	AAA	6.71
7.20% HDFC 2010	AAA	6.65
CASH BANK & OTHERS		30.45
Cash Bank & Others		30.45
Net Assets		100.00

Sector	% to NAV
Banking Services	1.63
Computer Software	0.93
Refinery	0.83
Finished Steel	0.46
Thermal Electricity	0.44
Cigarettes	0.44
Industrial Contracts & Turnkey Projects	0.40
Petroleum Oil	0.36
Cellular Mobile Phone Service	0.35
Prime Movers	0.32
Housing Finance Services	0.28
Copper & Copper Products	0.27
Cosmetics/Soaps/Toiletries/Detergents	0.22
Utility Vehicles Including Jeeps	0.20
Drug Formulations	0.19
Cement	0.17
Heavy Commercial Vehicles	0.15
Power Transmission Line Services	0.15
Weaving, Manufacturing Of Man-Made Fiber	0.14
Construction Of Roads, Bridges, Tunnels Etc.	0.14
Iron And Steel	0.12
Switchgears	0.11
LPG Storage And Distribution	0.10
Passenger Cars & Multi Utility Vehicles	0.09
Construction/Erection and Maintenance of Power	0.09
Refineries	0.08
Corporate Bonds	60.89
Cash Bank & Others	30.45
Total	100.00



ASSET ALLOCATION	% to NAV
Equity	8.66
Corporate Bonds	60.89
Cash Bank & Others	30.45
Net Assets	100.00

Life Select Equity Fund

Investment Report January, 2010

Investment Objective: The primary investment objective of the fund is to provide income distribution over a period of medium to long term while at all times emphasizing the importance of capital appreciation. The fund will invest significant amount in equity and equity linked instruments specifically excluding companies predominantly dealing in Gambling, Lotteries/Contests, Animal Produce, Liquor, Tobacco, Entertainment (Films, TV etc) Hotels, Banks and Financial Institutions.

NAV Calculation: Daily

Tax Benefits: Premiums paid under this plan are eligible for tax benefits under Section 80C of the Income Tax Act, 1961. Also any sum received under this plan is exempt from tax under Section 10(10D) of the Income Tax Act, 1961 and are subject to amendments made therein from time to time.

Fund Manager: Mr. Saravana Kumar

PERFORMANCE - LIFE SELECT EQUITY FUND

(NAV [in Rs.] & S & P India 500 Shariah Index as on 29-Jan-10 is 15.1660 and 1198.63 respectively)

PERIOD	DATE	NAV	S & P India 500 Shariah INDEX	NAV Change	INDEX Change
Last 1 Month	31-Dec-09	15.8580	1269.50	-4.36%	-5.58%
Last 3 Month	30-Oct-09	14.4660	1132.92	4.84%	5.80%
Last 6 Month	31-Jul-09	13.9520	1104.92	8.70%	8.48%
Last 1 Year	30-Jan-09	10.0560	648.91	50.82%	84.71%
Since Inception	06-Oct-08	10.0000	844.46	37.26%	30.52%



Note: The investment income and prices may go down as well as up. "Since Inception" period returns are calculated as per CAGR.

InstrumentIndustry% of NAVEquinyRefinery87.29Reliance Industries LtdRefinery8.58Inforsys Technologies LtdComputer Software6.64Larsen And Toubro LtdIndustrial Contracts & Tumkey Projects5.31Bharat Heavy Electricals LtdPrime Movers3.95Oil & Natural Cas Corp LtdPetroleum Oil3.60Bharti Airtel LtdCellular Mobile Phone Service2.97Crompton Greaves LtdMotors & Generators2.91Cadila Healthcare LtdDrug & Pharmaceuticals2.55Mphasis LtdComputer software2.43Gail India LtdLPG Storage And Distribution2.35Patni Computer Systems LtdComputer Software2.28Castrol India LtdLube oils & lubricants2.21Hindustan Unilever LtdCosmetic/Soap/Toiletries/Detergents2.17Cipla LtdDrug Formulations2.13Ultratech Cement LtdCement2.08Marufi Suzuki India LtdPasenger Cars & Multi Utility Vehicles2.07Glaxomithkline Consumer Healthcare LtdDrug Formulations1.98Wipro LtdComputer Software1.931.93NTPC LtdThermal Electricity1.92Jindal Steel & Power LtdInternal Electricity1.20Jindal Steel & Power LtdKotorcycles1.66Steel Authority Of India LtdKostrage & Distribution1.23Dr Reddys Laboratories LtdMotorcycles1.56Guigarat Gas Company LtdLNG Storage	PORTFOLIO	,	
Equity87.29Reliance Industries LtdRefinery8.53Infosys Technologies LtdComputer Software6.64Larsen And Toubro LtdIndustrial Contracts & Turnkey Projects5.31Bharta Heavy Electricals LtdPrime Movers3.95Oil & Natural Gas Corp LtdPetroleum Oil3.60Bharti Airtel LtdCellular Mobile Phone Service2.97Crompton Greaves LtdMotors & Generators2.91Cadila Healthcare LtdDrug & Pharmaceuticals2.55Mphasis LtdComputer software2.43Gail India LtdLPG Storage And Distribution2.35Patni Computer Systems LtdComputer Software2.21Asian Paints (India) LtdPaints & Varnishes2.21Hindustan Unilever LtdCosmetics/Soaps/Toiletrics/Detergents2.17Cipla LtdDrug Formulations1.93Ultratech Cement LtdComputer Software1.93Myiro LtdComputer Software1.93Ultratech Sussenithkine Consumer Healthcare LtdDrug Formulations1.93Myiro LtdComputer Software1.93DTPC LtdThermal Electricity1.92Jindal Steel & Power LtdIron And Steel1.66Steal Authority Of India LtdFinished Steel1.66Steal Authority Of India LtdKorage ADistribution1.23Dabur India LtdKorage ADistribution1.23Dired Steal Authority Of India LtdFinished Steel1.66Steal Authority Of India LtdFinished Steel1.		Industry	% of NAV
Reliance Industries LtdRefinery8.58Infosys Technologies LtdComputer Software6.64Larsen And Toubro LtdIndustrial Contracts & Turnkey Projects5.31Bharat Heavy Electricals LtdPrime Movers3.95Oil & Natural Gas Corp LtdPetroleum Oil3.60Bharit Airtel LtdCellular Mobile Phone Service2.97Corompton Greaves LtdMotors & Generators2.91Cadila Healthcare LtdDrug formulations2.66Lupin LtdDrugs & Pharmaceuticals2.55Mphasis LtdComputer software2.43Gail India LtdLPG Storage And Distribution2.35Patni Computer Systems LtdComputer Software2.21Asian Paints (India) LtdPaints & Varnishes2.21Asian Paints (India) LtdPaints & Varnishes2.21Ultratech Cement LtdCommetics/Soaps/Toiletries/Detergents2.17Cipla LdDrug Formulations1.98Wipro LtdComputer Software1.93NTPC LtdThermal Electricity1.92Jindal Steel & Power LtdIron And Steel1.66Baja Auto Ltd - New ShsMotorcycles1.56Glayard Gas Company LtdLNG Storage & Distribution1.26Gujarat Gas Company LtdIndustrial Contracts & Turnkey Projects0.98Siemens India LtdStorage Batteries1.66Baja Auto Ltd - New ShsMotorcycles1.56Glaxosmithkline Consumer Healthcare LtdDrug Formulations1.26Gujarat Gas Company Ltd<		maasay	
Infosys Technologies LtdComputer Software6.64Larsen And Toubro LtdIndustrial Contracts & Tumkey Projects5.31Bharat Heavy Electricals LtdPrime Movers3.95Oil & Natural Gas Cop LtdPetroleum Oil3.60Bharti Airtel LtdCellular Mobile Phone Service2.97Crompton Greaves LtdMotors & Generators2.91Cadila Healthcare LtdDrug formulations2.66Lupin LtdDrug & Pharmaceuticals2.55Mphasis LtdComputer software2.43Gail India LtdLPG Storage And Distribution2.28Castrol India LtdLube oils & lubricants2.25Asian Paints (India) LtdPaints & Varnishes2.21Hindustan Unilever LtdCosmetrics/Sosp57oilerics/Detregents2.17Cipla LtdDrug Formulations2.13Ultratech Cement LtdCement2.08Maruti Suzuki India LtdPassenger Cars & Multi Utility Vehicles2.07Glaxosmithkline Consumer Healthcare LtdDrug Formulations1.98Wipro LtdThormal Electricity1.921.91Dirdal Steel & Power LtdIron And Steel1.66Steel Authority Of India LtdForsied Aberland1.66Steel Authority Of India LtdDrug Formulations1.26Gaig at Ltd - New ShsMotorcycles1.56Glemark Pharmaceuticals LtdDrug Formulations1.26Gaiz Authority Of India LtdFinished Steel1.66Steel Authority Of India LtdFinished Steel1.66	• •	D-financi	
Larsen And Toubro LtdIndustrial Contracts & Turnkey Projects5.31Bharat Heavy Electricals LtdPrime Movers3.95Oil & Natural Gas Corp LtdPetroleum Oil3.60Bharit Airtel LtdCellular Mobile Phone Service2.97Crompton Greaves LtdMotors & Generators2.91Cadila Healthcare LtdDrug formulations2.66Lupin LtdDrugs & Pharmaceuticals2.55Mphasis LtdComputer software2.43Gail India LtdLPG Storage And Distribution2.35Patri Computer Systems LtdComputer Software2.28Castrol India LtdPaints & Varnishes2.21Hindustan Unilever LtdCosmetics/Soaps/Toiletries/Detergents2.17Cipla LtdDrug Formulations2.18Ultratech Cement LtdCement2.08Maruti Suzuki India LtdPassenger Cars & Multi Utility Vehicles2.07Glaxosmithkline Consumer Healthcare LtdDrug Formulations1.98Wipro LtdComputer Software1.93NTPC LtdThermal Electricity1.92Jindal Steel & Power LtdIron And Steel1.66Bajaj Auto Ltd - New ShsMotorcycles1.56Glupart Gas Company LtdLNG Storage Astress1.26Guipart Gas Company LtdIndustrial Contracts & Turnkey Projects0.98Siemens India LtdPesticides Apartus0.96Seas Goa LtdMinerals0.91Asthorn YO findia LtdFransport Services Support Systems0.88Unital Homotors Ltd		· · · · · · /	0.00
Bharat Heavy Electricals LtdPrime Movers3.95Oil & Natural Gas Corp LtdPetroleum Oil3.60Bharti Airtel LtdCellular Mobile Phone Service2.97Crompton Greaves LtdMotors & Generators2.91Cadila Healthcare LtdDrug formulations2.66Lupin LtdDrugs & Pharmaceuticals2.55Mphasis LtdComputer software2.23Gail India LtdLtPG Storage And Distribution2.35Patni Computer Systems LtdComputer Software2.28Castrol India LtdLube oils & lubricants2.25Asian Paints (India) LtdPaints & Varnishes2.11Cipla LtdDrug Formulations2.13Ultratech Cement LtdCometics/Soap/Toiletries/Detergents2.07Cipla LtdDrug Formulations1.98Wipro LtdComputer Software1.93NTPC LtdThermal Electricity1.92Jindal Steel & Power LtdIron And Steel1.66Steel Authority Of India LtdPrug Formulations1.26Gujarat Gas Company LtdLtQ Storage & Distribution1.23Dabur India LtdPurg Formulations1.26Gujarat Gas Company LtdLtQ Storage & Distribution1.23Dabur India LtdCosmetics/Soap/Toiletries/Detergents1.66Steel Authority Of India LtdFinished Steel1.66Baj Auto Ltd - New ShsMotorcycles0.98Siemens India LtdCosmetics/Soap/Toiletries/Detergents1.20Hero Honda Motors LtdMinerals0.	, 8	•	0.0.
Oil & Natural Gas Corp LtdPetroleum Oil3.60Bharti Airtel LtdCellular Mobile Phone Service2.97Crompton Greaves LtdMotors & Generators2.91Cadila Healthcare LtdDrug formulations2.66Lupin LtdDrugs & Pharmaceuticals2.55Mphasis LtdComputer software2.23Gail India LtdLPG Storage And Distribution2.35Patni Computer Systems LtdComputer Software2.28Castrol India LtdLube oils & lubricants2.275Asian Paints (India) LtdPaints & Varnishes2.17Cipla LtdDrug Formulations2.13Ultratech Cement LtdComputer Software2.08Maruti Suzuki India LtdPassenger Cars & Multi Utility Vehicles2.07Glaxosmithkline Consumer Healthcare LtdDrug Formulations1.98Wipro LtdComputer Software1.93NTPC LtdThermal Electricity1.92Jindal Steel & Power LtdIron And Steel1.66Steel Authority Of India LtdStorage Batteries1.66Steel Authority Of India LtdDrug Formulations1.23Dabur India LtdCosmetics/Soaps/Toiletries/Detergents1.20Hero Honda Motors LtdMotorcycles1.56Glenmark Pharmaceuticals LtdDrug Formulations1.26Gujarat Gas Company LtdIndustrial Contracts & Turnkey Projects0.98Siemens India LtdSwitching Apparatus0.96Seas Goa LtdMinerals0.91Abtor Tor Of India LtdP			
Bharti Airtel LtdCellular Mobile Phone Service2.97Crompton Greaves LtdMotors & Generators2.91Cadila Healthcare LtdDrugs formulations2.66Lupin LtdDrugs & Pharmaceuticals2.55Mphasis LtdComputer software2.43Gail India LtdLPG Storage And Distribution2.35Patri Computer Systems LtdComputer Software2.28Castrol India LtdLube oils & lubricants2.25Asian Paints (India) LtdPaints & Varnishes2.21Hindustan Unilever LtdCosmetics/Soaps/Toiletries/Detergents2.17Cipla LtdDrug Formulations2.13Ultratech Cement LtdCement2.08Maruti Suzuki India LtdPassenger Cars & Multi Utility Vehicles2.07Glaxosmithkline Consumer Healthcare LtdDrug Formulations1.93NTPC LtdTorn And Steel1.87Dr Reddys Laboratories LtdMotorcycles1.66Steel Authority Of India LtdFinished Steel1.66Steel Authority Of India LtdFinished Steel1.23Daja Auto Ltd - New ShsMotorcycles1.26Gujarat Gas Company LtdLNG Storage & Distribution1.23Dabur India LtdNotorcycles0.98Siemens India LtdSwitching Apparatus0.96Sea Goa LtdMinerals0.91Alstom Projects India LtdPharmaceuticals0.91Container Corp Of India LtdPresport Suitching Apparatus0.96Sea Goa LtdMinerals0.91 <td>,</td> <td></td> <td></td>	,		
Crompton Greaves LtdMotors & Generators2.91Cadila Healthcare LtdDrug formulations2.66Lupin LtdDrugs & Pharmaceuticals2.55Mphasis LtdComputer software2.43Gail India LtdLPG Storage And Distribution2.35Patni Computer Systems LtdComputer Software2.28Castrol India LtdLube oils & lubricants2.25Asian Paints (India) LtdPaints & Varnishes2.11Lindustan Unilever LtdCosmetics/Soaps/Toiletris/Detergents2.17Cipla LtdDrug Formulations2.13Ultratech Cement LtdCement2.08Maruti Suzuki India LtdPassenger Cars & Multi Utility Vehicles2.07Glaxosmithkline Consumer Healthcare LtdDrug Formulations1.98Wipro LtdComputer Software1.93NTPC LtdThermal Electricity1.92Jindal Steel & Power LtdIron And Steel1.67Exide Industries LtdStorage Batteries1.66Bajaj Auto Ltd - New ShsMotorcycles1.20Glaya Garopany LtdLNG Storage & Distribution1.23Dabur India LtdCosmetics/Soaps/Toiletries/Detergents1.20Hero Honda Motors LtdMotorcycles0.96Sea Goa LtdMinerals0.93Divi's Laboratories LtdPharmaceuticals0.91Abstorn Projects India LtdPranceuticals0.91Abstorn Projects India LtdPharmaceuticals0.91Abstorn Projects India LtdPharmaceuticals0.91 <td>•</td> <td></td> <td></td>	•		
Cadila Healthcare LtdDrug formulations2.66Lupin LtdDrugs & Pharmaceuticals2.55Mphasis LtdComputer software2.43Gail India LtdLPG Storage And Distribution2.35Patni Computer Systems LtdComputer Software2.28Castrol India LtdLube oils & lubricants2.25Asian Paints (India) LtdPaints & Varnishes2.21Hindustan Unilever LtdCosmetics/Soaps/Toiletris/Detergents2.13Ultratech Cement LtdDrug Formulations2.13Ultratech Cement LtdCement2.08Maruti Suzuki India LtdPassenger Cars & Multi Utility Vehicles2.07Glaxosmithkline Consumer Healthcare LtdDrug Formulations1.93NTPC LtdThermaal Electricity1.92Jindal Steel & Power LtdIron And Steel1.66Steel Authority Of India LtdFinished Steel1.66Bajaj Auto Ltd - New ShsMotorcycles1.56Glenmark Pharmaceuticals LtdDrug Formulations1.23Dabur India LtdKotorgae & Distribution1.23Dabur India LtdSwitching Apparatus0.96Seas Goa LtdMinerals0.91Alstom Projects India LtdSwitching Apparatus0.96Sea Goa LtdPharmaceuticals0.91Alstom Projects India LtdFransport Services Support Systems0.88United Phosphorus LtdPregration For Oral Or Dental Hygiene0.81Container Corp Of India LtdFransport Services Support Systems0.68 <td< td=""><td></td><td></td><td></td></td<>			
Lupin LtdDrugs & Pharmaceuticals2.55Mphasis LtdComputer software2.43Gail India LtdLPG Storage And Distribution2.35Patni Computer Systems LtdComputer Software2.28Castrol India LtdLube oils & lubricants2.25Asian Paints (India) LtdPaints & Varnishes2.11Hindustan Unilever LtdCosmetics/Soaps/Toiletries/Detergents2.17Cipla LtdDrug Formulations2.13Ultratech Cement LtdCement2.08Maruti Suzuki India LtdPassenger Cars & Multi Utility Vehicles2.07Glaxosmithkline Consumer Healthcare LtdDrug Formulations1.98Wipro LtdComputer Software1.93NTPC LtdThermal Electricity1.92Jindal Steel & Power LtdIron And Steel1.66Steel Authority Of India LtdFinished Steel1.66Steel Authority Of India LtdFinished Steel1.20Gaigart Gas Company LtdLNG Storage & Distribution1.23Dabur India LtdCosmetics/Soaps/Toiletries/Detergents1.20Hero Honda Motors LtdMotorcycles1.05Alstoratories LtdSwitching Apparatus0.96Seas Goa LtdMinerals0.93Divi's Laboratories LtdPrepation For Oral Or Denal Hygiene0.81Container Corp Of India LtdFransport Services Support Systems0.88United Phosphorus LtdPrepation For Oral Or Denal Hygiene0.68Colgater-Palmolive (India) LtdPrepation For Oral Or Denal Hygiene </td <td>•</td> <td></td> <td></td>	•		
Nphasis LtdComputer software2.43Gail India LtdLPG Storage And Distribution2.35Patni Computer Systems LtdComputer Software2.28Castrol India LtdLube oils & lubricants2.25Asian Paints (India) LtdPaints & Varnishes2.21Hindustan Unilever LtdCosmetics/Soaps/Toiletries/Detergents2.17Cipla LtdDrug Formulations2.13Ultratech Cement LtdCement2.08Maruti Suzuki India LtdPassenger Cars & Multi Utility Vehicles2.07Glaxosmithkline Consumer Healthcare LtdDrug Formulations1.98Wipro LtdComputer Software1.93NTPC LtdThermal Electricity1.92Jindal Steel & Power LtdIron And Steel1.66Steel Authority Of India LtdFinished Steel1.66Steel Authority Of India LtdDrug Formulations1.23Dabur India LtdCosmetics/Soaps/Toiletries/Detergents1.20Hero Honda Motors LtdMotorcycles1.20Hero Honda Motors LtdMotorcycles1.20Hero Honda Motors LtdMinerals0.93Divi's Laboratories LtdSwitching Apparatus0.96Sease Goa LtdMinerals0.93Divi's Laboratories LtdPreparation For Oral Or Dental Hygiene0.81Thermax LimitedStearm Boilers0.68Martico LtdPreparation For Oral Or Dental Hygiene0.64Minerals0.930.913.81Divi's Laboratories LtdPreparation For Oral Or D		0	
Gail India LtdLPG Storage And Distribution2.35Patni Computer Systems LtdComputer Software2.28Castrol India LtdLube oils & lubricants2.25Asian Paints (India) LtdPaints & Varnishes2.21Hindustan Unilever LtdCosmetics/Soaps/Toiletries/Detergents2.17Cipla LtdDrug Formulations2.13Ultratech Cement LtdCement2.08Maruti Suzuki India LtdPassenger Cars & Multi Utily Vehicles2.07Glaxosmithkline Consumer Healthcare LtdDrug Formulations1.98Wipro LtdComputer Software1.93NTPC LtdThermal Electricity1.92Jindal Steel & Power LtdIron And Steel1.66Steel Authority Of India LtdFinished Steel1.66Steel Authority Of India LtdFinished Steel1.66Bajaj Auto Ltd - New ShsMotorcycles1.23Dabur India LtdCosmetics/Soaps/Toiletries/Detergents1.20Hero Honda Motors LtdMotorcycles1.05Alstom Projects India LtdIndustria Contracts & Turnkey Projects0.98Siemens India LtdSwitchigg Apparatus0.96Sesa Goa LtdMinerals0.930.91Divi's Laboratories LtdSteargers0.91Able LtdPresparation For Oral Or Dental Hygiene0.88United Phosphorus LtdPresparation For Oral Or Dental Hygiene0.68Minteral Corn Col Of India LtdPresparation For Oral Or Dental Hygiene0.68Mariaco LtdPresparation For Oral O		-	
Patni Computer Systems LtdComputer Software2.28Castrol India LtdLube oils & lubricants2.25Asian Paints (India) LtdPaints & Varnishes2.21Hindustan Unilever LtdCosmetics/Soaps/Toiletriss/Detergents2.13Cipla LtdDrug Formulations2.13Ultratech Cement LtdCement2.08Maruti Suzuki India LtdPassenger Cars & Multi Utility Vehicles2.07Glaxosmithkline Consumer Healthcare LtdDrug Formulations1.93Wipro LtdComputer Software1.93NTPC LtdIron And Steel1.87Dr Reddys Laboratories LtdKandacture Of Pharmaceuticals, Medicinal Chemical1.67Exide Industries LtdStorage Batteries1.66Steel Authority Of India LtdFinished Steel1.56Glenmark Pharmaceuticals LtdDrug Formulations1.26Gujarat Gas Company LtdLNG Storage & Distribution1.23Dabur India LtdSwitching Apparatus0.96Siemens India LtdSwitching Apparatus0.96Siemens India LtdSwitching Apparatus0.91Orstal Laboratories LtdPresparation For Oral Or Denal Hygine0.81Thermax LimitedPresparation For Oral Or Denal Hygine0.81Container Corp Of India LtdPresparation For Oral Or Denal Hygine0.81Churat As Corp Of India LtdPresparation For Oral Or Denal Hygine0.81Driv's Laboratories LtdPresparation For Oral Or Denal Hygine0.81Container Corp Of India LtdPresparation For Or		•	
Castrol India LtdLube oils & lubricants2.25Asian Paints (India) LtdPaints & Varnishes2.21Hindustan Unilever LtdCosmetics/Soaps/Toiletries/Detergents2.17Cipla LtdDrug Formulations2.13Ultratech Cement LtdCement2.08Maruti Suzuki India LtdPassenger Cars & Multi Utility Vehicles2.07Glaxosmithkline Consumer Healthcare LtdDrug Formulations1.98Wipro LtdComputer Software1.93NTPC LtdIron And Steel1.87Dr Reddys Laboratories LtdMarufacture Ot Pamaceaticals, Medicial Chemical1.67Exide Industries LtdStorage Batteries1.66Steel Authority Of India LtdFinished Steel1.66Glayard Gas Company LtdLNG Storage & Distribution1.23Dabur India LtdCosmetics/Soaps/Toiletries/Detergents1.20Hero Honda Motors LtdMotorcycles1.56Alstom Projects India LtdSwitching Apparatus0.96Seas Goa LtdMinerals0.93Divi's Laboratories LtdPreparation For Oral Or Dental Hygiene0.81Thermax LimitedSteel Steel Internetiates, Nee0.68United Phosphorus LtdPreparation For Oral Or Dental Hygiene0.81Thermax LimitedSteam Boilers0.68Marioc LtdPreparation For Oral Or Dental Hygiene0.81Thermax LimitedSteam Boilers0.68Matter LtdDrug Formulations0.51Sum Projects India LtdPreparation For Oral Or Dental Hygie		~	
Asian Paints (India) LtdPaints & Varnishes2.21Hindustan Unilever LtdCosmetics/Soaps/Toiletries/Detergents2.17Cipla LtdDrug Formulations2.13Ultratech Cement LtdCement2.08Maruti Suzuki India LtdPassenger Cars & Multi Utility Vehicles2.07Glaxosmithkline Consumer Healthcare LtdDrug Formulations1.98Wipro LtdComputer Software1.93NTPC LtdThermal Electricity1.92Jindal Steel & Power LtdIron And Steel1.67Exide Industries LtdStorage Batteries1.66Steel Authority Of India LtdFinished Steel1.66Steel Authority Of India LtdFinished Steel1.23Dabur India LtdCosmetics/Soaps/Toiletries/Detergents1.23Dabur India LtdCosmetics/Soaps/Toiletries/Detergents1.20Hero Honda Motors LtdMotorcycles1.05Alsom Projects India LtdSwitching Apparatus0.96Seas Goa LtdMinerals0.93Divi's Laboratories LtdPreparation For Oral Or Dental Hygiene0.81Thermax LimitedSwitchigears0.91Colgater-Palmolive (India) LtdPreparation For Oral Or Dental Hygiene0.81Thermax LimitedSteam Boilers0.68Minerals0.910.510.51Sum Projects India LtdDrug Formulations0.44Bhatat Electricits LtdDrug Pormulations0.44Bhatat Electronics LtdElectronics0.41Cash Bank & Others: Non Inte			
Hindustan Unilever LtdCosmetics/Soaps/Toiletries/Detergents2.17Cipla LtdDrug Formulations2.13Ultratech Cement LtdCement2.08Maruti Suzuki India LtdPassenger Cars & Multi Utility Vehicles2.07Glaxosmithkline Consumer Healthcare LtdDrug Formulations1.98Wipro LtdComputer Software1.93NTPC LtdThermal Electricity1.92Jindal Steel & Power LtdIron And Steel1.67Exide Industries LtdStorage Batteries1.66Steel Authority Of India LtdFinished Steel1.60Bajaj Auto Ltd - New ShsMotorcycles1.23Obabur India LtdDrug Formulations1.28Gujarat Gas Company LtdLNG Storage & Distribution1.23Dabur India LtdCosmetics/Soaps/Toiletries/Detergents1.20Hero Honda Motors LtdMotorcycles1.05Alstom Projects India LtdSwitching Apparatus0.96Siemens India LtdSwitching Apparatus0.93Divi's Laboratories LtdPharmaceuticals0.91ABB LtdSwitchigears0.91Container Corp Of India LtdTransport Services Support Systems0.88United Phosphorus LtdPreparation For Oral Or Dental Hygiene0.68Marico LtdEdible Oils0.510.51Sum Pharmaceutical Industries LtdDrug Formulations0.44Bharat Electronics LtdElectronics0.41Cash Bank & Others: Non Interest Bearing Securities12.71			
Cipla LtdDrug Formulations2.13Ultratech Cement LtdCement2.08Maruti Suzuki India LtdPassenger Cars & Multi Utility Vehicles2.07Glaxosmithkline Consumer Healthcare LtdDrug Formulations1.98Wipro LtdComputer Software1.93NTPC LtdThermal Electricity1.92Jindal Steel & Power LtdIron And Steel1.67Exide Industries LtdStorage Batteries1.66Steel Authority Of India LtdFinished Steel1.56Glenmark Pharmaceuticals LtdDrug Formulations1.26Gujarat Gas Company LtdLNG Storage & Distribution1.23Dabur India LtdCosmetics/Soaps/Toiletries/Detergents1.05Alstom Projects India LtdSwitching Apparatus0.96Sesa Goa LtdMinerals0.91Ontainer Corp Of India LtdPreparation For Oral Or Dental Hygiene0.81Charlen Posphorus LtdPreparation For Oral Or Dental Hygiene0.81Container Corp Of India LtdPreparation For Oral Or Dental Hygiene0.81Charlen Corp Of India LtdDrug Formulations0.51Surichgears0.91Costaites & Surichgears0.68Minerals0.91Tansport Services Support Systems0.88Outside Phosphorus LtdPreparation For Oral Or Dental Hygiene0.81Cherane K & Others - Non Interest Bearing Securities0.41Cash Bank & Others - Non Interest Bearing Securities0.21Cash Bank & Others (Non Interest Bearing Securities12.710.410.41<			
Ultratech Cement LtdCement2.08Maruti Suzuki India LtdPassenger Cars & Multi Utility Vehicles2.07Glaxosmithkline Consumer Healthcare LtdDrug Formulations1.98Wipro LtdComputer Software1.93NTPC LtdThermal Electricity1.92Jindal Steel & Power LtdIron And Steel1.87Dr Reddys Laboratories LtdManufacture Of Pharmaceuticals, Medicinal Chemical1.67Exide Industries LtdStorage Batteries1.66Steel Authority Of India LtdFinished Steel1.56Glemark Pharmaceuticals LtdDrug Formulations1.26Gujarat Gas Company LtdLNG Storage & Distribution1.23Dabur India LtdCosmetics/Soaps/Toiletries/Detergents1.05Alstom Projects India LtdMotorcycles0.98Siemens India LtdSwitching Apparatus0.96Sesa Goa LtdMinerals0.91Ontainer Corp Of India LtdPreparation For Oral Or Dental Hygine0.81Childer Phosphorus LtdPreparation For Oral Or Dental Hygine0.81Chemark Chorp Of India LtdPreparation For Oral Or Dental Hygine0.68Minerals0.91Solater Astronales, Nee0.81Colgate-Palmolive (India) LtdPreparation For Oral Or Dental Hygine0.61Thermax LimitedSteam Boilers0.680.61Marico LtdEdible Oils0.510.51Sun Pharmaceutical Industries LtdDrug Formulations0.44Bharat Electronics LtdElectronics0.44 <td></td> <td></td> <td></td>			
Maruti Suzuki India Ltd Passenger Cars & Multi Utility Vehicles 2.07 Glaxosmithkline Consumer Healthcare Ltd Drug Formulations 1.98 Wipro Ltd Computer Software 1.93 NTPC Ltd Thermal Electricity 1.92 Jindal Steel & Power Ltd Iron And Steel 1.87 Dr Reddys Laboratories Ltd Marufacture Of Pharmaceuticals, Medicinal Chemical 1.67 Exide Industries Ltd Storage Batteries 1.66 Steal Authority Of India Ltd Finished Steel 1.66 Glamark Pharmaceuticals Ltd Drug Formulations 1.26 Gujarat Gas Company Ltd LNG Storage & Distribution 1.23 Dabur India Ltd Cosmetics/Soaps/Toiletries/Detergents 1.20 Hero Honda Motors Ltd Motorcycles 1.05 Alstom Projects India Ltd Industrial Contracts & Turnkey Projects 0.98 Siemens India Ltd Switching Apparatus 0.96 Sesa Goa Ltd Minerals 0.93 Divi's Laboratories Ltd Preparation For Oral Or Dental Hygiene 0.81 Container Corp Of India Ltd Preparation For Oral Or	- Province	0	
Glaxostithkline Consumer Healthcare LtdDrug Formulations1.98Wipro LtdComputer Software1.93NTPC LtdThermal Electricity1.92Jindal Steel & Power LtdIron And Steel1.87Dr Reddys Laboratories LtdMandacture Of Mamacoatcals, Medicinal Chemical1.66Exide Industries LtdStorage Batteries1.66Steel Authority Of India LtdFinished Steel1.66Bajaj Auto Ltd - New ShsMotorcycles1.23Glunark Pharmaceuticals LtdDrug Formulations1.23Dabur India LtdCosmetics/Soaps/Toiletries/Detergents1.20Hero Honda Motors LtdMotorcycles1.05Alstom Projects India LtdIndustrial Contracts & Turnkey Projects0.98Siemens India LtdSwitching Apparatus0.96Sesa Goa LtdMinerals0.93Divi's Laboratories LtdPreparation For Oral or Dental Hygiene0.81Colgater Palmolive (India) LtdPreparation For Oral or Dental Hygiene0.81Thermax LimitedSteam Boilers0.680.68Marico LtdEdible Oils0.510.51Sun Pharmaceutical Industrial Electronics0.440.44Bharat Electronics LtdElectronics0.41Cash Bank & Others: Non Interest Bearing Securities12.71Cash Bank & Others: Non Interest Bearing Securities12.71		Cement	2.08
Wipro LtdComputer Software1.93NTPC LtdThermal Electricity1.92Jindal Steel & Power LtdIron And Steel1.87Dr Reddys Laboratories LtdMandacure Of Pharmaceucials, Medicial Chemical1.67Exide Industries LtdStorage Batteries1.66Steel Authority Of India LtdFinished Steel1.60Bajaj Auto Ltd - New ShsMotorcycles1.26Gujarat Gas Company LtdLNG Storage & Distribution1.23Dabur India LtdCosmetics/Soaps/Toiletries/Detergents1.20Hero Honda Motors LtdMotorcycles1.05Alstom Projects India LtdSwitching Apparatus0.96Sesa Goa LtdMinerals0.93Divi's Laboratories LtdPharmaceuticals0.91ABB LtdSwitchgears0.91Container Corp Of India LtdPreparation For Oral Or Dental Hygiene0.88United Phosphorus LtdPreparation For Oral Or Dental Hygiene0.68Marico LtdEdible Oils0.510.51Sur Pharmaceutical Industries LtdDrug Formulations0.44Bharat Electronics LtdPregormulations0.44Bharat Electronics LtdElectronics0.41Cash Bank & Others: Non Interest Bearing Securities12.71Cash Bank & Others: Non Interest Bearing Securities12.71		,	
NTPC LtdThermal Electricity1.92Jindal Steel & Power LtdIron And Steel1.87Dr Reddys Laboratories LtdManufacture Of Marmaceuticals, Medicinal Chemical1.67Exide Industries LtdStorage Batteries1.66Steel Authority Of India LtdFinished Steel1.60Bajaj Auto Ltd - New ShsMotorcycles1.56Glenmark Pharmaceuticals LtdDrug Formulations1.23Dabur India LtdCosmetics/Soaps/Toiletries/Detergents1.20Hero Honda Motors LtdIndustrial Contracts & Turnkey Projects0.98Siemens India LtdSwitching Apparatus0.96Sesa Goa LtdMinerals0.91Dhivi's Laboratories LtdPharmaceuticals0.91Container Corp Of India LtdSwitchige ars0.88United Phosphorus LtdPesticides & Pesticide Intermediates, Nec0.81Colgate-Palmolive (India) LtdPreparation For Oral Or Dental Hygiene0.81Colgate-Palmolive (India) LtdDrug Formulations0.44Bharat Electronics LtdDrug Formulations0.44Bharat Electronics LtdElectronics0.41Cash Bank & Others: Non Interest Bearing Securities0.271	Glaxosmithkline Consumer Healthcare Ltd	Drug Formulations	1.98
Jindal Steel & Power LtdIron And Steel1.87Dr Reddys Laboratories LtdManufacture Of Pharmaceuticals, Medicinal Chemical1.67Exide Industries LtdStorage Batteries1.66Steel Authority Of India LtdFinished Steel1.60Bajaj Auto Ltd - New ShsMotorcycles1.56Glenmark Pharmaceuticals LtdDrug Formulations1.26Gujarat Gas Company LtdLNG Storage & Distribution1.23Dabur India LtdCosmetics/Soaps/Toiletries/Detergents1.20Hero Honda Motors LtdMotorcycles1.05Alstom Projects India LtdSwitching Apparatus0.96Sesa Goa LtdMinerals0.93Divi's Laboratories LtdPharmaceuticals0.91Container Corp Of India LtdPreparation For Oral Or Dental Hygiene0.81Chigae-Palmolive (India) LtdPreparation For Oral Or Dental Hygiene0.81Thermax LimitedSteam Boilers0.68Marco LtdEdible Oils0.51Sun Pharmaceutical Industries LtdDrug Formulations0.44Bharat Electronics LtdElectronics0.41Cash Bank & Others: Non Interest Bearing Securities12.710.41	Wipro Ltd		1.93
Dr Reddys Laboratories LtdMuredacture Of Pharmaceuticals, Medicinal Chemical1.67Exide Industries LtdStorage Batteries1.66Steel Authority Of India LtdFinished Steel1.60Bajaj Auto Ltd - New ShsMotorcycles1.56Glemark Pharmaceuticals LtdDrug Formulations1.23Dabur India LtdCosmetics/Soaps/Toiletries/Detergents1.20Hero Honda Motors LtdMotorcycles1.05Alstom Projects India LtdSwitching Apparatus0.96Sesa Goa LtdMinerals0.93Divi's Laboratories LtdPharmaceuticals0.91Colgater Phosphorus LtdPesticides & Pesticide Intermediates, Nec0.81United Phosphorus LtdPreparation For Oral Or Dental Hygiene0.81Thermax LimitedSteam Boilers0.68Marico LtdEdible Oils0.51Sun Pharmaceutical Industries LtdDrug Formulations0.44Bharat Electronics LtdElectronics0.41Cash Bank & Others: Non Interest Bearing Securities0.210.41	NTPC Ltd	Thermal Electricity	1.92
Exide Industries LtdStorage Batteries1.66Steel Authority Of India LtdFinished Steel1.60Bajaj Auto Ltd - New ShsMotorcycles1.56Glenmark Pharmaceuticals LtdDrug Formulations1.23Dabur India LtdLNG Storage & Distribution1.23Dabur India LtdCosmetics/Soaps/Toiletries/Detergents1.20Hero Honda Motors LtdMotorcycles1.05Alstom Projects India LtdIndustrial Contracts & Turnkey Projects0.98Siemens India LtdSwitching Apparatus0.96Sesa Goa LtdMinerals0.93Divi's Laboratories LtdPharmaceuticals0.91Container Corp Of India LtdTransport Services Support Systems0.88United Phosphorus LtdPreparation For Oral Or Dental Hygiene0.81Thermax LimitedSteam Boilers0.68Marico LtdEdible Oils0.51Sun Pharmaceutical Industris LtdDrug Formulations0.44Bharat Electronics LtdElectronics0.41Cash Bank & Others: Non Interest Bearing Securities12.71		Iron And Steel	1.87
Steel Authority Of India LtdFinished Steel1.60Bajaj Auto Ltd - New ShsMotorcycles1.56Glenmark Pharmaceuticals LtdDrug Formulations1.26Gujarat Gas Company LtdLNG Storage & Distribution1.23Dabur India LtdCosmetics/Soaps/Toiletries/Detergents1.20Hero Honda Motors LtdMotorcycles1.05Alstom Projects India LtdIndustrial Contracts & Turnkey Projects0.98Siemens India LtdSwitching Apparatus0.96Sesa Goa LtdMinerals0.93Divi's Laboratories LtdPharmaceuticals0.91ABB LtdSwitchgears0.91Container Corp Of India LtdTransport Services Support Systems0.88United Phosphorus LtdPreparation For Oral Or Dental Hygiene0.68Colgate-Palmolive (India) LtdPreparation For Oral Or Dental Hygiene0.68Marico LtdEdible Oils0.510.51Sun Pharmaceutical Industries LtdDrug Formulations0.44Bharat Electronics LtdElectronics0.41Cash Bank & Others: Non Interest Bearing Securities12.71	Dr Reddys Laboratories Ltd	Manufacture Of Pharmaceuticals, Medicinal Chemical	1.67
Bajaj Auto Ltd - New ShsMotorcycles1.56Glenmark Pharmaceuticals LtdDrug Formulations1.26Gujarat Gas Company LtdLNG Storage & Distribution1.23Dabur India LtdCosmetics/Soaps/Toiletries/Detergents1.20Hero Honda Motors LtdMotorcycles1.05Alstom Projects India LtdIndustrial Contracts & Turnkey Projects0.98Siemens India LtdSwitching Apparatus0.96Sesa Goa LtdMinerals0.91Divi's Laboratories LtdPharmaceuticals0.91Container Corp Of India LtdSwitchigears0.88United Phosphorus LtdPesitcides & Pesitcide Intermediates, Nec0.81Colgate-Palmolive (India) LtdPreparation For Oral Or Dental Hygiene0.68Marcio LtdEdible Oils0.510.51Sun Pharmaceutical Industries LtdDrug Formulations0.44Bharat Electronics0.41Electronics0.41Cash Bank & Others: Non Interest Bearing Securities12.7112.71	Exide Industries Ltd	Storage Batteries	1.66
Clemmark Pharmaceuticals LtdDrug Formulations1.26Gujarat Gas Company LtdLNG Storage & Distribution1.23Dabur India LtdCosmetics/Soaps/Toiletries/Detergents1.20Hero Honda Motors LtdMotorcycles1.05Alstom Projects India LtdIndustrial Contracts & Turnkey Projects0.98Siemens India LtdSwitching Apparatus0.96Sesa Goa LtdMinerals0.91Divi's Laboratories LtdPharmaceuticals0.91Container Corp Of India LtdSwitchigears0.88United Phosphorus LtdPesticides & Pesticide Intermediates, Nec0.81Colgate-Palmolive (India) LtdPreparation For Oral Or Dental Hygiene0.68Marcio LtdEdible Oils0.510.51Sun Pharmaceutical Industries LtdDrug Formulations0.44Bharat Electronics LtdElectronics0.41Cash Bank & Others: Non Interest Bearing Securities12.71	Steel Authority Of India Ltd	Finished Steel	1.60
Gujarat Gas Company Ltd LNG Storage & Distribution 1.23 Dabur India Ltd Cosmetics/Soaps/Toiletries/Detergents 1.20 Hero Honda Motors Ltd Motorcycles 1.05 Alstom Projects India Ltd Industrial Contracts & Turnkey Projects 0.98 Siemens India Ltd Switching Apparatus 0.96 Sesa Goa Ltd Minerals 0.93 Divi's Laboratories Ltd Pharmaceuticals 0.91 ABB Ltd Switchgears 0.91 Container Corp Of India Ltd Preparation For Oral Or Dental Hygiene 0.81 United Phosphorus Ltd Preparation For Oral Or Dental Hygiene 0.81 Thermax Limited Steam Boilers 0.68 Marico Ltd Edible Oils 0.51 Sun Pharmaceutical Industries Ltd Drug Formulations 0.44 Bharat Electronics Ltd Electronics 0.41 Cash Bank & Others: Non Interest Bearing Securities 12.71 12.71	Bajaj Auto Ltd - New Shs	Motorcycles	1.56
Dabur India Ltd Cosmetics/Soaps/Toiletries/Detergents 1.20 Hero Honda Motors Ltd Motorcycles 1.05 Alstom Projects India Ltd Industrial Contracts & Turnkey Projects 0.98 Siemens India Ltd Switching Apparatus 0.96 Sesa Goa Ltd Minerals 0.93 Divi's Laboratories Ltd Pharmaceuticals 0.91 ABB Ltd Switchgears 0.91 Colgate-Palmolive (India) Ltd Preparation For Oral Or Dental Hygiene 0.81 Thermax Limited Steam Boilers 0.68 Marico Ltd Edible Oils 0.51 Sun Pharmaceutical Industrise Ltd Drug Formulations 0.44 Bharat Electronics Ltd Electronics 0.41 Cash Bank & Others: Non Interest Bearing Securities 12.71 12.71	Glenmark Pharmaceuticals Ltd	Drug Formulations	1.26
Hero Honda Motors Ltd Motorcycles 1.05 Alstom Projects India Ltd Industrial Contracts & Turnkey Projects 0.98 Siemens India Ltd Switching Apparatus 0.96 Sesa Goa Ltd Minerals 0.93 Divi's Laboratories Ltd Pharmaceuticals 0.91 ABB Ltd Switchiggars 0.91 Container Corp Of India Ltd Transport Services Support Systems 0.88 United Phosphorus Ltd Pesticides & Pesticide Intermediates, Nec 0.81 Colgate-Palmolive (India) Ltd Preparation For Oral Or Dental Hygiene 0.81 Thermax Limited Steam Boilers 0.68 Mairio Ltd Drug Formulations 0.44 Bharat Electronics Ltd Electronics 0.41 Cash Bank & Others · Non Interest Bearing Securities 12.71	Gujarat Gas Company Ltd	LNG Storage & Distribution	1.23
Alstom Projects India Ltd Industrial Contracts & Turnkey Projects 0.98 Siemens India Ltd Switching Apparatus 0.96 Seas Goa Ltd Minerals 0.93 Divi's Laboratories Ltd Pharmaceuticals 0.91 ABB Ltd Switchigears 0.91 Container Corp Of India Ltd Transport Services Support Systems 0.88 United Phosphorus Ltd Pesticides & Pesticide Intermediates, Nec 0.81 Colgate-Palmolive (India) Ltd Preparation For Oral Or Dental Hygiene 0.81 Thermax Limited Steam Boilers 0.68 Marico Ltd Drug Formulations 0.44 Bharat Electronics Ltd Electronics 0.41 Cash Bank & Others: Non Interest Bearing Securities 12.71	Dabur India Ltd	Cosmetics/Soaps/Toiletries/Detergents	1.20
Siemens India Ltd Switching Apparatus 0.96 Sesa Goa Ltd Minerals 0.93 Divi's Laboratories Ltd Pharmaceuticals 0.91 ABB Ltd Switchgears 0.91 Container Corp Of India Ltd Transport Services Support Systems 0.88 United Phosphorus Ltd Pesticides & Pesticide Intermediates, Nec 0.81 Colgate-Palmolive (India) Ltd Preparation For Oral Or Dental Hygiene 0.81 Thermax Limited Steam Boilers 0.68 Marico Ltd Edible Oils 0.51 Sun Pharmaceutical Industries Ltd Drug Formulations 0.44 Bharat Electronics 0.41 Cash Bank & Others: Non Interest Bearing Securities 12.71	Hero Honda Motors Ltd	Motorcycles	1.05
Sesa Goa Ltd Minerals 0.93 Divi's Laboratories Ltd Pharmaceuticals 0.91 ABB Ltd Switchgears 0.91 Container Corp Of India Ltd Transport Services Support Systems 0.88 United Phosphorus Ltd Pesticides & Pesticide Intermediates, Nec 0.81 Colgate-Palmolive (India) Ltd Preparation For Oral Or Dental Hygiene 0.81 Thermax Limited Steam Boilers 0.68 Marico Ltd Edible Oils 0.51 Sun Pharmaceutical Industries Ltd Drug Formulations 0.44 Bharat Electronics Ltd Electronics 0.41 Cash Bank & Others: Non Interest Bearing Securities 12.71	Alstom Projects India Ltd	Industrial Contracts & Turnkey Projects	0.98
Divi's Laboratories Ltd Pharmaceuticals 0.91 ABB Ltd Switchgears 0.91 Container Corp Of India Ltd Transport Services Support Systems 0.88 United Phosphorus Ltd Pesticides & Pesticide Intermediates, Nec 0.81 Colgate-Palmolive (India) Ltd Preparation For Oral Or Dental Hygiene 0.68 Thermax Limited Steam Boilers 0.68 Marico Ltd Edible Oils 0.51 Sun Pharmaceutical Industries Ltd Drug Formulations 0.44 Bharat Electronics 0.41 Cash Bank & Others: Non Interest Bearing Securities 12.71	Siemens India Ltd	Switching Apparatus	0.96
ABB Ltd Switchgears 0.91 Container Corp Of India Ltd Transport Services Support Systems 0.88 United Phosphorus Ltd Pesticides & Pesticide Intermediates, Nec 0.81 Colgate-Palmolive (India) Ltd Preparation For Oral Or Dental Hygiene 0.81 Thermax Limited Steam Boilers 0.68 Marico Ltd Edible Oils 0.51 Sun Pharmaceutical Industries Ltd Drug Formulations 0.41 Bharat Electronics Ltd Electronics 0.41 Cash Bank & Others - Non Interest Bearing Securities 12.71	Sesa Goa Ltd	Minerals	0.93
ABB Ltd Switchgears 0.91 Container Corp Of India Ltd Transport Services Support Systems 0.88 United Phosphorus Ltd Pesticides & Pesticide Intermediates, Nec 0.81 Colgate-Palmolive (India) Ltd Preparation For Oral Or Dental Hygiene 0.81 Thermax Limited Steam Boilers 0.68 Marico Ltd Edible Oils 0.51 Sun Pharmaceutical Industries Ltd Drug Formulations 0.41 Bharat Electronics Ltd Electronics 0.41 Cash Bank & Others - Non Interest Bearing Securities 12.71	Divi's Laboratories Ltd	Pharmaceuticals	0.91
Container Corp Of India Ltd Transport Services Support Systems 0.88 United Phosphorus Ltd Pesticides & Pesticide Intermediates, Nec 0.81 Colgate-Palmolive (India) Ltd Preparation For Oral Or Dental Hygiene 0.81 Thermax Limited Steam Boilers 0.68 Marico Ltd Edible Oils 0.51 Sun Pharmaceutical Industries Ltd Drug Formulations 0.44 Bharat Electronics 0.41 Cash Bank & Others - Non Interest Bearing Securities 12.71	ABB Ltd		0.91
United Phosphorus Ltd Pesticides & Pesticide Intermediates, Nec 0.81 Colgate-Palmolive (India) Ltd Preparation For Oral Or Dental Hygiene 0.81 Thermax Limited Steam Boilers 0.68 Marico Ltd Edible Oils 0.51 Sun Pharmaceutical Industries Ltd Drug Formulations 0.44 Bharat Electronics Ltd Electronics 0.41 Cash Bank & Others - Non Interest Bearing Securities 12.71	Container Corp Of India Ltd	Transport Services Support Systems	0.88
Colgate-Palmolive (India) Ltd Preparation For Oral Or Dental Hygiene 0.81 Thermax Limited Steam Boilers 0.68 Marico Ltd Edible Oils 0.51 Sun Pharmaceutical Industries Ltd Drug Formulations 0.44 Bharat Electronics 0.41 Cash Bank & Others - Non Interest Bearing Securities 12.71	· ·		0.81
Thermax Limited Steam Boilers 0.68 Marico Ltd Edible Oils 0.51 Sun Pharmaceutical Industries Ltd Drug Formulations 0.44 Bharat Electronics 0.41 Cash Bank & Others - Non Interest Bearing Securities 12.71 Cash Bank & Others(Non Interest Bearing Securities) 12.71 12.71			0.81
Marico Ltd Edible Oils 0.51 Sun Pharmaceutical Industries Ltd Drug Formulations 0.44 Bharat Electronics Ltd Electronics 0.41 Cash Bank & Others - Non Interest Bearing Securities 12.71			0.68
Sun Pharmaceutical Industries Ltd Drug Formulations 0.44 Bharat Electronics Ltd Electronics 0.41 Cash Bank & Others - Non Interest Bearing Securities 12.71 Cash Bank & Others(Non Interest Bearing Securities) 12.71			
Bharat Electronics Ltd Electronics 0.41 Cash Bank & Others - Non Interest Bearing Securities 12.71 Cash Bank & Others(Non Interest Bearing Securities) 12.71			
Cash Bank & Others - Non Interest Bearing Securities 12.71 Cash Bank & Others(Non Interest Bearing Securities) 12.71			
Cash Bank & Others(Non Interest Bearing Securities) 12.71			
	Net Assets		100.00

Equity	87.29
Cash, Bank and Others - Non Interest Bearing Securities	12.71
NET ASSETS	100.00

% to NAV

ASSET ALLOCATION

SECT	OR	STE	RAT	ΈG	(

Sector	% to NAV
Computer software	13.28
Refinery	8.58
Drug Formulations	8.47
Industrial Contracts & Turnkey Projects	6.29
Prime Movers	3.95
Petroleum Oil	3.60
Cosmetics/Soaps/Toiletries/Detergents	3.37
Cellular Mobile Phone Service	2.97
Motors & Generators	2.91
Motorcycles	2.61
Drugs & Pharmaceuticals	2.55
LPG Storage And Distribution	2.35
Lube oils & lubricants	2.25
Paints & Varnishes	2.21
Cement	2.08
Passenger Cars & Multi Utility Vehicles	2.07
Thermal Electricity	1.92
Iron And Steel	1.87
Manufacture Of Pharmaceuticals, Medicinal Chemica	l 1.67
Storage Batteries	1.66
Finished Steel	1.60
LNG Storage & Distribution	1.23
Switching Apparatus	0.96
Minerals	0.93
Pharmaceuticals	0.91
Switchgears	0.91
Transport Services Support Systems	0.88
Pesticides & Pesticide Intermediates, Nec	0.81
Preparation For Oral Or Dental Hygiene	0.81
Steam Boilers	0.68
Edible Oils	0.51
Electronics	0.41
Cash Bank & Others(Non Interest Bearing Securities)	12.71
Total	100.00

SECTOR-WISE BREAK-UP



110% Capital Guarantee Fund

ASSET ALLOCATION

52.61%

Cash Bank & Others

ر 38.70%

Investment Report January, 2010

Investment Objective: The key objective of the fund is to provide steady returns to the policyholder with the assurance of protecting the capital at least 110% of the capital.

NAV Calculation: Daily

Tax Benefits: Premiums paid under this plan are eligible for tax benefits under Section 80C of the Income Tax Act, 1961. Also, any sum received under this plan is exempt from tax under Section 10(10D) of the Income Tax Act, 1961 and are subject to amendments made therein from time to time.

Fund Manager: Mr. Saravana Kumar

PERFORMANCE - 110% CAPITAL GUARANTEE FUND (NAV [in Rs.] as on 29-Jan-10 is 10.7000)

PERIOD	DATE	NAV	NAV Change	INDEX Change
Last 1 Month	31-Dec-09	10.7280	-0.26%	-0.44%
Last 3 Months	30-Oct-09	10.6470	0.50%	2.03%
Last 6 Months	31-Jul-09	10.5810	1.12%	2.57%
Last 1 Year	30-Jan-09	10.1100	5.84%	14.46%
Since Inception	10-Nov-08	10.0000	5.71%	14.54%

Note: The investment income and prices may go down as well as up. "Since Inception" period returns are calculated as per CAGR.

Equity8.69Reliance Industries LtdRefinery0.83Infosys Technologies LtdComputer Software0.62ICICI Bank LtdBanking Services0.52ITC LtdCigarettes0.44HDFC BankBanking Services0.41Larsen And Toubro LtdIndustrial Contracts & Turnkey Projects0.40Oil & Natural Gas Corp LtdPetroleum Oil0.36Bharti Airtel LtdCellular Mobile Phone Service0.31Bharta Heavy Electricals LtdPrime Movers0.32Tata Steel LtdFinished Steel0.31HDFC LtdHousing Finance Services0.28Sterlite Industries (India) LtdCopper & Copper Products0.28Axis Bank LtdBanking Services0.26Hindustan Unilever LtdCosmetics/Soap/Toiletties/Detergents0.22Wipro LtdComputer Software0.22Mahindra And Mahindra LtdUtility Vehicles Including Jeeps0.20Grasim Industries LtdThermal Electricity0.15NTPC LtdThermal Electricity0.15NTPC LtdThermal Electricity0.15Aditya Birla Nuvo LtdWeaving, Manufacturing Of Man-Made Filer0.14Jaindal Steel & Power Co LtdThermal Electricity0.14Jaindal Steel & Absociates LtdConstruction Of Rads, Bridges, Tunnels Etc.0.14Jindal Steel & Power Co LtdThermal Electricity0.15Aditya Birla Nuvo LtdWeaving, Manufacturing Of Man-Made Filer0.14Jindal Steel & Power Co LtdT	PORTFOLIO		
Reliance Industries LtdRefinery0.83Infosys Technologies LtdComputer Software0.62ICIC LtdBanking Services0.52ITC LtdCigarettes0.44HDFC BankBanking Services0.41Larsen And Toubro LtdIndustrial Contracts & Tumkey Projects0.40Oil & Natural Gas Corp LtdPetroleum Oil0.36Bharti Airtel LtdCellular Mobile Phone Service0.36State Bank Of IndiaBanking Services0.31Bharta Heavy Electricals LtdPrime Movers0.32Tata Steel LtdFinished Steel0.31HDFC LtdHousing Finance Services0.28Sterlite Industries (India) LtdCopper & Copper Products0.28Axis Bank LtdBanking Services0.22Mindra And Mahindra LtdUtility Vehicles Including Jeeps0.20Grasim Industries LtdCement0.15Tata Power Co LtdThermal Electricity0.15Tata Notors LtdHeavy Commercial Vehicles0.15Tata Motors LtdWeaving, Mandacturing Of Marwake Fiber0.14Reliance InfrastructureThermal Electricity0.15Power Grid Corp Of India LtdWeaving, Mandacturing Of Marwake Fiber0.14Reliance InfrastructureThermal Electricity0.15Power Grid Corp Of India LtdComputer Software0.10Jindal Steel & Power LtdIron And Steel0.13Aditya Birla Nuvo LtdWeaving, Mandacturing Of Marwake Fiber0.14Reliance Infrastructure <th>Instrument</th> <th>Industry</th> <th>% of NAV</th>	Instrument	Industry	% of NAV
Infosys Technologies LtdComputer Software0.62ICICI Bank LtdBanking Services0.52ITC LtdCigarettes0.41HDFC BankBanking Services0.41Larsen And Toubro LtdIndustrial Contracts & Turnkey Projects0.40Oil & Natural Gas Corp LtdPetroleum Oil0.36Bharti Airtel LtdCellular Mobile Phone Service0.34Bharat Heavy Electricals LtdPrime Movers0.32Tata Steel LtdFinished Steel0.31HDFC LtdHousing Finance Services0.28Sterlite Industries (India) LtdCopper & Copper Products0.28Axis Bank LtdBanking Services0.22Wipro LtdComputer Software0.22Mahindra LtdComputer Software0.22Mahindra And Mahindra LtdComputer Software0.22Mahindra Norikires LtdCement0.17Steel Authority Of India LtdFinished Steel0.15NTPC LtdThermal Electricity0.15Tata Avoers LtdWeaving Mandactung Of Man-Made Fiber0.14Aditya Birla Nuvo LtdWeaving Mandactung Of Man-Made Fiber0.14Alipa Birla Nuvo LtdIron And Steel0.13ABB LtdSwitchgears0.1011Aditya Birla Nuvo LtdComputer Software0.10Aditya Birla Nuvo LtdIron And Steel0.13ABB LtdComputer Software0.1011Aditya Birla Nuvo LtdFibergars0.11Aditya Birla Nuvo LtdFibergars<	Equity		8.69
ICICI Bank LtdBanking Services0.52ITC LtdCigarettes0.44HDFC BankBanking Services0.41Larsen And Toubro LtdIndustrial Contracts & Turnkey Projects0.40Oil & Natural Gas Corp LtdPetroleum Oil0.36Bharti Airtel LtdCellular Mobile Phone Service0.34Bharta Heavy Electricals LtdPrime Movers0.32Tata Steel LtdFinished Steel0.31HDFC LtdHousing Finance Services0.28Sterlite Industries (India) LtdCopper & Copper Products0.28Axis Bank LtdBanking Services0.22Mipro LtdComputer Software0.22Mahindra And Mahindra LtdUtility Vehicles Including Jeeps0.20Grasim Industries LtdThermal Electricity0.15Tata Motors LtdThermal Electricity0.15Tata Motors LtdHeavy Commercial Vehicles0.15Tata Motors LtdWeaving, Manufacturing Of Man-Mae Fiber0.14Jaiprakash Associates LtdConstruction Of Roads, Bridges, Tunnels Electricity0.14Jaiprakash Associates LtdComputer Software0.10Power Grid Corp Of India LtdHeavy Commercial Vehicles0.14Jaiprakash Associates LtdConstruction Of Roads, Bridges, Tunnels Electricity0.14Jaiprakash Associates LtdConstruction Of Roads, Bridges, Tunnels Electricity0.14Jaiprakash Associates LtdConstruction Of Roads, Bridges, Tunnels Electricity0.14Jaiprakash Associates LtdConstruction Of Roads, Br	Reliance Industries Ltd	Refinery	0.83
ITC LtdCigarettes0.44HDFC BankBanking Services0.41Larsen And Toubro LtdIndustrial Contracts & Turnkey Projects0.40Oil & Natural Gas Corp LtdPetroleum Oil0.36Bharti Airtel LtdCellular Mobile Phone Service0.36State Bank Of IndiaBanking Services0.31Bharta Heavy Electricals LtdPrime Movers0.32Tata Steel LtdFinished Steel0.31HDFC LtdHousing Finance Services0.28Sterlite Industries (India) LtdCopper & Copper Products0.28Axis Bank LtdBanking Services0.26Hindustan Unilever LtdCosmetics/Soaps/Toiletries/Detergents0.22Wipro LtdComputer Software0.22Mahindra And Mahindra LtdUtility Vehicles Including Jeeps0.20Grasim Industries LtdCement0.17Steel Authority Of India LtdFinished Steel0.15NTPC LtdThermal Electricity0.15Tata Notors LtdHeavy Commercial Vehicles0.15Power Co LtdThermal Electricity0.15Jata Motors LtdConstruction (Roads, Bridges, Tunnels Etc.0.14Jaipakash Associates LtdConstruction (Roads, Bridges, Tunnels Etc.0.14Jaipakash Associates LtdComputer Software0.10Heury Dornulations0.100.1011Punjab National BankBanking Services0.10Grait India LtdLPG Storage And Distribution0.10Heury Computer Software0.10 <td>Infosys Technologies Ltd</td> <td>Computer Software</td> <td>0.62</td>	Infosys Technologies Ltd	Computer Software	0.62
HDFC BankBanking Services0.41Larsen And Toubro LtdIndustrial Contracts & Turnkey Projects0.40Oil & Natural Gas Corp LtdPetroleum Oil0.36Bharti Airtel LtdCellular Mobile Phone Service0.36State Bank Of IndiaBanking Services0.31Bharat Heavy Electricals LtdPrime Movers0.32Tata Steel LtdFinished Steel0.31HDFC LtdHousing Finance Services0.28Sterlite Industries (India) LtdCopper & Copper Products0.28Axis Bank LtdBanking Services0.22Wipro LtdCosmetics/Soaps/Toiletries/Detergents0.22Wipro LtdCosmetics/Soaps/Toiletries/Detergents0.22Wipro LtdComputer Software0.22Mahindra And Mahindra LtdUtility Vehicles Including Jeeps0.20Grasim Industries LtdThermal Electricity0.15NTPC LtdThermal Electricity0.15Tata Motors LtdHeavy Commercial Vehicles0.15Power Grid Corp Of India LtdPower Transmission Line Services0.15Power Grid Corp Of India LtdConstruction Of Roads, Bridges, Tunnels Etc.0.14Jaiprakash Associates LtdConstruction Of Roads, Bridges, Tunnels Etc.0.14Jaiprakash Associates LtdComputer Software0.10Gai India LtdLPG Storage And Distribution0.10HCL Technologies LtdConstruction of Roads, Bridges, Tunnels Etc.0.14Jaiprakash Associates LtdDrug Formulations0.09Marut	ICICI Bank Ltd	Banking Services	0.52
Larsen And Toubro LtdIndustrial Contracts & Turnkey Projects0.40Oil & Natural Gas Corp LtdPetroleum Oil0.36Bharti Airtel LtdCellular Mobile Phone Service0.36State Bank Of IndiaBanking Services0.31Bharat Heavy Electricals LtdFinished Steel0.31HDFC LtdHousing Finance Services0.28Sterlite Industries (India) LtdCopper & Copper Products0.28Axis Bank LtdBanking Services0.26Hindustan Unilever LtdCosmetics/Soaps/Toiletries/Detergents0.22Wipro LtdComputer Software0.22Mahindra And Mahindra LtdUtility Vehicles Including Jeeps0.20Grasim Industries LtdCement0.17Steel Authority Of India LtdThermal Electricity0.15Tata Motors LtdThermal Electricity0.15Tata Motors LtdWewing, Manufacting Of Man-Made Fiber0.14Reliance InfrastructureThermal Electricity0.14Jaiprakash Associates LtdConstruction Of Roads, Bridges, Tunnels Etc.0.14Jindal Steel & Power LtdIron And Steel0.13Jaba LtdLPG Storage And Distribution0.10110HCL Technologies LtdConstruction Of Roads, Bridges, Tunnels Etc.0.14Jindal Steel & Power LtdIron And Steel0.13Japiakash Associates LtdConstruction Of Roads, Bridges, Tunnels Etc.0.10HCL Technologies LtdConstruction Of Roads, Bridges, Tunnels Etc.0.10Gail India LtdLPG Storage And	ITC Ltd	Cigarettes	0.44
Oil & Natural Gas Corp LtdPetroleum Oil0.36Bharti Airtel LtdCellular Mobile Phone Service0.36State Bank Of IndiaBanking Services0.34Bharat Heavy Electricals LtdPrime Movers0.32Tata Steel LtdFinished Steel0.31HDFC LtdHousing Finance Services0.28Sterlite Industries (India) LtdCopper & Copper Products0.28Axis Bank LtdBanking Services0.26Hindustan Unilever LtdCosmetics/Soaps/Toiletries/Detergents0.22Wipro LtdComputer Software0.22Grasim Industries LtdCernent0.17Steel Authority Of India LtdFinished Steel0.15Tata Notors LtdThermal Electricity0.15Tata Motors LtdHeavy Commercial Vehicles0.15Power Grid Corp Of India LtdPower Transmission Line Services0.14Reliance InfrastructureThermal Electricity0.14Jaiprakash Associates LtdConstruction Of Roads, Bridges, Tunnels Etc.0.14Jindal Steel & Power LtdIron And Steel0.13Jaiprakash Associates LtdComputer Software0.10Gail India LtdLtG Storage And Distribution0.10HCL Technologies LtdComputer Software0.10Gail India LtdDrug Formulations0.09Maruti Suzuki India LtdDrug Formulations0.09India CtdComputer Software0.10Gail India LtdDrug Formulations0.09National BankBanking Services<	HDFC Bank	Banking Services	0.41
Bharti Airtel LtdCellular Mobile Phone Service0.36State Bank Of IndiaBanking Services0.34Bharat Heavy Electricals LtdPrime Movers0.32Tata Steel LtdFinished Steel0.31HDFC LtdHousing Finance Services0.28Sterlite Industries (India) LtdCopper & Copper Products0.28Axis Bank LtdBanking Services0.26Hindustan Unilever LtdCosmetics/Soaps/Toiletries/Detergents0.22Wipro LtdComputer Software0.22Mahindra And Mahindra LtdUtility Vehicles Including Jeeps0.20Grasim Industries LtdCement0.17Steel Authority Of India LtdFinished Steel0.15NTPC LtdThermal Electricity0.15Power Co LtdThermal Electricity0.15Tata Motors LtdPower Transmission Line Services0.14Reliance InfrastructureThermal Electricity0.14Jaindal Steel & Power LtdIron And Steel0.13Aditya Birla Nuvo LtdVeavird, Manufacturing Of Man-Made Fiber0.14Ipinala Steel & Power LtdIron And Steel0.13Alba LtdDrug Formulations0.100.10Gail India LtdPassenger Cars & Multi Utility Vehicles0.09DIF LtdConstruction Trection and Maintenance of Power0.09National BankBanking Services0.10Gail India LtdPassenger Cars & Multi Utility Vehicles0.09DiF LtdConstruction Trection and Maintenance of Power0.09 </td <td>Larsen And Toubro Ltd</td> <td>Industrial Contracts & Turnkey Projects</td> <td>0.40</td>	Larsen And Toubro Ltd	Industrial Contracts & Turnkey Projects	0.40
State Bank Of IndiaBanking Services0.34Bharat Heavy Electricals LtdPrime Movers0.32Tata Steel LtdFinished Steel0.31HDFC LtdHousing Finance Services0.28Axis Bank LtdBanking Services0.26Hindustries (India) LtdCopper & Copper Products0.22Axis Bank LtdBanking Services0.26Hindustan Unilever LtdCosmetics/Soaps/Toiletries/Detergents0.22Wipro LtdComputer Software0.22Mahindra And Mahindra LtdUtility Vehicles Including Jeeps0.20Grasim Industries LtdCement0.17Steel Authority Of India LtdThermal Electricity0.15NTPC LtdThermal Electricity0.15Tata Power Co LtdThermal Electricity0.15Tata Motors LtdWeaving, Mandacturing Of ManAde Fiber0.14Reliance InfrastructureThermal Electricity0.14Jaiprakash Associates LtdConstruction Of Roads, Bridges, Tunnels Etc.0.14Jaiprakash Associates LtdConstruction Of Roads, Bridges, Tunnels Etc.0.10Gail India LtdLPG Storage And Distribution0.10HCL Technologies LtdConstruction and Maintenance of Power0.09DiF LtdConstruction Tercion and Maintenance of Power0.09Ibit Suzuki India LtdPassenger Cars & Multi Utility Vehicles0.09DiF LtdConstruction Terction and Maintenance of Power0.09Natruti Suzuki India LtdPassenger Cars & Multi Utility Vehicles0.09	Oil & Natural Gas Corp Ltd	Petroleum Oil	0.36
Bharat Heavy Electricals LtdPrime Movers0.32Tata Steel LtdFrinished Steel0.31HDFC LtdHousing Finance Services0.28Sterlite Industries (India) LtdCopper & Copper Products0.28Axis Bank LtdBanking Services0.26Hindustan Unilever LtdCosmetics/Soaps/Toiletries/Detergents0.22Wipro LtdComputer Software0.22Mainidra And Mahindra LtdUtility Vehicles Including Jeeps0.20Grasim Industries LtdCernent0.17Steel Authority Of India LtdThermal Electricity0.15NTPC LtdThermal Electricity0.15Tata Motors LtdHeavy Commercial Vehicles0.15Power Grid Corp Of India LtdWewing, Manufacturing Of Man-Made Fiber0.14Reliance InfrastructureThermal Electricity0.14Jaiprakash Associates LtdConstruction Of Roads, Bridges, Tunnels Etc.0.11Jaiprakash Associates LtdComstruction Of Roads, Bridges, Tunnels Etc.0.10Gail India LtdLPG Storage And Distribution0.10HCL Technologies LtdConstruction Of Roads, Bridges.0.10Guil India LtdLPG Storage And Distribution0.10HCL Technologies LtdConstructions Cern as Auduit Utility Vehicles0.09DLF LtdConstructionsteretion and Maintenance of Power0.09India Oil Corp LtdRefineries0.08Corporate BondsScale0.049.20% Power Grid 2015AAA16.59	Bharti Airtel Ltd	Cellular Mobile Phone Service	0.36
Tata Steel LtdFinished Steel0.31HDFC LtdHousing Finance Services0.28Sterlite Industries (India) LtdCopper & Copper Products0.28Axis Bank LtdBanking Services0.26Hindustan Unilever LtdCosmetics/Soaps/Toiletries/Detergents0.22Wipro LtdComputer Software0.22Mahindra And Mahindra LtdUtility Vehicles Including Jeeps0.20Grasim Industries LtdCement0.17Steel Authority Of India LtdFinished Steel0.15NTPC LtdThermal Electricity0.15Tata Motors LtdHeavy Commercial Vehicles0.15Power Co LtdThermal Electricity0.15Aditya Birla Nuvo LtdWeaving, Manufacturing Of Man-Made Fiber0.14Reliance InfrastructureThermal Electricity0.14Jaiprakash Associates LtdConstruction Of Roads, Bridges, Tunnels Etc.0.14Jindal Steel & Power LtdIron And Steel0.13JaB LtdSwitchgears0.100.10HCL Technologies LtdConstruction Of Roads, Bridges, Tunnels Etc.0.10Gail India LtdLPG Storage And Distribution0.10HCL Technologies LtdConstructions0.09Dirda LtdPassenger Cars & Multi Utility Vehicles0.09IbfLdConstructionstexton and Maintenace of Power0.09India Oil Corp LtdRefineries0.08Corporate BondsSteal0.08Sources0.112AAA16.599.20% Power Grid 2015 <t< td=""><td>State Bank Of India</td><td>Banking Services</td><td>0.34</td></t<>	State Bank Of India	Banking Services	0.34
HDFC LtdHousing Finance Services0.28Sterlite Industries (India) LtdCopper & Copper Products0.28Axis Bank LtdBanking Services0.26Hindustan Unilever LtdCosmetics/Soaps/Toiletries/Detergents0.22Wipro LtdComputer Software0.22Mahindra And Mahindra LtdUtility Vehicles Including Jeeps0.20Grasim Industries LtdCernent0.17Steel Authority Of India LtdFinished Steel0.15NTPC LtdThermal Electricity0.15Tata Power Co LtdThermal Electricity0.15Power Grid Corp Of India LtdPower Transmission Line Services0.15Power Grid Corp Of India LtdWeaving, Manufacturing Of Man-Made Fiber0.14Reliance InfrastructureThermal Electricity0.14Jindal Steel & Power LtdIron And Steel0.11Jindal Steel & Power LtdIron And Steel0.10Gail India LtdLPG Storage And Distribution0.10Gial India LtdPorug Formulations0.09Maruti Suzuki India LtdPrassenger Cars & Multi Utility Vehicles0.09DLF LtdConstruction/Irection and Maintenance of Power0.09Indian Oil Corp LtdRefineries0.08Corporate BondsS2.619.40% bliffastructure 2012AAA16.599.20% Power Grid 2015AAA8.60	Bharat Heavy Electricals Ltd	Prime Movers	0.32
Sterlite Industries (India) LtdCopper & Copper Products0.28Axis Bank LtdBanking Services0.26Hindustan Unilever LtdCosmetics/Soaps/Toiletries/Detergents0.22Wipro LtdComputer Software0.22Mahindra And Mahindra LtdComputer Software0.22Mahindra And Mahindra LtdComputer Software0.20Grasim Industries LtdCement0.17Steel Authority Of India LtdFinished Steel0.15NTPC LtdThermal Electricity0.15Tata Power Co LtdThermal Electricity0.15Tata Motors LtdPower Transmission Line Services0.11Power Grid Corp Of India LtdWeaving, Manufacturing Of Man-Made Fiber0.14Reliance InfrastructureThermal Electricity0.14Jindal Steel & Power LtdIron And Steel0.13AdBt LtdSwitchgears0.11Punjab National BankBanking Services0.10Gial India LtdLPG Storage And Distribution0.10Guard LtdDrug Formulations0.09Maruti Suzuki India LtdPassenger Cars & Multi Utility Vehicles0.09DLF LtdConstruction/Erection and Maintenance of Power0.09Indian Oil Corp LtdRefineries0.08Corporate Boods52.619.40% buffer Sturducture 2012AAA16.599.20% Power Grid 2015AAA8.60	Tata Steel Ltd	Finished Steel	0.31
Axis Bank LtdBanking Services0.26Hindustan Unilever LtdCosmetics/Soaps/Toiletries/Detergents0.22Wipro LtdComputer Software0.22Mahindra And Mahindra LtdUtility Vehicles Including Jeeps0.20Grasim Industries LtdCement0.17Steel Authority Of India LtdFinished Steel0.15NTPC LtdThermal Electricity0.15Tata Power Co LtdThermal Electricity0.15Tata Motors LtdWeaving, Mandacturing Of ManMade Fiber0.14Reliance InfrastructureThermal Electricity0.14Jaiprakash Associates LtdConstruction Of Roads, Bridges, Tunnels Etc.0.14Jaiprakash Associates LtdConstruction Of Roads, Bridges, Tunnels Etc.0.11Jaiprakash Associates LtdLoronstructor Of Roads, Bridges, Tunnels Etc.0.10Gail India LtdLPG Storage And Distribution0.10Gail India LtdDrug Formulations0.09Maruti Suzuki India LtdPassenger Cars & Multi Utility Vehicles0.09DLF LtdConstruction/Terction and Maintenance of Power0.09Indian Oil Corp LtdRefineries0.08Corporate BondsScelet52.619.20% Power Grid 2015AAA8.60	HDFC Ltd	Housing Finance Services	0.28
Hindustan Unilever LtdCosmetics/Soaps/Toiletries/Detergents0.22Wipro LtdComputer Software0.22Mahindra And Mahindra LtdUtility Vehicles Including Jeeps0.20Grasim Industries LtdCernent0.17Steel Authority Of India LtdFinished Steel0.15NTPC LtdThermal Electricity0.15Tata Power Co LtdThermal Electricity0.15Tata Motors LtdHeavy Commercial Vehicles0.15Power Grid Corp Of India LtdWeaving, Manufacturing Of Man-Made Fiber0.14Reliance InfrastructureThermal Electricity0.14Jaiprakash Associates LtdConstruction Of Roads, Bridges, Tunnels Etc.0.11Jindal Steel & Power LtdIron And Steel0.11Jindal Steel & Power LtdElectricity0.11Jindal Steel & Power LtdElectricity0.10Gail India LtdLPG Storage And Distribution0.10HCL Technologies LtdConstructor/Formulations0.09DLF LtdConstructor/Freeton and Maintenance of Power0.09DLF LtdConstructor/Freeton and Maintenance of Power0.09India Oil Corp LtdRefineries0.08Corporate BondsSca.6152.619.20% Power Grid 2015AAA16.599.20% Power Grid 2015AAA8.60	Sterlite Industries (India) Ltd	Copper & Copper Products	0.28
Wipro LtdComputer Software0.22Mahindra And Mahindra LtdUtility Vehicles Including Jeeps0.20Grasim Industries LtdCement0.17Steel Authority Of India LtdFinished Steel0.15NTPC LtdThermal Electricity0.15Tata Power Co LtdThermal Electricity0.15Tata Motors LtdHeavy Commercial Vehicles0.15Power Grid Corp Of India LtdPower Transmission Line Services0.15Aditya Birla Nuvo LtdWeaving, Manufacturing Of Man-Made Fiber0.14Reliance InfrastructureThermal Electricity0.14Jaiprakash Associates LtdConstruction Of Roads, Bridges, Tunnels Etc.0.11Jindal Steel & Power LtdIron And Steel0.13ABB LtdSwitchgears0.10Gail India LtdLPG Storage And Distribution0.10HCL Technologies LtdConstructor/Storage0.10Sun Pharmaceutical Industries LtdDrug Formulations0.09DLF LtdConstructor/Ection and Maintenance of Power0.09IDLF LtdConstructor/Ection and Maintenance of Power0.09India Oil Corp LtdRefineries0.08Corporate Bonds52.619.45% LIC Housing 2012AAA16.599.20% Power Grid 2015AAA8.60	Axis Bank Ltd	Banking Services	0.26
Mahindra And Mahindra LtdUtility Vehicles Including Jeeps0.20Grasim Industries LtdCement0.17Steel Authority Of India LtdFinished Steel0.15NTPC LtdThermal Electricity0.15Tata Power Co LtdThermal Electricity0.15Tata Motors LtdHeavy Commercial Vehicles0.15Power Grid Corp Of India LtdPower Transmission Line Services0.15Aditya Birla Nuvo LtdWeaving, Manufacturing Of Man-Made Fiber0.14Reliance InfrastructureThermal Electricity0.14Jindal Steel & Power LtdIron And Steel0.13ABB LtdSwitchgears0.11Punjab National BankBanking Services0.10Gail India LtdLPG Storage And Distribution0.10Gilpa LtdDrug Formulations0.09Maruti Suzuki India LtdPassenger Cars & Multi Utility Vehicles0.09DLF LtdConstruction freetion and Maintenance of Power0.09India Oil Corp LtdRefineries0.08Corporate Bonds52.619.45% LIC Housing 2012AAA16.599.20% Power Grid 2015AAA8.60	Hindustan Unilever Ltd	Cosmetics/Soaps/Toiletries/Detergents	0.22
Grasim Industries LtdCement0.17Steel Authority Of India LtdFinished Steel0.15NTPC LtdThermal Electricity0.15Tata Power Co LtdThermal Electricity0.15Tata Power Co LtdThermal Electricity0.15Power Grid Corp Of India LtdPower Transmission Line Services0.15Power Grid Corp Of India LtdWeaving, Manufacturing Of Man-Made Fiber0.14Reliance InfrastructureThermal Electricity0.14Jindal Steel & Power LtdConstruction Of Roads, Bridges, Tunnels Etc.0.14Jindal Steel & Power LtdIron And Steel0.11Punjab National BankBanking Services0.10Gail India LtdLPG Storage And Distribution0.10Guil India LtdDrug Formulations0.09Maruti Suzuki India LtdPassenger Cars & Multi Utility Vehicles0.09DLF LtdConstruction/Erection and Maintenance of Power0.09Indian Oil Corp LtdRefineries0.08Corporate Bonds52.619.45% LIC Housing 2012AAA16.599.20% Power Grid 2015AAA8.60	Wipro Ltd	Computer Software	0.22
Steel Authority Of India LtdFinished Steel0.15NTPC LtdThermal Electricity0.15Tata Power Co LtdThermal Electricity0.15Tata Motors LtdHeavy Commercial Vehicles0.15Power Grid Corp Of India LtdPower Transmission Line Services0.15Aditya Birla Nuvo LtdWeaving, Manufacturing Of Man-Made Fiber0.14Reliance InfrastructureThermal Electricity0.14Jaiprakash Associates LtdConstruction Of Roads, Bridges, Tunnels Etc.0.14Jindal Steel & Power LtdIron And Steel0.13ABB LtdSwitchgears0.11Punjab National BankBanking Services0.10Gail India LtdLPG Storage And Distribution0.10HCL Technologies LtdComputer Software0.09Maruti Suzuki India LtdPassenger Cars & Multi Utility Vehicles0.09DLF LtdConstruction/Teretion and Maintenance of Power0.09Indian Oil Corp LtdRefineries0.08Corporate Bonds52.619.45% LIC Housing 2012AAA9.20% Power Grid 2015AAA8.60	Mahindra And Mahindra Ltd	Utility Vehicles Including Jeeps	0.20
NTPC LtdThermal Electricity0.15Tata Power Co LtdThermal Electricity0.15Tata Motors LtdHeavy Commercial Vehicles0.15Power Grid Corp Of India LtdPower Transmission Line Services0.15Aditya Birla Nuvo LtdWeaving, Mandacturing Of Man-Made Fiber0.14Reliance InfrastructureThermal Electricity0.14Jaiprakash Associates LtdConstruction Of Roads, Bridges, Tunnels Electricity0.14Jaiprakash Associates LtdIron And Steel0.13ABB LtdSwitchgears0.11Punjab National BankBanking Services0.10Gail India LtdLPG Storage And Distribution0.10HCL Technologies LtdComputer Software0.10Sun Pharmaceutical Industries LtdDrug Formulations0.09DLF LtdConstruction/Erection and Maintenance of Power0.09India Oil Corp LtdRefineries0.08Corporate Bonds52.619.45% LIC Housing 2012AAA16.599.20% Power Grid 2015AAA	Grasim Industries Ltd	Cement	0.17
Tata Power Co LtdThermal Electricity0.15Tata Power Co LtdThermal Electricity0.15Tata Motors LtdHeavy Commercial Vehicles0.15Power Grid Corp Of India LtdPower Transmission Line Services0.15Aditya Birla Nuvo LtdWeaving, Mandacturing Of Man-Made Fiber0.14Reliance InfrastructureThermal Electricity0.14Jaiprakash Associates LtdConstruction Of Roads, Bridges, Tunnels Elc.0.14Jindal Steel & Power LtdIron And Steel0.13ABB LtdSwitchgears0.11Punjab National BankBanking Services0.10Gail India LtdLPG Storage And Distribution0.10HCL Technologies LtdComputer Software0.10Cipla LtdDrug Formulations0.09Maruti Suzuki India LtdPassenger Cars & Multi Utility Vehicles0.09DLF LtdConstruction/frection and Maintenance of Power0.09Indian Oil Corp LtdRefineries0.08Corporate Bonds52.619.45% LlC Housing 2012AAA16.599.20% Power Grid 2015AAA8.60	Steel Authority Of India Ltd	Finished Steel	0.15
Tata Motors LtdHeavy Commercial Vehicles0.15Power Grid Corp Of India LtdPower Transmission Line Services0.15Aditya Birla Nuvo LtdWeaving, Manufacturing Of Man-Made Fiber0.14Reliance InfrastructureThermal Electricity0.14Jaiprakash Associates LtdConstruction Of Roads, Bridges, Tunnels Etc.0.13Jindal Steel & Power LtdIron And Steel0.13ABB LtdSwitchgears0.11Punjab National BankBanking Services0.10Gail India LtdLPG Storage And Distribution0.10Sun Pharmaceutical Industries LtdDrug Formulations0.10Cipla LtdConstruction freetion and Maintenance of Power0.09Maruti Suzuki India LtdRefineries0.08Optorpate Bonds52.619.45% LIC Housing 2012AAA9.45% LIC Housing 2012AAA16.599.20% Power Grid 2015AAA8.60	NTPC Ltd	Thermal Electricity	0.15
Power Grid Corp Of India LtdPower Transmission Line Services0.15Aditya Birla Nuvo LtdWeaving, Manufacturing Of Man-Made Fiber0.14Reliance InfrastructureThermal Electricity0.14Jaiprakash Associates LtdConstruction Of Roads, Bridges, Tunnels Etc0.14Jindal Steel & Power LtdIron And Steel0.13ABB LtdSwitchgears0.11Punjab National BankBanking Services0.10Gail India LtdLPG Storage And Distribution0.10HC Technologies LtdComputer Software0.10Sun Pharmaceutical Industries LtdDrug Formulations0.09Maruti Suzuki India LtdPassenger Cars & Multi Utility Vehicles0.09DLF LtdConstruction/Frection and Maintenance of Power0.09Indian Oil Corp LtdRefineries0.08Corporate Bonds52.619.45% LIC Housing 2012AAA9.20% Power Grid 2015AAA8.60	Tata Power Co Ltd	Thermal Electricity	0.15
Aditya Birla Nuvo Ltd Weaving, Manufacturing Of Man-Made Fiber 0.14 Reliance Infrastructure Thermal Electricity 0.14 Jaiprakash Associates Ltd Construction Of Roads, Bridges, Tunnels Etc. 0.14 Jindal Steel & Power Ltd Iron And Steel 0.13 ABB Ltd Switchgears 0.11 Punjab National Bank Banking Services 0.10 Gail India Ltd LPG Storage And Distribution 0.10 HCT Technologies Ltd Computer Software 0.10 Sun Pharmaceutical Industries Ltd Drug Formulations 0.09 Maruti Suzuki India Ltd Passenger Cars & Multi Utility Vehicles 0.09 DLF Ltd Construction/Irection and Maintenance of Power 0.09 Indian Oil Corp Ltd Refineries 0.08 Corporate Bonds 52.61 9.45% LIC Housing 2012 AAA 17.35 7.40% Infrastructure 2012 AAA 16.59 9.20% Power Grid 2015 AAA 8.60	Tata Motors Ltd	Heavy Commercial Vehicles	0.15
Reliance Infrastructure Thermal Electricity 0.14 Jaiprakash Associates Ltd Construction Of Roads, Bridges, Tunnels Etc. 0.14 Jindal Steel & Power Ltd Iron And Steel 0.13 ABB Ltd Switchgears 0.11 Punjab National Bank Banking Services 0.10 Gail India Ltd LPG Storage And Distribution 0.10 HCL Technologies Ltd Computer Software 0.10 Sun Pharmaceutical Industries Ltd Drug Formulations 0.09 Maruti Suzuki India Ltd Passenger Cars & Multi Utility Vehicles 0.09 DLF Ltd Construction/Erection and Maintenance of Power 0.09 Indian Oil Corp Ltd Refineries 0.08 Corporate Bonds 52.61 9.45% LIC Housing 2012 AAA 9.20% Power Grid 2015 AAA 16.59	Power Grid Corp Of India Ltd	Power Transmission Line Services	0.15
Jaiprakash Associates LtdConstruction Of Roads, Bridges, Tunnels Etc.0.14Jindal Steel & Power LtdIron And Steel0.13ABB LtdSwitchgears0.11Punjab National BankBanking Services0.10Gail India LtdLPG Storage And Distribution0.10HCL Technologies LtdComputer Software0.10Sun Pharmaceutical Industries LtdDrug Formulations0.10Cipla LtdDrug Formulations0.09Maruti Suzuki India LtdPassenger Cars & Multi Utility Vehicles0.09DLF LtdConstruction/Irrection and Maintenance of Power0.09Indian Oil Corp LtdRefineries0.08Corporate Bonds52.619.45% LIC Housing 2012AAA17.357.40% Infrastructure 2012AAA16.599.20% Power Grid 2015AAA8.60	Aditya Birla Nuvo Ltd	Weaving, Manufacturing Of Man-Made Fiber	0.14
Jindal Steel & Power LtdIron And Steel0.13ABB LtdSwitchgears0.11Punjab National BankBanking Services0.10Gail India LtdLPG Storage And Distribution0.10HCL Technologies LtdComputer Software0.10Sun Pharmaceutical Industries LtdDrug Formulations0.10Cipla LtdDrug Formulations0.09Maruti Suzuki India LtdPassenger Cars & Multi Utility Vehicles0.09DLF LtdConstruction/frection and Maintenance of Power0.09Indian Oil Corp LtdRefineries0.08Corporate Bonds52.619.45% LIC Housing 2012AAA16.599.20% Power Grid 2015AAA8.60	Reliance Infrastructure	Thermal Electricity	0.14
ABB Ltd Switchgears 0.11 Punjab National Bank Banking Services 0.10 Gail India Ltd LPG Storage And Distribution 0.10 HCL Technologies Ltd Computer Software 0.10 Sun Pharmaceutical Industries Ltd Drug Formulations 0.10 Cipla Ltd Drug Formulations 0.09 Maruti Suzuki India Ltd Passenger Cars & Multi Utility Vehicles 0.09 DLF Ltd Construction/Tection and Maintenance of Power 0.09 Indian Oil Corp Ltd Refineries 0.08 Corporate Bonds 52.61 9.45% LIC Housing 2012 AAA 9.40% Power Grid 2015 AAA 16.59	Jaiprakash Associates Ltd	Construction Of Roads, Bridges, Tunnels Etc.	0.14
Punjab National Bank Banking Services 0.10 Gail India Ltd LPG Storage And Distribution 0.10 HCL Technologies Ltd Computer Software 0.10 Sun Pharmaceutical Industries Ltd Drug Formulations 0.09 Maruti Suzuki India Ltd Passenger Cars & Multi Utility Vehicles 0.09 DLF Ltd Construction/Tection and Maintenance of Power 0.09 Indian Oil Corp Ltd Refineries 0.08 Corporate Bonds 52.61 9.45% LIC Housing 2012 AAA 17.35 7.40% Infrastructure 2012 AAA 16.59 9.20% Power Grid 2015 AAA 8.60	Jindal Steel & Power Ltd	Iron And Steel	0.13
Gail India Ltd LPG Storage And Distribution 0.10 HCL Technologies Ltd Computer Software 0.10 Sun Pharmaceutical Industries Ltd Drug Formulations 0.10 Cipla Ltd Drug Formulations 0.09 Maruti Suzuki India Ltd Passenger Cars & Multi Utility Vehicles 0.09 DLF Ltd Construction/Teresch and Maintenance of Power 0.09 Indian Oil Corp Ltd Refineries 0.08 Corporate Bonds 52.61 9.45% LIC Housing 2012 AAA 9.40% Power Grid 2015 AAA 16.59	ABB Ltd	Switchgears	0.11
HCL Technologies Ltd Computer Software 0.10 Sun Pharmaceutical Industries Ltd Drug Formulations 0.10 Cipla Ltd Drug Formulations 0.09 Maruti Suzuki India Ltd Passenger Cars & Multi Utility Vehicles 0.09 DLF Ltd Construction/Tection and Maintenance of Power 0.09 Indian Oil Corp Ltd Refineries 0.08 Corporate Bonds 52.61 9.45% LIC Housing 2012 AAA 17.35 7.40% Infrastructure 2012 AAA 16.59 9.20% Power Grid 2015 AAA 8.60	Punjab National Bank	Banking Services	0.10
Sun Pharmaceutical Industries Ltd Drug Formulations 0.10 Cipla Ltd Drug Formulations 0.09 Maruti Suzuki India Ltd Passenger Cars & Multi Utility Vehicles 0.09 DLF Ltd Construction/Erection and Maintenance of Power 0.09 India Oil Corp Ltd Refineries 0.08 Corporate Bonds 52.61 9.45% LIC Housing 2012 AAA 17.35 7.40% Infrastructure 2012 AAA 16.59 9.20% Power Grid 2015 AAA 8.60	Gail India Ltd	LPG Storage And Distribution	0.10
Cipla LtdDrug Formulations0.09Maruti Suzuki India LtdPassenger Cars & Multi Utility Vehicles0.09DLF LtdConstruction/frection and Maintenance of Power0.09Indian Oil Corp LtdRefineries0.08Corporate Bonds52.619.45% LIC Housing 2012AAA17.357.40% Infrastructure 2012AAA16.599.20% Power Grid 2015AAA8.60	HCL Technologies Ltd	Computer Software	0.10
Maruti Suzuki India Ltd Passenger Cars & Multi Utility Vehicles 0.09 DLF Ltd Construction/Erection and Maintenance of Power 0.09 Indian Oil Corp Ltd Refineries 0.08 Corporate Bonds 52.61 9.45% LIC Housing 2012 AAA 17.35 7.40% Infrastructure 2012 AAA 16.59 9.20% Power Grid 2015 AAA 8.60	Sun Pharmaceutical Industries Ltd	Drug Formulations	0.10
DLF Ltd Construction/Erection and Maintenance of Power 0.09 Indian Oil Corp Ltd Refineries 0.08 Corporate Bonds 52.61 52.61 9.45% LIC Housing 2012 AAA 17.35 7.40% Infrastructure 2012 AAA 16.59 9.20% Power Grid 2015 AAA 8.60	Cipla Ltd	Drug Formulations	0.09
Indian Oil Corp Ltd Refineries 0.08 Corporate Bonds 52.61 9.45% LIC Housing 2012 AAA 17.35 7.40% Infrastructure 2012 AAA 16.59 9.20% Power Grid 2015 AAA 8.60	Maruti Suzuki India Ltd	Passenger Cars & Multi Utility Vehicles	0.09
Corporate Bonds 52.61 9.45% LIC Housing 2012 AAA 17.35 7.40% Infrastructure 2012 AAA 16.59 9.20% Power Grid 2015 AAA 8.60	DLF Ltd	Construction/Erection and Maintenance of Power	0.09
9.45% LIC Housing 2012 AAA 17.35 7.40% Infrastructure 2012 AAA 16.59 9.20% Power Grid 2015 AAA 8.60	Indian Oil Corp Ltd	Refineries	0.08
7.40% Infrastructure 2012 AAA 16.59 9.20% Power Grid 2015 AAA 8.60	Corporate Bonds		52.61
9.20% Power Grid 2015 AAA 8.60	9.45% LIC Housing 2012	AAA	17.35
	7.40% Infrastructure 2012	AAA	16.59
9.40% Evim Bank 2010	9.20% Power Grid 2015	AAA	8.60
0.40 % EXIIII DAILK 2010 AAA 6./3	8.40% Exim Bank 2010	AAA	6.73
7.20% HDFC 2010 AAA 3.33		AAA	3.33
CASH BANK & OTHERS 38.70			38.70
Cash Bank & Others 38.70	Cash Bank & Others		38.70
Net Assets 100.00	Net Assets		100.00

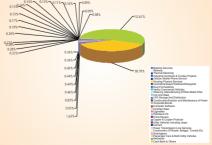
SECTOR STRATEGY

Sector	
Banking Services	1.63
Computer Software	0.93
Refinery	0.83
Finished Steel	0.46
Thermal Electricity	0.44
Cigarettes	0.44
Industrial Contracts & Turnkey Projects	0.40
Petroleum Oil	0.36
Cellular Mobile Phone Service	0.36
Prime Movers	0.32
Housing Finance Services	0.28
Copper & Copper Products	0.28
Cosmetics/Soaps/Toiletries/Detergents	0.22
Utility Vehicles Including Jeeps	0.20
Drug Formulations	0.19
Cement	0.17
Heavy Commercial Vehicles	0.15
Power Transmission Line Services	0.15
Weaving, Manufacturing Of Man-Made Fiber	0.14
Construction Of Roads, Bridges, Tunnels Etc.	0.14
Iron And Steel	0.13
Switchgears	0.11
LPG Storage And Distribution	0.10
Passenger Cars & Multi Utility Vehicles	0.09
Construction/Erection and Maintenance of Power	0.09
Refineries	0.08
Corporate Bonds	52.61
Cash Bank & Others	38.70
Total	100.00

8.69%

Equity Corporate Bonds

SECTOR-WISE BREAK-UP



ASSET ALLOCATION	% to NAV
Equity	8.69
Corporate Bonds	52.61
Cash Bank & Others	38.70
Net Assets	100.00

Tata AIG **Top 50**

Investment Report January, 2010

Investment Objective: The fund will invest primarily in select stocks and equity linked instruments which are a part of Nifty 50 Index with a focus on generating long term capital appreciation. The Fund will not replicate the index, but aim to attain performance better than the performance of the Index.

NAV Calculation: Daily

Tax Benefits: Premiums paid under this plan are eligible for tax benefits under Section 80C of the Income Tax Act, 1961. Also any sum received under this plan is exempt from tax under Section 10(10D) of the Income Tax Act, 1961 and are subject to amendments made therein from time to time.

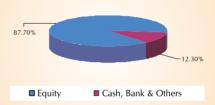
Fund Manager: Mr. Saravana Kumar

PERFORMANCE - TATA-AIG TOP 50

(NAV [in Rs.] & S & P CNX Nifty as on 29-Jan-10 is 14.9060 and 4882.05 respectively)

PERIOD	DATE	NAV	S&P CNX Nifty	NAV Change	INDEX Change
Last 1 Month	31-Dec-09	15.7550	5201.05	-5.39%	-6.13%
Last 3 Month	30-Oct-09	14.5160	4711.70	2.69%	3.62%
Last 6 Month	31-Jul-09	14.2890	4636.45	4.32%	5.30%
Last 1 Year	30-Jan-09	10.0200	2874.80	48.76%	69.82%
Since Inception	12-Jan-09	10.0000	2773.10	46.44%	71.67%

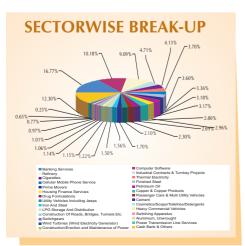
Asset Allocation



Note: The investment income and prices may go down as well as up. "Since Inception" period returns are calculated as per CAGR.

SECTOR STRATEGY

Sector	% to NAV
Banking Services	16.77
Computer Software	10.18
Refinery	9.09
Industrial Contracts & Turnkey Projects	4.71
Cigarettes	4.13
Thermal Electricity	3.70
Cellular Mobile Phone Service	3.60
Finished Steel	3.36
Prime Movers	3.18
Petroleum Oil	3.17
Housing Finance Services	2.96
Copper & Copper Products	2.80
Drug Formulations	2.69
Passenger Cars & Multi Utility Vehicles	2.30
Utility Vehicles Including Jeeps	2.10
Cement	1.70
Iron And Steel	1.56
Cosmetics/Soaps/Toiletries/Detergents	1.50
LPG Storage And Distribution	1.22
Heavy Commercial Vehicles	1.15
Construction Of Roads, Bridges, Tunnels Etc.	1.14
Switching Apparatus	1.06
Switchgears	1.01
Aluminium, Unwrought	0.97
Wind Turbines (Wind Electricity Generator)	0.77
Power Transmission Line Services	0.65
Construction/Erection & Maintenance of Power	0.25
Cash Bank & Others	12.30
Total	100.00



PORTFOLIO		
Instrument	Industry	% of NAV
Equity		87.70
Reliance Industries Ltd	Refinery	8.65
Infosys Technologies Ltd	Computer Software	7.16
ICICI Bank Ltd	Banking Services	6.18
Larsen And Toubro Ltd	Industrial Contracts & Turnkey Projects	4.71
HDFC Bank	Banking Services	4.31
ITC Ltd	Cigarettes	4.13
State Bank Of India	Banking Services	3.23
Bharat Heavy Electricals Ltd	Prime Movers	3.18
Oil & Natural Gas Corp Ltd	Petroleum Oil	3.17
Bharti Airtel Ltd	Cellular Mobile Phone Service	3.04
HDFC Ltd	Housing Finance Services	2.96
Sterlite Industries (India) Ltd	Copper & Copper Products	2.80
Maruti Suzuki India Ltd	Passenger Cars & Multi Utility Vehicles	2.30
Axis Bank Ltd	Banking Services	2.12
Tata Steel Ltd	Finished Steel	2.12
Mahindra And Mahindra Ltd	Utility Vehicles Including Jeeps	2.10
Wipro Ltd	Computer Software	1.87
Cipla Ltd	Drug Formulations	1.84
NTPC Ltd	Thermal Electricity	1.77
Grasim Industries Ltd	Cement	1.61
Jindal Steel & Power Ltd	Iron And Steel	1.56
Hindustan Unilever Ltd	Cosmetics/Soaps/Toiletries/Detergents	1.50
Reliance Infrastructure	Thermal Electricity	1.28
Steel Authority Of India Ltd	Finished Steel	1.24
Gail India Ltd	LPG Storage And Distribution	1.22
Tata Motors Ltd	Heavy Commercial Vehicles	1.15
HCL Technologies Ltd	Computer Software	1.15
Jaiprakash Associates Ltd	Construction Of Roads, Bridges, Tunnels Etc.	1.14
Siemens India Ltd	Switching Apparatus	1.06
ABB Ltd	Switchgears	1.01
Hindalco Industries Ltd	Aluminium, Unwrought	0.97
Punjab National Bank	Banking Services	0.93
Sun Pharmaceutical Industries Ltd	Drug Formulations	0.85
Suzlon Energy Ltd	Wind Turbines (Wind Electricity Generator)	0.77
Power Grid Corp Of India Ltd	Power Transmission Line Services	0.65
Tata Power Co Ltd	Thermal Electricity	0.65
Reliance Communication Ltd	Cellular Mobile Phone Service	0.56
Bharat Petroleum Corp Ltd	Refinery	0.45
DLF Ltd	Construction/Erection and Maintenance of Power	0.25
Ambuja Cements Ltd	Cement	0.08
Cash Bank & Others		12.30
Cash Bank & Others		12.30
Net Assets		100.00

ASSET ALLOCATION	% to NAV
Equity	87.70
Cash, Bank & Others	12.30
Net Assets	100.00

Tata AIG Top 200

Investment Report January, 2010

Investment Objective: The fund will invest primarily in select stocks and equity linked instruments which are a part of BSE 200 Index with a focus on generating long-term capital appreciation. The Fund will not replicate the index but aim to attain performance better than the performance of the Index.

NAV Calculation: Daily

Tax Benefits: Premiums paid under this plan are eligible for tax benefits under Section 80C of the Income Tax Act, 1961. Also any sum received under this plan is exempt from tax under Section 10(10D) of the Income Tax Act, 1961 and are subject to amendments made therein from time to time.

Fund Manager: Mr. Saravana Kumar

PERFORMANCE - TATA AIG TOP 200

(NAV [in Rs.] & BSE 200 as on 29-Jan-10 is 16.4470 and 2065.21 respectively)

PERIOD	DATE	NAV	BSE 200	NAV Change	INDEX Change
Last 1 Month	31-Dec-09	17.2380	2180.25	-4.59%	-5.28%
Last 3 Month	30-Oct-09	15.8400	1962.88	3.83%	5.21%
Last 6 Month	31-Jul-09	15.1930	1909.63	8.25%	8.15%
Last 1 Year	30-Jan-09	10.0180	1107.06	64.17%	86.55%
Since Inception	12-Jan-09	10.0000	1091.37	60.87%	83.94%



85.52 6.25 4.70 4.01 3.50 3 1 7

3.00 2.11 1.94 1.93 1.85

.68

.45 .43 .42 .40

.01 .98 .98

.96 .94 .93

0.88 0.87 0.87 0.85 0.85

0.78 0.78 0.68 0.63 0.60 0.60 0.57 0.55 0.54 0.54 0.54 0.49 0.48 0.47

14.48


Note: The investment income and prices may go down as well as up. "Since Inception" period returns are calculated as per CAGR.

SECTOR STRATEGY

SECTOR STRATEGY	
Sector	% to NAV
Banking Services	14.52
Computer Software	8.31
Refinery	6.25
Cigarettes	3.17
Industrial Contracts & Turnkey Projects	3.00
Thermal Electricity	2.77
Drug Formulations	2.67
Petroleum Oil	2.30
Housing Finance Services	2.22
Prime Movers	2.11
Cellular Mobile Phone Service	2.06
Finished Steel	2.00
Cement	1.89
Copper & Copper Products	1.85
Construction Of Roads, Bridges, Tunnels Etc.	1.83
Drugs & Pharmaceuticals	1.75
Iron And Steel	1.54
Motors & Generators	1.53
Weaving, Manufacturing Of Man-Made Fiber	1.49
Dairy products	1.42
Pharmaceuticals	1.29
Motorcycles	1.23
Passenger Cars & Multi Utility Vehicles	1.17
LPG Storage And Distribution	1.17
Paints & Varnishes	1.04
All India Development Institutions (Dfis)	1.04
Heavy Commercial Vehicles	0.98
Coal Based Thermal Electricity	0.96
Manufacture Of Pharmaceuticals, Medicinal Chemical	0.94
Utility Vehicles Including Jeeps	0.93
Diversified	0.88
Pesticides & Pesticide Intermediates, Nec	0.87
Cosmetics/Soaps/Toiletries/Detergents	0.85
Refineries	0.85
Civil engineering works	0.82
Storage Batteries	0.78
Ethyl Alcohol (Strength Less Than 80)	0.78
Switchgears	0.78
Retail Trade	0.60
Wind Turbines (Wind Electricity Generator)	0.54
Minerals	0.49
Electronics	0.49
Construction/Erection and Maintenance of Power	0.48
Transport Services Support Systems	0.34
Switching Apparatus	0.34
Media-Broadcasting	0.22
Civil Engineering	0.22
Securities And Stock Traders	
	0.08
Cash Bank & Others Total	14.48 100.00
IOTAI	100.00

PORTFOLIO Industr Equity Reliance Industries Ltd Infosys Technologies Ltd HDFC Bank ICICI Bank Ltd ITC Ltd Larsen And Taubro Ltd Refinery Computer Software Banking Services Cigarettes Industrial Contracts & Turnkey Projects Prime Movers Cellular Mobile Phone Service Petroleum Oil Copper & Copper Products Drugs & Pharmaceuticals Housing Finance Services Iron And Steel Motors & Generators Weaving, Manulacturing Of Man-Made Fiber Banking Services Computer software Dairy products IC Ltd .arsen And Toubro Ltd Sharat Heavy Electricals Ltd Sharti Airtel Ltd Dil & Natural Gas Corp Ltd terlite Industries (India) Ltd Sterilie industries (indua'r Lupin Ltd HDFC Ltd Jindal Steel & Power Ltd Crompton Greaves Ltd Aditya Birla Nuvo Ltd State Bank Of India Mphasis Ltd Nestle India Ltd Tata Steel Ltd Wipro Ltd Cipla Ltd Computer software Dairy products Finished Steel Computer Software Drug Formulations Pharmaceuticals Banking Services Motorcvclec wipro Ltd Cipla Ltd Cipla Ltd Axis Bank Ltd Bajaj Auto Ltd - New Shs Bank Of Baroda Martti Szuzki India Ltd NTPC Ltd Gail India Ltd Reliance Infrastructure Federal Bank Ltd Asian Paints (India) Ltd Sian Pharmaceutical Industries Ltd Rural Electrification Corporation Ltd Ultratech Cement Ltd Tata Motors Ltd Tataprokash Associates Ltd Cesc Ltd Preddy Laboratorics 112 Motorcycles Banking Services Passenger Cars & Multi Utility Vehicles Thermal Electricity LPG Storage And Distribution Thermal Electricity Deutica rescience anking services aints & Varnishes ug Formulations I India Development Institutions (Dfis) All India Development Institutions (Dhs) Cement Heavy Commercial Vehicles Construction Of Roads, Bridges, Tunnels Etc. Coal Based Thermal Electricity Mandacture Of Pharmaceticals, Medicinal Chemical Utility Vehicles Including Jeeps Cement Diversified Pesticides & Pesticide Intermediates, Nec Construction Of Roads, Bridges, Tunnels Etc. Cosmetics/Soaps/Toilettres/Detergents Refineries Civil engineering works Computer Software Storage Batteries Cesc Ltd Dr Reddys Laboratories Ltd Mahindra And Mahindra Ltd Cesc Ltd Dr Retkys Laboratories Ltd Mahindra And Mahindra Ltd Grasim Industries Ltd Sintex Industries Ltd United Phosphorus Ltd Indian Oil Corp Ltd Indian Oil Corp Ltd Lanco Infractech Ltd Patni Computer Systems Ltd Exide Industries Ltd United Spirits Ltd ABB Ltd Panjab National Bank Steel Authority Of India Ltd Pantaloon Retail India Ltd Dinion Bank Of India Tata Power Co Ltd Bharat Electronics Ltd Bharat Electronics Ltd Oriental Bank Of Commerce Cairm India Ltd Dif Ltd Container Corp Of India Ltd Siemenn India Ltd entry Alcohol (Strength Less Than 80%) switchgears Banking Services Finished Steel Retail Tade Banking Services Thermal Electricity Wind Turbines (Wind Electricity Generator) Housing Finance Services Minerals Electronics Electronics Banbing Minerals Electronics Banking Services Petroleum Oil Construction/Erection and Maintenance of Power Transport Services Support Systems Banking Services Media-Broadcasting Civil Engineering Drug Formulations Cellular Mobile Phone Service Drug Formulations Securities And Stock Traders Ltd Itainer Corp Of India Ltd nens India Ltd k Of India Bank Orl India Zee Entertainment Enterprises Ltd Punj Lloyd Ltd Piramal Healthcare Limited Reliance Communication Ltd Gennark Pharmaceuticals Ltd Gmr Infrastructure Ltd Gash Bank & Others Cash Bank & Others

SECTOR-WISE BREAKUP



ASSET ALLOCATION	% to NAV
Equity	85.52
Cash, Bank & Others	14.48
Net Assets	100.00

Tata AIG Aggressive Flexi Fund

Investment Report January, 2010

Investment Objective: It is a Equity Oriented Balanced Fund which primarily invests in large cap equity stocks and equity linked instruments along with Government Bonds and highly rated Fixed Income Instruments, with an objective to maximize the returns with medium to high risk. The fund endeavours to offer long term capital appreciation along with the stable returns over a long period of time.

NAV Calculation: Daily

Tax Benefits: Premiums paid under this plan are eligible for tax benefits under Section 80C of the Income Tax Act, 1961. Also any sum received under this plan is exempt from tax under Section 10(10D) of the Income Tax Act, 1961 and are subject to amendments made therein from time to time.

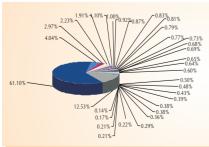
Fund Manager: Mr. Saravana Kumar

PERFORMANCE -	TATA AIG	AGGRESSIVE FLEXI FUND	(NAV [in Rs	.] as on 29-	-Jan-10 is 10.3900)
----------------------	----------	-----------------------	-------------	--------------	---------------------

PERIOD	DATE	NAV	NAV Change	INDEX Change
Last 1 Month	31-Dec-09	10.5190	-1.23%	-1.78%
Last 3 Months	30-Oct-09	10.1650	2.21%	2.41%
Last 6 Months	31-Jul-09	10.2420	1.45%	3.21%
Last 1 Year	30-Jan-09	10.0090	3.81%	27.49%
Since Inception	12-Jan-09	10.0000	3.72%	28.04%

Note: The investment income and prices may go down as well as up. "Since Inception" period returns are calculated as per CAGR.

	Industry	% of NAV
Equity		26.37
Reliance Industries Ltd	Refinery	2.23
Infosys Technologies Ltd	Computer Software	1.96
Bharat Heavy Electricals Ltd	Prime Movers	1.10
ICICI Bank Ltd	Banking Services	1.01
Oil & Natural Gas Corp Ltd	Petroleum Oil	1.00
HDFC Bank	Banking Services	0.99
Cipla Ltd	Drug Formulations	0.97
ITC Ltd	Cigarettes	0.92
Larsen And Toubro Ltd	Industrial Contracts & Turnkey Projects	0.87
Axis Bank Ltd	Banking Services	0.81
Glaxosmithkline Consumer Healthcare Ltd	Drug Formulations	0.81
Grasim Industries Ltd	Cement	0.79
lindal Steel & Power Ltd	Iron And Steel	0.77
Bharti Airtel Ltd	Cellular Mobile Phone Service	0.75
HDFC Ltd	Housing Finance Services	0.73
State Bank Of India	Banking Services	0.69
Sterlite Industries (India) Ltd	Copper & Copper Products	0.69
Maruti Suzuki India Ltd	Passenger Cars & Multi Utility Vehicles	0.68
Steel Authority Of India Ltd	Finished Steel	0.65
Crompton Greaves Ltd	Motors & Generators	0.60
Bank Of Baroda	Banking Services	0.53
Mahindra And Mahindra Ltd	Utility Vehicles Including Jeeps	0.50
Gail India Ltd	LPG Storage And Distribution	0.48
Lupin Ltd	Drugs & Pharmaceuticals	0.43
Jaiprakash Associates Ltd	Construction Of Roads, Bridges, Tunnels Etc.	0.42
Wipro Ltd	Computer Software	0.40
Nagarjuna Cons Co Ltd	Construction Of Roads, Bridges, Tunnels Etc.	0.39
Aditya Birla Nuvo Ltd	Weaving, Manufacturing Of Man-Made Fiber	0.39
Sintex Industries Ltd	Diversified	0.39
United Phosphorus Ltd	Pesticides & Pesticide Intermediates. Nec	0.38
Cesc Ltd	Coal Based Thermal Electricity	0.36
Mphasis Ltd	Computer software	0.38
NTPC Ltd	Thermal Electricity	0.33
Reliance Infrastructure	Thermal Electricity	0.33
Hero Honda Motors Ltd	Motorcycles	0.32
Patni Computer Systems Ltd	Computer Software	0.29
Hindustan Unilever Ltd	Cosmetics/Soaps/Toiletries/Detergents	0.28
Lanco Infratech Ltd	Civil engineering works	0.22
Sesa Goa Ltd	Minerals	0.21
Dr Reddys Laboratories Ltd	Manufacture Of Pharmaceuticals, Medicinal Chemical	0.21
Siemens India Ltd		0.17
Sum Pharmaceutical Industries Ltd	Switching Apparatus	
	Drug Formulations Cellular Mobile Phone Service	0.13
Reliance Communication Ltd	Cellular Mobile Phone Service	0.08
Corporate Bonds		
7.90% RECL 2012	AAA	6.38
9.45% LIC Housing 2012	AAA	6.15
Cash Bank & Others		61.10
Cash Bank & Others		61.10
Net Assets		100.00



SECTOR-WISE BREAKUP

Banking Services Periner/Yours Clagareties Callar ties Callar Mobile Phone Service Housing France Services Housing France Services Housing France Services Unity Vehicle Industry Leeps Unity Vehicle Industry Leeps Durgeting Coal Based Thermal Electricity Coal Based Thermal Electricity Switching Apparetus

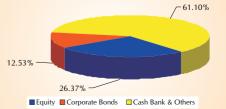
Drug Hormateins Industrial Contracts & Turnkey Projects Industrial Contracts & Turnkey Projects Isron Ard Siger P Products Finished Sted Motors & Generators USS Stange And Diship Of Man-Made Fiber Pesticides Pendidde Internation Motorycles Manufacture Of Pharmaceutachs. Medicinal

ASSET ALLOCATION	% to NAV
Equity	26.37
Corporate Bonds	12.53
Cash Bank & Others	61.10
Net Assets	100.00

SECTOR STRATEGY

Sector	% to NAV
Banking Services	4.04
Computer Software	2.97
Refinery	2.23
Drug Formulations	1.91
Prime Movers	1.10
Petroleum Oil	1.00
Cigarettes	0.92
Industrial Contracts & Turnkey Projects	0.87
Cellular Mobile Phone Service	0.83
Construction Of Roads, Bridges, Tunnels Etc.	0.81
Cement	0.79
Iron And Steel	0.77
Housing Finance Services	0.73
Copper & Copper Products	0.69
Passenger Cars & Multi Utility Vehicles	0.68
Finished Steel	0.65
Thermal Electricity	0.64
Motors & Generators	0.60
Utility Vehicles Including Jeeps	0.50
LPG Storage And Distribution	0.48
Drugs & Pharmaceuticals	0.43
Weaving, Manufacturing Of Man-Made Fiber	0.39
Diversified	0.38
Pesticides & Pesticide Intermediates, Nec	0.38
Coal Based Thermal Electricity	0.36
Motorcycles	0.29
Cosmetics/Soaps/Toiletries/Detergents	0.22
Civil engineering works	0.21
Minerals	0.21
Manufacture Of Pharmaceuticals, Medicinal Chemical	0.17
Switching Apparatus	0.14
Corporate Bonds	12.53
Cash Bank & Others	61.10
Total	100.00

Asset Allocation



Tata AIG **Stable Flexi Fund**

Investment Report January, 2010

Investment Objective: It is a Debt Oriented Balanced Fund which primarily invests in Government Bonds and highly rated Fixed Income Instruments with some exposure to large cap equity stocks and equity linked instruments, with an objective to maximize the returns with low to medium risk. The fund endeavors to offer stable returns along with some capital appreciation over a long period of time.

NAV Calculation: Daily

Tax Benefits: Premiums paid under this plan are eligible for tax benefits under Section 80C of the Income Tax Act, 1961. Also any sum received under this plan is exempt from tax under Section 10(10D) of the Income Tax Act, 1961 and are subject to amendments made therein from time to time.

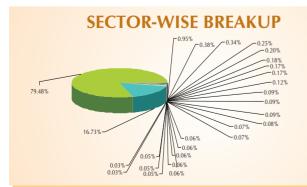
Fund Manager: Mr. Saravana Kumar

PERFORMANCE - TATA AIG STABLE FLEXI FUND (NAV [in Rs.] as on 29-Jan-10 is 10.5590)

PERIOD	DATE	NAV	NAV Change	INDEX Change
Last 1 Month	31-Dec-09	10.5580	0.01%	-0.44%
Last 3 Months	30-Oct-09	10.3550	1.97%	2.03%
Last 6 Months	31-Jul-09	10.3270	2.25%	2.57%
Last 1 Year	30-Jan-09	10.0020	5.57%	14.46%
Since Inception	12-Jan-09	10.0000	5.33%	14.62%

Note: The investment income and prices may go down as well as up. "Since Inception" period returns are calculated as per CAGR

Instrument	Industry	% of NAV
Equity		3.78
Reliance Industries Ltd	Refinery	0.34
Infosys Technologies Ltd	Computer Software	0.30
HDFC Bank	Banking Services	0.27
ITC Ltd	Cigarettes	0.25
ICICI Bank Ltd	Banking Services	0.24
Bharat Heavy Electricals Ltd	Prime Movers	0.20
Oil & Natural Gas Corp Ltd	Petroleum Oil	0.18
Larsen And Toubro Ltd	Industrial Contracts & Turnkey Projects	0.17
State Bank Of India	Banking Services	0.17
Axis Bank Ltd	Banking Services	0.17
Bharti Airtel Ltd	Cellular Mobile Phone Service	0.15
Mahindra And Mahindra Ltd	Utility Vehicles Including Jeeps	0.12
Bank Of Baroda	Banking Services	0.12
Dr Reddys Laboratories Ltd	Manufacture Of Pharmaceuticals, Medicinal Chemical	0.09
Crompton Greaves Ltd	Motors & Generators	0.09
Wipro Ltd	Computer Software	0.08
Hindustan Unilever Ltd	Cosmetics/Soaps/Toiletries/Detergents	0.08
Aditya Birla Nuvo Ltd	Weaving, Manufacturing Of Man-Made Fiber	0.07
Jaiprakash Associates Ltd	Construction Of Roads, Bridges, Tunnels Etc.	0.07
Cipla Ltd	Drug Formulations	0.06
United Phosphorus Ltd	Pesticides & Pesticide Intermediates, Nec	0.06
Sintex Industries Ltd	Diversified	0.06
Sterlite Industries (India) Ltd	Copper & Copper Products	0.06
Maruti Suzuki India Ltd	Passenger Cars & Multi Utility Vehicles	0.06
DLF Ltd	Construction/Erection and Maintenance of Power	0.05
Jindal Steel & Power Ltd	Iron And Steel	0.05
Gail India Ltd	LPG Storage And Distribution	0.05
NTPC Ltd	Thermal Electricity	0.04
Reliance Infrastructure	Thermal Electricity	0.04
ABB Ltd	Switchgears	0.03
Suzlon Energy Ltd	Wind Turbines (Wind Electricity Generator)	0.03
Reliance Communication Ltd	Cellular Mobile Phone Service	0.02
Corporate Bonds		16.73
9.45% LIC Housing 2012	AAA	8.52
7.90% RECL 2012	AAA	8.22
Cash Bank & Others		79.48
Cash Bank & Others		79.48
Net Assets		100.00





Asset Allocation			
79.48%	-3.78%		

Equity Corporate Bonds Cash Bank & Others

SECTOR STRATEGY

Cash Bank & Others

ASSET ALLOCATION

Corporate Bonds

Equity

Net Assets

Sector	% to NAV
Banking Services	0.95
Computer Software	0.38
Refinery	0.34
Cigarettes	0.25
Prime Movers	0.20
Petroleum Oil	0.18
Industrial Contracts & Turnkey Projects	0.17
Cellular Mobile Phone Service	0.17
Utility Vehicles Including Jeeps	0.12
Manufacture Of Pharmaceuticals, Medicinal Chemical	0.09
Motors & Generators	0.09
Thermal Electricity	0.09
Cosmetics/Soaps/Toiletries/Detergents	0.08
Weaving, Manufacturing Of Man-Made Fiber	0.07
Construction Of Roads, Bridges, Tunnels Etc.	0.07
Drug Formulations	0.06
Pesticides & Pesticide Intermediates, Nec	0.06
Diversified	0.06
Copper & Copper Products	0.06
Passenger Cars & Multi Utility Vehicles	0.06
Construction/Erection and Maintenance of Power	0.05
Iron And Steel	0.05
LPG Storage And Distribution	0.05
Switchgears	0.03
Wind Turbines (Wind Electricity Generator)	0.03
Corporate Bonds	16.73
Cash Bank & Others	79.48
Total	100.00

% to NAV

3.78

16.73

79.48

100.00

Tata AIG Bond Fund

Investment Report January, 2010

Investment Objective: The objective of the scheme is to invest in Government Bonds and highly rated Fixed Income instruments. The primary objective of the Fund is to conserve capital while generating income by investing in short to medium term debt instruments of various maturities.

NAV Calculation: Daily

Tax Benefits: Premiums paid under this plan are eligible for tax benefits under Section 80C of the Income Tax Act, 1961. Also any sum received under this plan is exempt from tax under Section 10(10D) of the Income Tax Act, 1961 and are subject to amendments made therein from time to time.

Fund Manager: Mr. Saravana Kumar

PERFORMANCE - TATA AIG BOND FUND

(NAV [in Rs.] & Crisil Composite Bond Fund Index as on 29-Jan-10 is 10.8490 and 1575.3191 respectively)

PERIOD	DATE	NAV	Crisil Composite Bond Fund Index	NAV Change	INDEX Change
Last 1 Month	31-Dec-09	10.8020	1566.5262	0.44%	0.56%
Last 3 Months	30-Oct-09	10.6780	1548.1524	1.60%	1.75%
Last 6 Months	31-Jul-09	10.5260	1543.0987	3.07%	2.09%
Last 1 Year	30-Jan-09	10.0000	1504.7636	8.49%	4.69%
Since Inception	12-Jan-09	10.0000	1503.6769	8.10%	4.55%

Note: The investment income and prices may go down as well as up. "Since Inception" period returns are calculated as per CAGR.

PORTFOLIO		
Instrument	Rating	% of NAV
Corporate Bonds		34.80
6.98% IRFC 2012	AAA	19.72
9.45% LIC Housing 2012	AAA	5.14
8.40% Exim Bank 2010	AAA	4.98
7.90% RECL 2012	AAA	4.96
CASH BANK & OTHERS		65.20
Cash Bank & Others		65.20
Net Assets		100.00

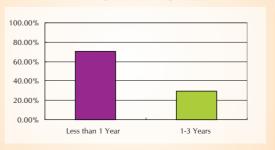
Rating	% to NAV
AAA	34.80
Cash, Bank & Others	65.20
Total	100.00
	•



ASSET ALLOCATION	% to NAV
Corporate Bonds	34.80
Cash, Bank & Others	65.20
Net Assets	100.00



MATURITY PROFILE



Tata AIG Apex Investment Fund

Investment Report January, 2010

Investment Objective: Objective is to provide capital protection with a high level of safety and liquidity through judicious investment in high quality short-term debt.

NAV Calculation: Daily


Tax Benefits: Premiums paid under this plan are eligible for tax benefits under Section 80C of the Income Tax Act, 1961. Also any sum received under this plan is exempt from tax under Section 10(10D) of the Income Tax Act, 1961 and are subject to amendments made therein from time to time.

Fund Manager: Mr. Saravana Kumar

PERFORMANCE - TATA AIG APEX INVESTMENT FUND (NAV [in Rs.] as on 29-Jan-10 is 10.0040)


PORTFOLIO		
Instrument	Rating	% of NAV
Cash, Bank & Others		100.00
Cash, Bank & Others		100.00
Net Assets		100.00

Rating	% to NAV
Cash, Bank & Others	100.00
Total	100.00



ASSET ALLOCATION	% to NAV
Cash, Bank & Others	100.00
Net Assets	100.00





Tata AIG APEX Return Lock-In Fund

Investment Report January, 2010

Investment Objective: Objective is to use the participation in an actively managed well diversified equity portfolio of large cap companies to generate capital appreciation and use high credit quality debt instruments to lock-in that capital appreciation.

NAV Calculation: Daily

Tax Benefits: Premiums paid under this plan are eligible for tax benefits under Section 80C of the Income Tax Act, 1961. Also any sum received under this plan is exempt from tax under Section 10(10D) of the Income Tax Act, 1961 and are subject to amendments made therein from time to time.

Fund Manager: Mr. Saravana Kumar

PERFORMANCE - TATA AIG APEX RETURN LOCK-IN FUND (NAV [in Rs.] as on 29-Jan-10 is 10.5700)

Note: The investment income and prices may go down as well as up.

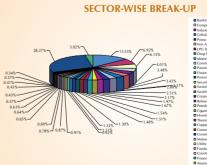
PORTFOLIO		
Instrument	Industry	% of NAV
Equity	maasay	68.71
Reliance Industries Ltd	Refinery	6.21
Infosys Technologies Ltd	Computer Software	4.84
ICICI Bank Ltd	Banking Services	4.04
HDFC Bank	Banking Services	3.67
Larsen And Toubro Ltd	Industrial Contracts & Turnkey Projects	3.48
ITC Ltd	Cigarettes	3.43
State Bank Of India	Banking Services	3.09
Oil & Natural Gas Corp Ltd	Petroleum Oil	3.09
	Housing Finance Services	
HDFC Ltd	Prime Movers	2.80
Bharat Heavy Electricals Ltd Bharti Airtel Ltd	Cellular Mobile Phone Service	2.51 2.50
Axis Bank Ltd	Banking Services	2.14
Jindal Steel & Power Ltd	Iron And Steel	1.97
Sterlite Industries (India) Ltd	Copper & Copper Products	1.67
Gail India Ltd	LPG Storage And Distribution	1.54
Wipro Ltd	Computer Software	1.31
Hindustan Unilever Ltd	Cosmetics/Soaps/Toiletries/Detergents	1.30
Crompton Greaves Ltd	Motors & Generators	1.22
NTPC Ltd	Thermal Electricity	1.16
Cairn India Ltd	Petroleum Oil	1.01
Reliance Infrastructure	Thermal Electricity	1.01
Mahindra And Mahindra Ltd	Utility Vehicles Including Jeeps	0.91
Maruti Suzuki India Ltd	Passenger Cars & Multi Utility Vehicles	0.87
Sun Pharmaceutical Industries Ltd	Drug Formulations	0.86
Grasim Industries Ltd	Cement	0.85
Steel Authority Of India Ltd	Finished Steel	0.78
Bharat Petroleum Corp Ltd	Refinery	0.71
Infrastructure Dev Fin Co Ltd	Finance Related Allied Activities	0.69
DLF Ltd	Construction/Erection and Maintenance of Power	0.65
Power Grid Corp Of India Ltd	Power Transmission Line Services	0.64
Power Finance Corp Ltd	Financial Institutions	0.63
Cipla Ltd	Drug Formulations	0.62
Reliance Capital Ltd	Securities And Stock Traders	0.57
Ivrcl Infrastructures & Projects Ltd	Construction Of Roads, Bridges, Tunnels Etc.	0.56
Bajaj Auto Ltd - New Shs	Motorcycles	0.56
Hero Honda Motors Ltd	Motorcycles	0.55
Hindalco Industries Ltd	Aluminium, Unwrought	0.43
Siemens India Ltd	Switching Apparatus	0.43
PTC India Ltd	Trade In Minerals & Energy Sources	0.41
Punjab National Bank	Banking Services	0.41
Reliance Communication Ltd	Cellular Mobile Phone Service	0.39
Idea Cellular Ltd	Cellular Mobile Phone Service	0.38
ABB Ltd	Switchgears	0.37
Jaiprakash Associates Ltd	Construction Of Roads, Bridges, Tunnels Etc.	0.36
Ambuja Cements Ltd	Cement	0.35
Tata Motors Ltd	Heavy Commercial Vehicles	0.34
ACC Ltd	Cement	0.31
Corporate Bonds		28.27
National Housing Bank 2018	AAA	9.27
Nabard -ZCB - 2019	AAA	9.25
10.60% IRFC 2018	AAA	6.25
9.90% HDFC 2018	AAA	3.50
Cash Bank & Others		3.02
Cash Bank & Others		3.02
Net Assets		100.00
L	++	

ASSET ALLOCATION	% to NAV
Equity	68.71
Corporate Bonds	28.27
Cash, Bank & Others	3.02
Net Assets	100.00



SECTOR STRATEGY

Sector	% to NAV
Banking Services	13.53
Refinery	6.92
Computer Software	6.15
Petroleum Oil	4.01
Industrial Contracts & Turnkey Projects	3.48
Cigarettes	3.43
Cellular Mobile Phone Service	3.27
Housing Finance Services	2.80
Prime Movers	2.51
Thermal Electricity	2.17
Iron And Steel	1.97
Copper & Copper Products	1.67
LPG Storage And Distribution	1.54
Cement	1.51
Drug Formulations	1.48
Cosmetics/Soaps/Toiletries/Detergents	1.30
Motors & Generators	1.22
Motorcycles	1.11
Construction Of Roads, Bridges, Tunnels Etc.	0.92
Utility Vehicles Including Jeeps	0.91
Passenger Cars & Multi Utility Vehicles	0.87
Finished Steel	0.78
Finance Related Allied Activities	0.69
Construction/Erection and Maintenance of Power	0.65
Power Transmission Line Services	0.64
Financial Institutions	0.63
Securities And Stock Traders	0.57
Aluminium, Unwrought	0.43
Switching Apparatus	0.43
Trade In Minerals & Energy Sources	0.41
Switchgears	0.37
Heavy Commercial Vehicles	0.34
Corporate Bonds	28.27
Cash Bank & Others	3.02
Total	100.00



Beaking previous
Compare software
Reduction Contracts. A Turkity Projects
Reduction Contracts. A Reduction Reduction
Reduction Reduction Reduction
Reduction Reduction
Reduction
Reduction
Reduction
Reduction
Reduction
Reduction
Reduction
Reduction
Reduction
Reduction
Reduction
Reduction
Reduction
Reduction
Reduction
Reduction
Reduction
Reduction
Reduction
Reduction
Reduction
Reduction
Reduction
Reduction
Reduction
Reduction
Reduction
Reduction
Reduction
Reduction
Reduction
Reduction
Reduction
Reduction
Reduction
Reduction
Reduction
Reduction
Reduction
Reduction
Reduction
Reduction
Reduction
Reduction
Reduction
Reduction
Reduction
Reduction
Reduction
Reduction
Reduction
Reduction
Reduction
Reduction
Reduction
Reduction
Reduction
Reduction
Reduction
Reduction
Reduction
Reduction
Reduction
Reduction
Reduction
Reduction
Reduction
Reduction
Reduction
Reduction
Reduction
Reduction
Reduction
Reduction
Reduction
Reduction
Reduction
Reduction
Reduction
Reduction
Reduction
Reduction
Reduction
Reduction
Reduction
Reduction
Reduction
Reduction
Reduction
Reduction
Reduction
Reduction
Reduction
Reduction
Reduction
Reduction
Reduction
Reduction
Reduction
Reduction
Reduction
Reduction
Reduction
Reduction
Reduction
Reduction
Reduction
Reduction
Reduction
Reduction
Reduction
Reduction
Reduction
Reduction
Reduction
Reduction
Reduction
Reduction
Reduction
Reduction
Reduction
Reduction
Reduction
Reduction
Reduction
Reduction
Reduction
Reduction
Reduction
Reduction
Reduction
Reduction
Reduction
Reduction
Reduction
Reduction
Reduction
Reduction
Reduction
Reduction
Reduction
Reduction
Reduction
Reduction
Reduction
Reduction
Reduction
Reduction
Reduction
Reduction
Reduction
Reduction
Reduction
Reduction
Reduction
Reduction
Reduction
Reduction
Reduction
Reduction
Reduction
Reduction
Reduction
Reduction
Reduction
Reduction
Reduction
Reduction
Reduction
Reduction
Reduction
Reduction
Reduction
Reduction
Reduction
Reduction

Infrastructure Fund

Investment Report January, 2010

Investment Objective: The Investment Objective of the Scheme is to provide long-term capital appreciation by investing predominantly in a diversified basket of equity and equity related securities of companies engaged in or expected to benefit directly or indirectly from the growth and development of infrastructure.

NAV Calculation: Daily

Tax Benefits: Premiums paid under this plan are eligible for tax benefits under Section 80C of the Income Tax Act, 1961. Also any sum received under this plan is exempt from tax under Section 10(10D) of the Income Tax Act, 1961 and are subject to amendments made therein from time to time.

Fund Manager: Mr. Saravana Kumar

PERFORMANCE - INFRASTRUCTURE FUND (NAV [in Rs.] as on 29-Jan-10 is 9.8600)

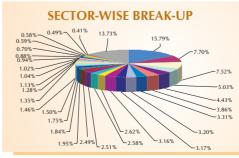
SECTOR STRATEGY

Sector	% to NAV
Banking Services	15.79
Refinery	7.70
Industrial Contracts & Turnkey Projects	7.52
Construction Of Roads, Bridges, Tunnels Etc.	5.03
Thermal Electricity	4.43
Finished Steel	3.86
Diversified	3.31
Cement	3.20
Copper & Copper Products	3.17
Prime Movers	3.16
Motors & Generators	2.62
Cellular Mobile Phone Service	2.58
Housing Finance Services	2.51
LPG Storage And Distribution	2.49
Paints & Varnishes	1.95
Coal Based Thermal Electricity	1.84
Towers & Lattice Masts	1.75
Shipping	1.50
Heavy Commercial Vehicles	1.46
Switching Apparatus	1.35
Transport Services Support Systems	1.28
Material Handling Equipments	1.13
Steel	1.04
Construction/erection and maintenance of power.	1.02
Infrastructure developers and operator	0.94
Construction/Erection and Maintenance of Power	0.88
Hydro Electricity	0.70
Civil Engineering	0.59
Lng Storage And Distribution	0.58
Civil engineering works	0.49
Electronics	0.41
Cash Bank & Others	13.73
Total	100.00



ASSET ALLOCATION	% to NAV
Equity	86.27
Cash, Bank & Others	13.73
Net Assets	100.00

PORTFOLIO			
Instrument	Industry	% of NAV	
Equity		86.27	
Reliance Industries Ltd	Refinery	7.70	
Larsen And Toubro Ltd	Industrial Contracts & Turnkey Projects	4.49	
ICICI Bank Ltd	Banking Services	4.37	
Axis Bank Ltd	Banking Services	3.24	
Sterlite Industries (India) Ltd	Copper & Copper Products	3.17	
Bharat Heavy Electricals Ltd	Prime Movers	3.16	
Bank Of Baroda	Banking Services	3.03	
Crompton Greaves Ltd	Motors & Generators	2.62	
State Bank Of India	Banking Services	2.60	
Bharti Airtel Ltd	Cellular Mobile Phone Service	2.58	
HDFC Bank	Banking Services	2.57	
HDFC Ltd	Housing Finance Services	2.51	
Gail India Ltd	LPG Storage And Distribution	2.49	
Tata Steel Ltd	Finished Steel	2.39	
NTPC Ltd	Thermal Electricity	2.25	
Reliance Infrastructure	Thermal Electricity	2.17	
Sintex Industries Ltd	Diversified	1.99	
Ultratech Cement Ltd	Cement	1.96	
Asian Paints (India) Ltd	Paints & Varnishes	1.95	
Bgr Energy Systems Ltd	Industrial Contracts & Turnkey Projects	1.92	
Cesc Ltd	Coal Based Thermal Electricity	1.84	
lyoti Structures Ltd	Towers & Lattice Masts	1.75	
Jaiprakash Associates Ltd	Construction Of Roads, Bridges, Tunnels Etc.	1.74	
Nagarjuna Cons Co Ltd	Construction Of Roads, Bridges, Tunnels Etc.	1.68	
Ivrcl Infrastructures & Projects Ltd	Construction Of Roads, Bridges, Tunnels Etc.	1.62	
Great Eastern Shipping Co Ltd	Shipping	1.50	
Steel Authority Of India Ltd	Finished Steel	1.47	
Tata Motors Ltd	Heavy Commercial Vehicles	1.46	
Siemens India Ltd	Switching Apparatus	1.35	
Voltas Limited	Diversified	1.32	
Container Corp Of India Ltd	Transport Services Support Systems	1.28	
Shree Cement Ltd	Cement	1.24	
Mcnally Bharat Engineering Co Ltd	Material Handling Equipments	1.13	
Alstom Projects India Ltd	Industrial Contracts & Turnkey Projects	1.11	
Jsw Steel Limited	Steel	1.04	
Kec International Ltd	Construction/erection and maintenance of power	1.02	
Mundra Port And Sez Ltd	Infrastructure developers and operator	0.94	
DLF Ltd	Construction/Erection and Maintenance of Power	0.88	
NHPC Ltd	Hydro Electricity	0.70	
Punj Lloyd Ltd	Civil Engineering	0.59	
Gujarat State Petronet Ltd	Lng Storage And Distribution	0.58	
Lanco Infratech Ltd	Civil engineering works	0.49	
Bharat Electronics Ltd	Electronics	0.41	
Cash Bank & Others		13.73	
Cash Bank & Others		13.73	
Net Assets		100.00	



Industrial Contracts & Turnkey Projects	
Thermal Electricity	
Diversified	
Copper & Copper Products	
Motors & Generators	
Housing Finance Services	
Paints & Vamishes	
Towers & Lattice Masts	
Heavy Commercial Vehicles	
Transport Services Support Systems	
Steel	
Infrastructure developers and operator	
Hydro Electricity	
Lng Storage And Distribution	
Electronics	
Refinery	
Construction Of Roads, Bridges, Tunnels Etc.	
Finished Steel	
Cement Common Comm	
Prime Movers	
Cellular Mobile Phone Service	
LPG Storage And Distribution	
Coal Based Thermal Electricity	
Shipping	
Switching Apparatus	
Material Handling Equipments	
Construction/erection and maintenance of power.	
Construction/Erection and Maintenance of Power	
Civil Engineering	
Civil engineering works	
Cash Bank & Others	

Super Select **Equity Fund**

Investment Report January, 2010

Investment Objective: The primary investment objective of the fund is to provide income distribution over a period of medium to long term while at all times emphasizing the importance of capital appreciation. The fund will invest significant amount in equity and equity linked instruments specifically excluding companies predominantly dealing in Gambling, Lotteries/Contests, Animal Produce, Liquor, Tobacco, Entertainment (Films, TV etc) Hotels, Banks and Financial Institutions.

NAV Calculation: Daily

Tax Benefits: Premiums paid under this plan are eligible for tax benefits under Section 80C of the Income Tax Act, 1961. Also any sum received under this plan is exempt from tax under Section 10(10D) of the Income Tax Act, 1961 and are subject to amendments made therein from time to time.

Fund Manager: Mr. Saravana Kumar

PERFORMANCE - SUPER SELECT EQUITY FUND (NAV [in Rs.] as on 29-Jan-10 is 9.9780)

Note: The investment income and prices may go down as well as up.

PORTFOLIO		
Instrument	Industry	% of NAV
Equity		70.42
Reliance Industries Ltd	Refinery	7.20
Infosys Technologies Ltd	Computer Software	5.96
Larsen And Toubro Ltd	Industrial Contracts & Turnkey Projects	3.92
Bharat Heavy Electricals Ltd	Prime Movers	3.31
Crompton Greaves Ltd	Motors & Generators	2.99
Cadila Healthcare Ltd	Drug formulations	2.46
Bajaj Auto Ltd - New Shs	Motorcycles	2.40
Oil & Natural Gas Corp Ltd	Petroleum Oil	2.26
Cipla Ltd	Drug Formulations	2.18
Bharti Airtel Ltd	Cellular Mobile Phone Service	2.11
Mphasis Ltd	Computer software	2.10
Maruti Suzuki India Ltd	Passenger Cars & Multi Utility Vehicles	2.09
Castrol India Ltd	Lube oils & lubricants	2.08
Ultratech Cement Ltd	Cement	1.92
Patni Computer Systems Ltd	Computer Software	1.91
Gail India Ltd	LPG Storage And Distribution	1.90
Glaxosmithkline Consumer Healthcare Ltd	Drug Formulations	1.82
Jindal Steel & Power Ltd	Iron And Steel	1.73
Container Corp Of India Ltd	Transport Services Support Systems	1.68
Hindustan Unilever Ltd	Cosmetics/Soaps/Toiletries/Detergents	1.67
Lupin Ltd	Drugs & Pharmaceuticals	1.64
Gujarat Gas Company Ltd	LNG Storage & Distribution	1.61
Exide Industries Ltd	Storage Batteries	1.54
Steel Authority Of India Ltd	Finished Steel	1.48
Wipro Ltd	Computer Software	1.34
Asian Paints (India) Ltd	Paints & Varnishes	1.27
Mundra Port And Sez Ltd	Infrastructure developers and operator	1.23
NTPC Ltd	Thermal Electricity	1.18
Dabur India Ltd	Cosmetics/Soaps/Toiletries/Detergents	1.11
Siemens India Ltd	Switching Apparatus	0.88
Abb Ltd	Switchgears	0.70
Divi'S Laboratories Ltd	Pharmaceuticals	0.63
United Phosphorus Ltd	Pesticides & Pesticide Intermediates, Nec	0.53
Sesa Goa Ltd	Minerals	0.48
Colgate-Palmolive (India) Ltd	Preparation For Oral Or Dental Hygiene	0.37
Alstom Projects India Ltd	Industrial Contracts & Turnkey Projects	0.36
Hero Honda Motors Ltd	Motorcycles	0.16
Marico Ltd	Edible Oils	0.14
Bharat Electronics Ltd	Electronics	0.10
Cash Bank & Others(Non Interest Bearing Securities)		29.58
Cash Bank & Others(Non Interest Bearing Securities)		29.58
Net Assets		100.00



SECTOR STRATEGY

Sector	% to NAV
Computer Software	11.31
Refinery	7.20
Drug Formulations	6.46
Industrial Contracts & Turnkey Projects	4.28
Prime Movers	3.31
Motors & Generators	2.99
Cosmetics/Soaps/Toiletries/Detergents	2.77
Motorcycles	2.57
Petroleum Oil	2.26
Cellular Mobile Phone Service	2.11
Passenger Cars & Multi Utility Vehicles	2.09
Lube oils & lubricants	2.08
Cement	1.92
LPG Storage And Distribution	1.90
Iron And Steel	1.73
Transport Services Support Systems	1.68
Drugs & Pharmaceuticals	1.64
LNG Storage & Distribution	1.61
Storage Batteries	1.54
Finished Steel	1.48
Paints & Varnishes	1.27
Infrastructure developers and operator	1.23
Thermal Electricity	1.18
Switching Apparatus	0.88
Switchgears	0.70
Pharmaceuticals	0.63
Pesticides & Pesticide Intermediates, Nec	0.53
Minerals	0.48
Preparation For Oral Or Dental Hygiene	0.37
Edible Oils	0.14
Electronics	0.10
Cash Bank & Others(Non Interest Bearing Securities)	29.58
Total	100.00

SECTOR-WISE BREAK-UP
 Computer Solution Computer Sol

ASSET ALLOCATION	% to NAV
Equity	70.42
Cash, Bank and Others	
Non Interest Bearing Securities	29.58
Net Assets	100.00

Tata AIG APEX Return Lock-In Fund 2

Investment Report January, 2010

Investment Objective: The investment objective for Apex Return Lock-in Fund II is to use the participation in an actively managed well diversified equity portfolio of large cap companies to generate capital appreciation and use high credit quality debt instruments to lock-in that capital appreciation. The initial asset allocation in equities is targeted at 80% to 100%.

NAV Calculation: Daily

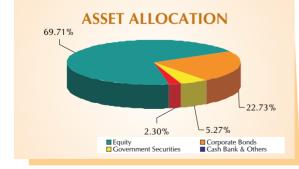
Tax Benefits: Premiums paid under this plan are eligible for tax benefits under Section 80C of the Income Tax Act, 1961. Also any sum received under this plan is exempt from tax under Section 10(10D) of the Income Tax Act, 1961 and are subject to amendments made therein from time to time.

Fund Manager: Mr. Saravana Kumar

PERFORMANCE - TATA AIG APEX RETURN LOCK-IN FUND 2 (NAV [in Rs.] as on 29-Jan-10 is 9.8290)

SECTOR STRATEGY

Sector	% to NAV
Banking Services	13.57
Refinery	6.45
Computer Software	5.98
Cigarettes	3.43
Thermal Electricity	3.42
Industrial Contracts & Turnkey Projects	3.20
Petroleum Oil	2.95
Housing Finance Services	2.67
Finished Steel	2.61
Cellular Mobile Phone Service	2.43
Prime Movers	2.30
Copper & Copper Products	1.73
Construction Of Roads, Bridges, Tunnels Etc.	1.61
Iron And Steel	1.57
Drug Formulations	1.55
LPG Storage And Distribution	1.40
Cosmetics/Soaps/Toiletries/Detergents	1.39
Heavy Commercial Vehicles	1.36
Cement	1.30
Motorcycles	1.14
Motors & Generators	1.12
Utility Vehicles Including Jeeps	1.01
Passenger Cars & Multi Utility Vehicles	1.01
Trade In Minerals & Energy Sources	0.94
Aluminium, Unwrought	0.78
Securities And Stock Traders	0.69
Finance Related Allied Activities	0.62
Construction/Erection and Maintenance of Power	0.61
Switchgears	0.47
Switching Apparatus	0.40
Corporate Bonds	22.73
Government Securities	5.27
Cash Bank & Others	2.30
Total	100.00



ASSET ALLOCATION	% to NAV
Equity	69.71
Corporate Bonds	22.73
Government Securities	5.27
Cash Bank & Others	2.30
Net Assets	100.00

PORTFOLIO		
Instrument	Industry	% of NAV
Equity	, ,	69.71
Reliance Industries Ltd	Refinery	5.72
Infosys Technologies Ltd	Computer Software	4.56
ICICI Bank Ltd	Banking Services	4.01
ITC Ltd	Cigarettes	3.43
HDFC Bank	Banking Services	3.26
Larsen And Toubro Ltd	Industrial Contracts & Turnkey Projects	3.20
State Bank Of India	Banking Services	2.74
HDFC Ltd	Housing Finance Services	2.67
Bharti Airtel Ltd	Cellular Mobile Phone Service	2.43
Bharat Heavy Electricals Ltd	Prime Movers	2.30
Oil & Natural Gas Corp Ltd	Petroleum Oil	1.96
Axis Bank Ltd	Banking Services	1.79
Tata Steel Ltd	Finished Steel	1.77
Sterlite Industries (India) Ltd	Copper & Copper Products	1.73
Jindal Steel & Power Ltd	Iron And Steel	1.57
Wipro Ltd	Computer Software	1.42
Gail India Ltd	LPG Storage And Distribution	1.40
Hindustan Unilever Ltd	Cosmetics/Soaps/Toiletries/Detergents	1.39
Tata Motors Ltd	Heavy Commercial Vehicles	1.36
Ultratech Cement Ltd	Cement	1.30
NTPC Ltd	Thermal Electricity	1.28
Tata Power Co Ltd	Thermal Electricity	1.20
Crompton Greaves Ltd	Motors & Generators	1.12
Bank Of Baroda	Banking Services	1.09
Jaiprakash Associates Ltd	Construction Of Roads, Bridges, Tunnels Etc.	1.07
Mahindra And Mahindra Ltd	Utility Vehicles Including Jeeps	1.01
Maruti Suzuki India Ltd	Passenger Cars & Multi Utility Vehicles	1.01
Cairn India Ltd	Petroleum Oil	0.98
PTC India Ltd	Trade In Minerals & Energy Sources	0.94
Reliance Infrastructure	Thermal Electricity	0.94
Cipla Ltd	Drug Formulations	0.86
Steel Authority Of India Ltd	Finished Steel	0.84
Bajaj Auto Ltd - New Shs	Motorcycles	0.78
Hindalco Industries Ltd	Aluminium, Unwrought	0.78
Bharat Petroleum Corp Ltd	Refinery	0.73
Sun Pharmaceutical Industries Ltd	Drug Formulations	0.69
Reliance Capital Ltd	Securities And Stock Traders	0.69
Punjab National Bank	Banking Services	0.68
Infrastructure Dev Fin Co Ltd	Finance Related Allied Activities	0.62
DLF Ltd	Construction/Erection and Maintenance of Power	0.61
IVRCL Infrastructures & Projects Ltd ABB Ltd	Construction Of Roads, Bridges, Tunnels Etc.	0.54
ABB Ltd Siemens India I td	Switchgears	
	Switching Apparatus	0.40
Hero Honda Motors Ltd Government Securities	Motorcycles	0.35
6.35% GOI 2020	Courseine	5.27 5.27
Corporate Bonds	Sovereign	22.73
8.60% IRFC 2019	ААА	5.80
8.60% IKFC 2019 8.72% RECL 2019	AAA	5.80
8.60% PFC 2019	AAA AAA	5.73
Nabard -ZCB - 2019	AAA	5.44
Cash Bank & Others	000	2.30
Cash Bank & Others		2.30
Net Assets		100.00
INCL ASSOLS		100.00

SECTOR-WISE BREAK-UP



Super 110% Capital Growth Fund

Investment Report January, 2010

Investment Objective: The key objective of the fund is to provide steady returns to the policyholder with the assurance of protecting the capital at atleast 110% of the capital.

NAV Calculation: Daily

Tax Benefits: Premiums paid under this plan are eligible for tax benefits under Section 80C of the Income Tax Act, 1961. Also any sum received under this plan is exempt from tax under Section 10(10D) of the Income Tax Act, 1961 and are subject to amendments made therein from time to time.

Rating

Total

Cash, Bank & Others

Fund Manager: Mr. Saravana Kumar

PERFORMANCE - SUPER 110% CAPITAL GROWTH FUND (NAV [in Rs.] as on 29-Jan-10 is 10.0140)

PORTFOLIO		
Instrument	Rating	
Cash, Bank & Others		100.00
Cash, Bank & Others		100.00
Net Assets		100.00

5615	100.00
Asset Allocation	
-100.00%	

Cash, Bank & Others

ASSET ALLOCATION	% to NAV
Cash, Bank & Others	100.00
Net Assets	100.00



% to NAV

100.00

100.00



Super Select Equity Pension Fund

Investment Report January, 2010

Investment Objective: The primary investment objective of the fund is to provide income distribution over a period of medium to long term while at all times emphasizing the importance of capital appreciation. The fund will invest significant amount in equity and equity linked instruments specifically excluding companies predominantly dealing in Gambling, Lotteries/Contests, Animal Produce, Liquor, Tobacco, Entertainment (Films, TV etc) Hotels, Banks and Financial Institutions.

NAV Calculation: Daily

Tax Benefits: Premiums paid under this plan are eligible for tax benefits under Section 80C of the Income Tax Act, 1961. Also any sum received under this plan is exempt from tax under Section 10(10D) of the Income Tax Act, 1961 and are subject to amendments made therein from time to time.

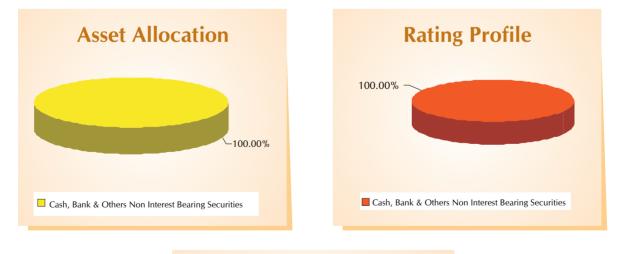
Fund Manager: Mr. Saravana Kumar

PERFORMANCE - SUPER SELECT EQUITY PENSION FUND (NAV [in Rs.] as on 29-Jan-10 is 10.0390)

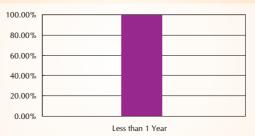
PORTFOLIO		
Instrument	Rating	% of NAV
Cash, Bank & Others (Non Interest Bearing Securities)		100.00
Cash, Bank & Others (Non Interest Bearing Securities)		100.00
Net Assets		100.00

ASSET ALLOCATION	
Instrument	% of NAV
Cash, Bank & Others (Non Interest Bearing Securities)	100.00
Total	100.00

Rating	
Instrument	% of NAV
Cash, Bank & Others (Non Interest Bearing Securities)	100.00
Total	100.00



MATURITY PROFILE



Apex Pension Investment Fund (10 Years Term)

Investment Report January, 2010

Investment Objective: The investment objective for Apex Pension Investment Fund (10 Years) is to provide capital protection with a high level of safety and liquidity through judicious investment in high quality short-term debt. The strategy is to generate better returns with low level of risk through investment is fixed interest securities having short term maturity profile. The risk profile of the fund is very low and asset allocation will be upto 100% in Money Markets and Cash.

NAV Calculation: Daily

Tax Benefits: Premiums paid under this plan are eligible for tax benefits under Section 80C of the Income Tax Act, 1961. Also any sum received under this plan is exempt from tax under Section 10(10D) of the Income Tax Act, 1961 and are subject to amendments made therein from time to time.

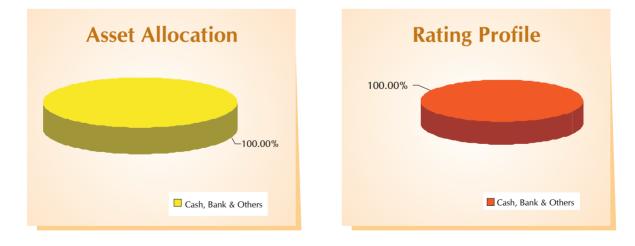
Fund Manager: Mr. Saravana Kumar

PERFORMANCE - APEX PENSION INVESTMENT FUND (10 YEARS TERM) (NAV [in Rs.] as on 29-Jan-10 is 10.0000

PORTFOLIO		
Instrument	Rating	% of NAV
Cash, Bank & Others		100.00
Cash, Bank & Others		100.00
Net Assets		100.00

ASSET ALLOCATION	
Instrument	% of NAV
Cash, Bank & Others	100.00
Total	100.00

Rating	
Instrument	% of NAV
Cash, Bank & Others	100.00
Total	100.00



 MATURITY PROFILE

 100.00%

 80.00%

 60.00%

 20.00%

 0.00%

 Less than 1 Year

Apex Pension Investment Fund (15 Years Term)

Investment Report January, 2010

Investment Objective: The investment objective for Apex Pension Investment Fund (15 Years) is to provide capital protection with a high level of safety and liquidity through judicious investment in high quality short-term debt. The strategy is to generate better returns with low level of risk through investment is fixed interest securities having short term maturity profile. The risk profile of the fund is very low and asset allocation will be upto 100% in Money Markets and Cash.

NAV Calculation: Daily

Tax Benefits: Premiums paid under this plan are eligible for tax benefits under Section 80C of the Income Tax Act, 1961. Also any sum received under this plan is exempt from tax under Section 10(10D) of the Income Tax Act, 1961 and are subject to amendments made therein from time to time.

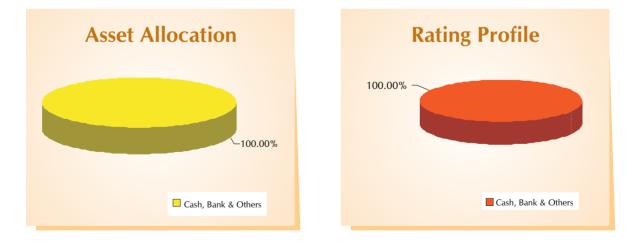
Fund Manager: Mr. Saravana Kumar

PERFORMANCE - APEX PENSION INVESTMENT FUND (15 YEARS TERM) (NAV [in Rs.] as on 29-Jan-10 is 10.0000

PORTFOLIO		
Instrument	Rating	% of NAV
Cash, Bank & Others		100.00
Cash, Bank & Others		100.00
Net Assets		100.00

ASSET ALLOCATION	
Instrument	% of NAV
Cash, Bank & Others	100.00
Total	100.00

Rating	
Instrument	% of NAV
Cash, Bank & Others	100.00
Total	100.00





Apex Pension Investment Fund (20 Years Term)

Investment Report January, 2010

Investment Objective: The investment objective for Apex Pension Investment Fund (20 Years) is to provide capital protection with a high level of safety and liquidity through judicious investment in high quality short-term debt. The strategy is to generate better returns with low level of risk through investment is fixed interest securities having short term maturity profile. The risk profile of the fund is very low and asset allocation will be upto 100% in Money Markets and Cash.

NAV Calculation: Daily

Tax Benefits: Premiums paid under this plan are eligible for tax benefits under Section 80C of the Income Tax Act, 1961. Also any sum received under this plan is exempt from tax under Section 10(10D) of the Income Tax Act, 1961 and are subject to amendments made therein from time to time.


Fund Manager: Mr. Saravana Kumar

PERFORMANCE - APEX PENSION INVESTMENT FUND (20 YEARS TERM) (NAV [in Rs.] as on 29-Jan-10 is 10.0000

PORTFOLIO		
Instrument	Rating	% of NAV
Cash, Bank & Others		100.00
Cash, Bank & Others		100.00
Net Assets		100.00

ASSET ALLOCATION	
Instrument	% of NAV
Cash, Bank & Others	100.00
Total	100.00

Rating	
Instrument	% of NAV
Cash, Bank & Others	100.00
Total	100.00





Apex Pension Investment Fund SP

Investment Report January, 2010

Investment Objective: The investment objective for Apex Plus Investment Fund is to provide capital protection with a high level of safety and liquidity through judicious investment in high quality short-term debt. The strategy is to generate better returns with low level of risk through investment is fixed interest securities having short term maturity profile. The risk profile of the fund is very low and asset allocation will be upto 100% in Money Markets and Cash.

NAV Calculation: Daily

Tax Benefits: Premiums paid under this plan are eligible for tax benefits under Section 80C of the Income Tax Act, 1961. Also any sum received under this plan is exempt from tax under Section 10(10D) of the Income Tax Act, 1961 and are subject to amendments made therein from time to time.

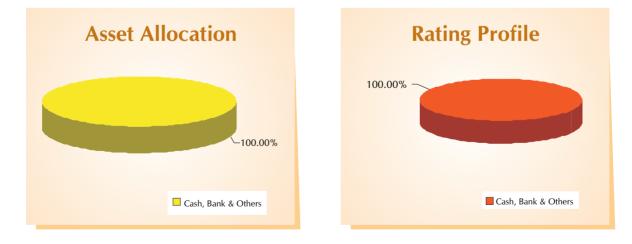
Fund Manager: Mr. Saravana Kumar

PERFORMANCE - APEX PENSION INVESTMENT FUND SP (NAV [in Rs.] as on 29-Jan-10 is 9.9990

PORTFOLIO		
Instrument	Rating	% of NAV
Cash, Bank & Others		100.00
Cash, Bank & Others		100.00
Net Assets		100.00

ASSET ALLOCATION	
Instrument	% of NAV
Cash, Bank & Others	100.00
Total	100.00

Rating	
Instrument	% of NAV
Cash, Bank & Others	100.00
Total	100.00





Whole Life Aggressive Growth Fund

Investment Report January, 2010

Investment Objective: The primary investment objective of the fund is to maximise the returns with medium to high risk.

NAV Calculation: Daily

Tax Benefits: Premiums paid under this plan are eligible for tax benefits under Section 80C of the Income Tax Act, 1961. Also, any sum received under this plan is exempt from tax under Section 10(10D) of the Income Tax Act, 1961 and are subject to amendments made therein from time to time.

Fund Manager: Mr. Saravana Kumar

PERFORMANCE - WHOLE LIFE AGGRESSIVE GROWTH FUND (NAV [in Rs.] as on 29-Jan-10 is 12.9730)

PERIOD	DATE	NAV	NAV Change	INDEX Change	ASSET ALLOCATION	% to NAV
Last 1 Month	31-Dec-09	13.3750	-3.01%	-3.79%	Equity	64.75
Last 3 Months	30-Oct-09	12.6020	2.94%	2.96%	Corporate Bonds	26.56
Last 6 Months	31-Jul-09	12.2660	5.76%	4.17%	Cash, Bank & Others	8.69
Last 1 Year	30-Jan-09	8.9920	44.27%	47.03%	Net Assets	100.00
Since Inception	08-Jan-07	10.0000	8.88%	7.03%	L	1

Note: The investment income and prices may go down as well as up. "Since Inception" period returns are calculated as per CAGR.

Industry % of NAV guity 64.75 eliance Industries Ltd Refinery 4.76 ifosys Technologies Ltd Computer Software 4.03 JCI Bank Ltd Banking Services 3.14 C Ltd Cigarett Contracts & Turnkey Projects 2.65 Jreck Bank Ing Services 2.47 DFC Bank Banking Services 2.47 harat Heavy Electricals Ltd Prime Movers 2.18 Late Bank Of India Banking Services 1.95	PORTFOLIO		penou returns are
eliance Industries Ltd Refinery 4,76 (Cl Bank Ltd Computer Software) 4,76 (Cl Bank Ltd Construction Character & Turnkey Projects 3,14 (Cl Bank Ltd Construct & Turnkey Projects 2,25 DFC Bank Computer Software 2,47 hard Heavy Electricals Ltd Prime Movers 2,18 Banking Services 1,95 (Cl Bank Construction Ltd Banking Services 1,95 (Cl Bank Construction Ltd Banking Services 1,94 (Cl Bank Construction Ltd Construction Construction Ltd Construction Ltd Construction Ltd Construction Construction Ltd Construction Construction Ltd Construction Construction Ltd Construction C	Instrument	Industry	% of NAV
forsy: Technologies Ind Computer Software 4.03 CI.B. and Lub Banking Services 3.14 CI.M. Cigareties 2.65 DPC Earsh Banking Services 2.15 DPC Earsh Banking Services 1.95 Bank Off India Banking Services 1.94 DPC Lind Housing Finance Services 1.94 Disk Manual Cas Cop Lud Petrolem Mol Throne Service 1.66 DPC Lind Housing Services 1.36 Disk Manual Cas Cop Lud Petrolem Mol Throne Service 1.31 Disk Manual Cas Cop Lud Petrolem Mol Throne Service 1.31 Disk Manual Cas Cop Lud Petrolem Mol Throne Service 1.31 Disk Manual Cas Cop Lud Petrolem Mol Throne Service 1.31 Disk Manual Cas Cop Lud Computer Software 1.31 Disk Manual Cas Cop Lud Computer Software 1.35 Disk Manual Cas Cop Lud Construction Of Roads, Bridges, Tunnels Etc. 1.05 Option Cas	Equity		
Citd Cigareties 2.65 JDPC Bank Banking Services 2.47 JDPC Bank Banking Services 2.47 Jara Bank Of India Id Banking Services 1.95 Jara Bank Of India Id Banking Services 1.94 Jara Bank Of India Id Banking Services 1.94 Jara Bank Of India Id Cellular Mobile Phone Service 1.74 Jara Steel Id Cellular Mobile Phone Service 1.74 Jara Steel Id Cellular Mobile Phone Service 1.31 Jara Steel Id Banking Services 1.31 Jara Steel Id Gorper & Copper Products 1.66 Jara Steel Id Computer Software 1.13 Jara Steel Id Computer Software 1.13 Jara Steel Id Computer Software 1.13 Jara Steel Id Computer Software 1.02 Jara Steel Id Computer Software 1.03 Jara Steel Id Computer Software 1.03 Jara Steel Id Computer Software 0.04 Jara State Pernone I Id Parints & V	Reliance Industries Ltd	Refinery	4.76
Citd Cigareties 2.65 JDPC Bank Banking Services 2.47 JDPC Bank Banking Services 2.47 Jara Bank Of India Id Banking Services 1.95 Jara Bank Of India Id Banking Services 1.94 Jara Bank Of India Id Banking Services 1.94 Jara Bank Of India Id Cellular Mobile Phone Service 1.74 Jara Steel Id Cellular Mobile Phone Service 1.74 Jara Steel Id Cellular Mobile Phone Service 1.31 Jara Steel Id Banking Services 1.31 Jara Steel Id Gorper & Copper Products 1.66 Jara Steel Id Computer Software 1.13 Jara Steel Id Computer Software 1.13 Jara Steel Id Computer Software 1.13 Jara Steel Id Computer Software 1.02 Jara Steel Id Computer Software 1.03 Jara Steel Id Computer Software 1.03 Jara Steel Id Computer Software 0.04 Jara State Pernone I Id Parints & V	ntosys Lechnologies Ltd		4.03
arsen And Toubro Ltd Industrial Contracts & Tumkey Projects 2.59 DPC Bank Bank Ming Services 2.14 barat Heavy Electricals Ltd Prime Movers 2.18 barat Jane Mind Bank Ming Services 1.93 barat Jane Ltd Bank Ming Services 1.94 barat Jane Ltd Bank Ming Services 1.94 barat Jane Ltd Cellular Mobile Phone Service 1.74 bit Antral Gas Corp Ltd Petroleum Oll 1.66 control Creaves Ltd Motors & Generators 1.31 ata Steel Ltd Universited 1.21 binneria And Mandra Ltd Universited 1.16 contract And Strang Services 1.13 1.16 binneria And Mandra Ltd Universited 1.06 contract Industries And Strang Services 1.06 1.06 contract Industries And Strang Services 1.02 1.06 contract Industries Id Doversite And Strange Services 0.98 contract Industries Id Doversite And Strange Services 0.87 contres Industries Id Doversitenindustries Id<	CICI BANK LTO		3.14
ate BankO India Banking Services 1.93 by C. Uu Banking Services 1.94 by C. Uu Housing Finance Services 1.94 by A. Interd Gas Corp 1td Cellular Molie Processervice 1.46 by A. Interd Gas Corp 1td Copper & Copper Products 1.44 by C. Uu Motors & Cenerators 1.38 ank Of Baroda Banking Services 1.31 ata Steel Ltd Finished Steel 1.16 finished Steel 1.16 1.16 finished Steel 1.06 1.06 finished Steel 1.06 1.06 finished Steel 1.06 1.06 finished Steel 1.05 1.06 finished Steel 1.05 1.06 finished Steel 1.05 1.06 finished Steel 1.02 1.05 finished Steel 1.02 1.02 laxoemithkline Consumer HealthCare Ltd Drug Formulations 1.02 laxoemithkline Consumer HealthCare Ltd Drug Formulations 1.02 laxoemithkline Consumer HealthCare Ltd Drug Formulations 0.07 fip1 atd Drug Formulations 0.08 fib2 atd Drug Formulations 0.37 uipart State Perforent Ltd <t< td=""><td>arson And Toubro Ltd</td><td></td><td>2.00</td></t<>	arson And Toubro Ltd		2.00
ate BankO India Banking Services 1.93 by C. Uu Banking Services 1.94 by C. Uu Housing Finance Services 1.94 by A. Interd Gas Corp 1td Cellular Molie Processervice 1.46 by A. Interd Gas Corp 1td Copper & Copper Products 1.44 by C. Uu Motors & Cenerators 1.38 ank Of Baroda Banking Services 1.31 ata Steel Ltd Finished Steel 1.16 finished Steel 1.16 1.16 finished Steel 1.06 1.06 finished Steel 1.06 1.06 finished Steel 1.06 1.06 finished Steel 1.05 1.06 finished Steel 1.05 1.06 finished Steel 1.05 1.06 finished Steel 1.02 1.05 finished Steel 1.02 1.02 laxoemithkline Consumer HealthCare Ltd Drug Formulations 1.02 laxoemithkline Consumer HealthCare Ltd Drug Formulations 1.02 laxoemithkline Consumer HealthCare Ltd Drug Formulations 0.07 fip1 atd Drug Formulations 0.08 fib2 atd Drug Formulations 0.37 uipart State Perforent Ltd <t< td=""><td>HDEC Bank</td><td>Banking Services</td><td>2.33</td></t<>	HDEC Bank	Banking Services	2.33
ate BankO India Banking Services 1.93 by C. Uu Banking Services 1.94 by C. Uu Housing Finance Services 1.94 by A. Interd Gas Corp 1td Cellular Molie Processervice 1.46 by A. Interd Gas Corp 1td Copper & Copper Products 1.44 by C. Uu Motors & Cenerators 1.38 ank Of Baroda Banking Services 1.31 ata Steel Ltd Finished Steel 1.16 finished Steel 1.16 1.16 finished Steel 1.06 1.06 finished Steel 1.06 1.06 finished Steel 1.06 1.06 finished Steel 1.05 1.06 finished Steel 1.05 1.06 finished Steel 1.05 1.06 finished Steel 1.02 1.05 finished Steel 1.02 1.02 laxoemithkline Consumer HealthCare Ltd Drug Formulations 1.02 laxoemithkline Consumer HealthCare Ltd Drug Formulations 1.02 laxoemithkline Consumer HealthCare Ltd Drug Formulations 0.07 fip1 atd Drug Formulations 0.08 fib2 atd Drug Formulations 0.37 uipart State Perforent Ltd <t< td=""><td>Bharat Heavy Electricals Ltd</td><td>Prime Movers</td><td>2.18</td></t<>	Bharat Heavy Electricals Ltd	Prime Movers	2.18
xis Banking Services 1.94 DPC Ltd Housing Finance Services 1.80 harti Airtel Ltd Cellular Mobile Phone Service 1.74 ilk Asturd Cas Cop Ltd Pertoleum Oll 1.66 erlite Innotaties findial Ltd Copper & Copper & Copucts 1.33 att Steel Ltd Banking Services 1.31 ata Seel Ltd Finished Steel 1.21 difty Birla Nuvo Ltd Weaving, Manufacturing Of Man-Made Fiber 1.19 tahindra And Mahindra Ltd Utility Vehicles Including Jeeps 1.16 tippo Ltd Computer Software 1.05 ajal Ato Ltd - New Shs Motocycles 1.00 Cassomithkline cas Arrogets Ltd Diversitie riss 1.00 ajar Statis Indial Ltd Diversitie riss 0.96 TPC Ltd Thermal Electricity 0.97 ipta Ltd Diversitie riss 0.96 tipta Ltd Diversitie riss 0.96 tipta Ltd Diversitie riss 0.97 ipta Ltd Diversitie riss 0.97 ipta Ltd Diversitie	tate Bank Of India		1.95
harti Airtel Itd Cellular Mobile Phone Service 1.74 Harti Altaru Cas Corp Ltd Pertoleum Oil 1.66 refrite Industries (Industries (Industries (Copper & Copper & Coppe	xis Bank Ltd	Banking Services	1.94
hi A Natural Gas Corp Ltd Petroleum Oil 1666 Herlie Industries (Indu) Ltd Copper & Copper Products 1.42 Tompton Greaves Ltd Motors & Generators 1.38 ata Steel Ltd Herlie Industries (Indu) Ltd Copper & Copper Products 1.42 Motors & Generators 1.31 Hard Steel Ltd Herlie Industries (Industries (Industries Ltd Computer Software ata Steel Ltd Computer Software (Industries (Industries Ltd Computer Software) 1.15 Hyro Ltd Construction Of Roads, Bridges, Tunnels Etc. 1.05 right Ab Ltd New Shs Motorcycles 1.05 High Ab Ltd New Shs Motorcycles 1.05 Storage Batteries 1.00 Storage Batteries 1.00 High Ab Associates Ltd Diversified 1.05 Storage Batteries 1.00 High Ab Associates Ltd Diversified 1.05 Horag Formulations 1.00 High Ab Associates Ltd Diversified 1.05 Horag Formulations 1.00 High Ab Associates Ltd Diversified 2.03 Diversified 1.03 Horag Formulations 1.00 High Ab Associates Ltd Herbard 1.05 Horag Formulations 2.03 High Ab Associates Ltd Diversified 2.03 Horag Formulations 2.03 High Ab Associates Ltd Cosmet Cospany 1.03 High Ab Associates Ltd Cosmet Cospany 2.03 High Ab Ab Cospany 2.04 High Ab Associates Ltd Cosmet Cospany 2.04 High Ab Ab Cospany 2.04 High Ab Ab Cospany 2.04 High Ab Ab Ab Co	IDFC Ltd	Housing Finance Services	1.80
Ierlie Industries (India) Ud Copper & Copper A Copper Troducts 1.42 ank Of Baroda Banking Services 1.31 ata Steel Ltd Finished Steel 1.21 diva Birla Nuvo Ltd Finished Steel 1.21 ank Of Baroda Banking Services 1.31 ata Steel Ltd Finished Steel 1.19 alpha Ltd Diversified 1.10 app Auto Ltd New System 1.05 app Auto Ltd New System 1.05 app Auto Ltd Storage Batteries 1.02 laxos mithkline Consumer Healthcare Ltd Diversified 1.02 laxosmithkline Consumer Healthcare Ltd Drug Formulations 0.96 ippa Ltd Drug Formulations 0.96 Ippa Ltd Drug Formulations 0.96 Ippa Ltd Drug Formulations 0.86 India Ltd Construction Of Roads, Bridges, Tunnels Etc. 0.94 Kinosh France Ltd Construction Of Roads, Bridges, Tunnels Etc. 0.94 Ippa Ltd Drug Formulations 0.86 India Ltd Construction Of Roads, Bridges, Tunnels Etc. 0.94 If chaster Prince Ltd Construction Of Roads, Bridges, Tunnels Etc. 0.95 India Ltd Construction Of Roads, Bridges, Tunnels Etc.			
tompton Greaves Ltd Motors & Generators 1.31 ata Steel 1.31 Finished Steel 1.31 tata Steel 1.41 Finished Steel 1.21 dinya Birda Nuvo Ltd Weaving, Manufacturing Of Man-Made Fiber 1.19 Galandra And Mahindra Ltd Utility Vehicles Including Jeeps 1.16 dinya Birda Nuvo Ltd Utility Vehicles Including Jeeps 1.16 dinya Birda Nuvo Ltd Utility Vehicles Including Jeeps 1.16 dinya Birda Nuvo Ltd Utility Vehicles Including Jeeps 1.16 dinya Birda Nuvo Ltd Utility Vehicles Including Jeeps 1.16 dinya Birda Nuvo Ltd Utility Vehicles Including Jeeps 1.16 dinya Birda Nuvo Ltd Utility Vehicles Including Jeeps 1.16 dinya Birda Nuvo Ltd Utility Vehicles Including Jeeps 1.16 dinya Birda Nuvo Ltd Utility Vehicles Including Jeeps 1.16 dinya Birda Nuvo Ltd Descript Formulations 0.09 dipa Ltd Droug Formulations 0.17 0.18 dipa Ltd Log Stratega And Distribution 0.75 0.17	Dil & Natural Gas Corp Ltd	Petroleum Oil	1.66
ank Of Baroda Banking Services 1.31 at Steel Ltd Finished Steel Including Jeeps 1.16 diva Birla Nuvo Ltd Weaving, Manufacturing Of Man-Made Fiber 1.19 tahindra And Mahindra Ltd Utility Vehicles Including Jeeps 1.16 (Jeep State Petrone Ltd Observice) 1.16 Storage Batteries 1.06 Jeep State Petrone Ltd Diversified 1.05 more formation of Roads, Bridges, Tunnels Etc. 1.06 more formation of Roads, Bridges, Tunnels Etc. 1.06 The Unit India Ltd Dirug Formations Services 0.87 The Unit India Ltd Construction Of Roads, Bridges, Tunnels Etc. 1.04 Housing Finance Exervices 0.87 The Unit State Petronet Ltd Lousing Finance services 0.87 mindustring Ltd Computer Software 0.82 mindustring Ltd Computer Software 0.75 and India Ltd LPS Storage And Distribution 0.75 esc Ltd Computer Software 0.62 unital National Bank Banking Services 0.37 eer Honda Motors Ltd Motorcycles 0.35 eer Honda Motors Ltd Motorcycles 0.35 eer Honda Motors Ltd Motorcycles 0.35 mer formation of Oral Or Dental Hygiene 0.52 unital National Bank Banking Services 0.35 ree Center Ltd Motorcycles 0.35 ree formation of Oral Or Dental Hygiene 0.52 unital Motors Ltd Motorcycles 0.35 ree Honda Motors Ltd Motorcycles 0.35 ree Honda Motors Ltd Prinsiped Steel 0.35 ree formation of Oral Or Dental Hygiene 0.52 unital Motor Ltd Prinsiped Steel 0.32 rege Honda Motors Ltd	terlite Industries (India) Ltd	Copper & Copper Products	1.42
tat Steel Itd Finished Steel 1.121 diving Birla Nuvo Lid Weaving, Manufacturing Of Man-Made Fiber 1.19 diving Birla Nuvo Lid Utility Vehicles Including Jeeps 1.16 vipro Lid Computer Software 1.13 dipl Auto Lid - New Shs Motorcycles 1.00 international structures & Projects Lid Construction O'Roads, Bridges, Tunnels Etc. 1.05 meter Indivisition Lid Division O'Roads, Bridges, Tunnels Etc. 1.05 international structures & Projects Lid Construction O'Roads, Bridges, Tunnels Etc. 1.05 international structures & Projects Lid Construction O'Roads, Bridges, Tunnels Etc. 1.05 international structures & Projects Lid Construction O'Roads, Bridges, Tunnels Etc. 1.05 international structures & Projects Lid Construction O'Roads, Bridges, Tunnels Etc. 0.94 Chousing Finance Lid Drug Formulations 0.96 iprakash Associates Lid Construction O'Roads, Bridges, Tunnels Etc. 0.94 CHousing Finance Etd Housing Finance Services 0.87 vigart State Petronet Lid Ling Storage And Distribution 0.86 CHousing Finance Lid Cosmetics Social Olistication 0.87 vigart State Petronet Lid Ling Storage And Distribution 0.86 Chousing Finance Lid Cosmetics/Social Folderice/Detegents 0.79 ung Ling Matonal Bank Banking age Ario Distribution 0.79 engla National Bank Banking age Ario Distribution 0.75 ere Lid Computer software 0.75 ere Lid Motors Lid Computer software 0.55 ere Lid Motors Lid Computer software 0.52 ere Lid Motors Lid Motorsvices 0.52 of parasel Index Lid Preparation For Oral Or Dental Hygiene 0.52 un Phamaceutical Industries Lid Drug Formulations 0.50 irread Cannol Commerce Banking services 0.34 erimander Matons Lid Drug Formulations 0.51 intere Annet Lid Commuter Software 0.44 Programaleon Retail Trade 0.31 Endersoftware 0.32 erimander Matanceuticals Lid Drug Formulations 0.31 erimander Matanceuticals Lid Drug Formulations 0.32 erinformation Lid Choine Eric		Replying Services	
diva Birla Nuvo Ltd Weaving, Manufacturing Of Man-Made Fiber 1.19 tahindra And Mahindra Ltd Utility Vehicles Including Jeeps 1.16 Vipro Ltd New Shs Motorycles Including Jeeps 1.16 Tel Infrastructures & Projects Ltd Construction Of Roads, Bridges, Tunnels Etc. 1.05 index Industries Ltd Diversified 1.05 Storage Batterises 1.00 Storage Storage St		Finished Steel	1.31
Jahindra And Mahindra Ltd Utility Vehicles Including Jeeps 1.16 Jaja Auto Ltd - New Shs Motorxycles 1.13 Jaja Auto Ltd - New Shs Motorxycles 1.06 Cinfinstructures & Projects Ltd Construction O'Roads, Bridges, Tunnels Etc. 1.05 Jakaosmithkline Consumer Healthcare Ltd Drugs formulations 1.00 Jana Paints (India Ltd Paints & Vanishes 0.96 TIPC Ltd Thermal Electricity 0.97 Jipa Ltd Construction O'Roads, Bridges, Tunnels Etc. 0.96 Lipa Ltd Thermal Electricity 0.97 Jipa Ltd Construction O'Roads, Bridges, Tunnels Etc. 0.97 Lipa Ltd Construction O'Roads, Bridges, Tunnels Etc. 0.97 Lipa Ltd Construction O'Roads, Bridges, Tunnels Etc. 0.97 Lipa Ltd Construction O'Roads, Bridges, Tunnels Etc. 0.82 Linds Ltd Construction O'Roads, Bridges, Tunnels Etc. 0.82 Linds Ltd Construction O'Road Canges, Bridges, Tunnels Etc. 0.82 Linds Ltd Construction O'Road Canges, Bridges, Tunnels Etc. 0.86 Lipa Ltd			1.21
Vipro Ltd Computer Software 1.13 aja Auto Ltd New Shs Motorcycles 1.06 rcl Infrastructures & Projects Ltd Construction OT Roads, Bridges, Tunnels Etc. 1.05 side Industries Ltd Diversified 1.02 Jacosmitk India Ltd Pring Formulations 1.00 sian Paints (India Ltd Thermal Electricity 0.97 ipfakah Associates Ltd Construction OT Roads, Bridges, Tunnels Etc. 0.94 C Housing Finance Ltd Housing Finance Services 0.86 vijard Stafe Petronet Itd Lng Storage And Distribution 0.86 vijard Stafe Petronet Itd Commet Services 0.87 vijard Stafe Petronet Itd Computer software 0.62 raami Industries Ltd Computer software 0.75 all India Ltd Construction Of And Cas Extra 0.85 out-broad Alotors Ltd Construction Of And Cas Extra 0.62 vijard Stafe Petronet Itd Computer software 0.52 optare Almobit Of India Ltd Finished Steel 0.57 atall India Ltd Finished Steel 0.52 <td>Aahindra And Mahindra Ltd</td> <td>Utility Vehicles Including leeps</td> <td>1.15</td>	Aahindra And Mahindra Ltd	Utility Vehicles Including leeps	1.15
ajaj Auto Lid - New Shs Motorcycles 1.06 Intex Indivistries Lid Construction Of Roads, Bridges, Tunnels Etc. 1.05 Iaxosmithkline Consumer Healthcare Lid Diversified 1.02 Iaxosmithkline Consumer Healthcare Lid Drug Formulations 1.00 ian Paints Lid Drug Formulations 0.96 iprakash Associates Lid Drug Formulations 0.97 iprakash Associates Lid Construction Of Roads, Bridges, Tunnels Etc. 0.96 iprakash Associates Lid Construction Of Roads, Bridges, Tunnels Etc. 0.97 industan United Hamone Lid Day Sing Transition 0.86 industan United Hamone Lid Cosmetic/Soag/Toiletries/Detergents 0.82 rasim Industries Lid Commetic/Soag/Toiletries/Detergents 0.75 ail India Lid Computer Software 0.62 upi Loyoft Lid Civi Engineering 0.60 ero Honda Motors Lid Motorcycles 0.59 eel Authority Of India Lid Retail Trade 0.52 of Cyvaya Bark Lid Drug Formulations 0.50 ore Honda Motors Lid Preparation For Oral Or Dental Hygiene 0.52 of Cyvaya Bark L		Computer Software	1.13
ricl Infrastructures & Projects Ltd Construction Of Roads, Bridges, Tunnels Etc. 1.05 idel Industries Ltd Diversified 1.02 Storage Batteries 1.02 Inacosmithkline Consumer Healthcare Ltd Drug Formulations 1.00 sian Paints (Indial Ltd Paints & Varnishes 0.98 ITPC Ltd Thermal Electricity 0.97 ipla Ltd Construction Of Roads, Bridges, Tunnels Etc. 0.94 C Housing Finance Ltd Construction Of Roads, Bridges, Tunnels Etc. 0.94 Ltd Drug Formulations 0.86 C Housing Finance Ltd Construction Of Roads, Bridges, Tunnels Etc. 0.94 Ltd Drug Formulations 0.86 C Housing Finance Ltd Construction Of Roads, Bridges, Tunnels Etc. 0.94 Ltd Drug Storage And Distribution 0.86 C Housing Finance Ltd Construction Of Roads, Bridges, Tunnels Etc. 0.94 Ltd Construction Of Roads, Bridges, Tunnels Etc. 0.97 and National Bank Banking Services 20,75 all India Ltd Computer software 0.62 and Loyd Ltd Construction 0.75 Etc. Ltd Construction Of Storage And Distribution 0.75 etc. Ltd Construction Storage And Distribution 0.55 Etc. 0.94 And Loyd Ltd Programulations 0.52 and Loyd Ltd Programulations 0.52 and Pharmaceutical India Ltd Programulations 0.52 and Pharmaceutical India Ltd Programulations 0.52 and Pharmaceutical India Ltd Programulations 0.33 Digate-Palmolive (India) Ltd Programulations 0.33 Digat	ajai Auto Ltd - New Shs	Motorcycles	1.06
ntex.Industries.Ltd Diversified 1.05 Jaxosmithkline Consumer Healthcare Ltd Drug Formulations 1.00 Jaxosmithkline Consumer Healthcare Ltd Drug Formulations 0.98 TPC Ltd Thermal Electricity 0.97 Jipalt Add Drug Formulations 0.96 Iprakash Associates Ltd Construction Of Roads, Bridges, Tunnels Etc. 0.94 C Housing Finance Ltd Housing Finance Services 0.87 Ill ndia Ltd Service Activities Incidental To Oll And Gas Extra 0.85 industan Unilever Ltd Cosmetics/Soaps/Tolletries/Detergents 0.82 industan Unilever Ltd Computer software 0.75 all India Ltd LtO'S torage And Distribution 0.75 assed Thermal Electricity 0.66 0.62 unj Loyd Ltd Computer software 0.62 unj Loyd Ltd Computer software 0.52 eel Authority Of India Ltd Finished Steel 0.57 analaoon Retail India Ltd Banking services 0.34 optace Palmoin for Oral Or Dental Hygiene 0.52 un Hoarmaceutical Industries Ltd Drug formulations 0.35	rcl Infrastructures & Projects Ltd	Construction Of Roads, Bridges, Tunnels Etc.	
idde Industries LtdStorage Batteries1.02isan Paints (India) LtdPragits X Vanishes0.98TPC LtdThermal Electricity0.97ipla LtdDrug Formulations0.96iprakash Associates LtdConstruction Of Roads, Bridges, Tunnels Etc.0.94CHousing Finance LtdHousing Finance Services0.87ujart Stafe Peronet LtdLng Storage And Distribution0.86ujart Stafe Peronet LtdCement0.86industan Unilever LtdCosmetics/Soaps/Toiletries/Detergents0.82rasim Industries LtdCement0.79unjab National BankBanking Services0.75atl India LtdComputer software0.62unjab National BankBanking Services0.75esc LtdCoal Based Thermal Electricity0.66ero Honda Motors LtdMotorcycles0.59eel Authority Of India LtdRetail Trade0.57enal Hoda LtdRetail Trade0.57enal Autority Of India LtdRetail Trade0.52olgate-Palmolive (India) LtdPreparation For Oral Or Dental Hygiene0.52olgate-Palmolive (India) LtdPreparation For Oral Or Dental Hygiene0.33enmat Healtnce LimitedDrug Formulations0.34enmat Healtnce LimitedDrug Formulations0.33in Pharmaceuticals & Chemicals LtdDrug Formulations0.33in Roma Lead LtdCentert Services0.32eriot Labark Of LongDrug Formulations0.32in Constare LtdCent	ntex Industries Ltd	Diversified	
sian Paints (India) Ltd Paints & Varnishes 0.98 pipal Ltd Thermal Electricity 0.97 pipal Ltd Drug Formulations 0.96 pipal Ltd Drug Formulations 0.97 pipal Ltd Construction O'Roads, Bridges, Tunnels Etc. 0.94 CHousing Finance Ltd Housing Finance Services 0.87 uijarat State Petronet Ltd Ing Storage And Distribution 0.86 industan Unilever Ltd Cosmetics/Soaps/Toiletries/Detergents 0.82 caraim Industries Ltd Cement 0.75 ail India Ltd Coal Based Thermal Electricity 0.68 unjab National Bank Banking Services 0.75 ail India Ltd Computer software 0.62 unj Lboy Of India Ltd Finished Steel 0.57 ef Authority Of India Ltd Retail Trade 0.52 optate Palmolive (India) Ltd Preparation For Oral Or Dental Hygiene 0.52 optate Palmolive (India) Ltd Preparation For Oral Or Dental Hygiene 0.52 optate Palmolive (India) Ltd Preparation For Oral Or Dental Hygiene 0.52 optate Palmolive (India) Ltd Drug Formulations <	kide Industries Ltd	Storage Batteries	1.02
sian Paints (India) Ltd Paints & Varnishes 0.98 pipal Ltd Thermal Electricity 0.97 pipal Ltd Drug Formulations 0.96 pipal Ltd Drug Formulations 0.97 pipal Ltd Construction O'Roads, Bridges, Tunnels Etc. 0.94 CHousing Finance Ltd Housing Finance Services 0.87 uijarat State Petronet Ltd Ing Storage And Distribution 0.86 industan Unilever Ltd Cosmetics/Soaps/Toiletries/Detergents 0.82 caraim Industries Ltd Cement 0.75 ail India Ltd Coal Based Thermal Electricity 0.68 unjab National Bank Banking Services 0.75 ail India Ltd Computer software 0.62 unj Lboy Of India Ltd Finished Steel 0.57 ef Authority Of India Ltd Retail Trade 0.52 optate Palmolive (India) Ltd Preparation For Oral Or Dental Hygiene 0.52 optate Palmolive (India) Ltd Preparation For Oral Or Dental Hygiene 0.52 optate Palmolive (India) Ltd Preparation For Oral Or Dental Hygiene 0.52 optate Palmolive (India) Ltd Drug Formulations <	laxosmithkline Consumer Healthcare Ltd	Drug Formulations	
pipal.td Drug Formulations 0.96 pipakash Associates Lid Construction Of Roads, Bridges, Tunnels Etc. 0.94 CHousing Finance Ltd Housing Finance Services 0.87 ujarat State Petronet Ltd Ing Storage And Distribution 0.86 Til India Ltd Service Activities Incidental To Oil And Gas Extra 0.82 rasim Industries Ltd Cosmetic/Soaps/Toiletries/Detergents 0.79 miab National Bank Banking Services 0.75 ail India Ltd LPC Storage And Distribution 0.75 esc Ltd Coal Based Thermal Electricity 0.66 miab Astional Bank Banking Services 0.57 miabon National Bank MotorxCles 0.57 miabon Netail India Ltd Finished Steel 0.52 miabon Netail India Ltd Finished Steel 0.52 miabon Netail India Ltd Banking services 0.40 pigate-Palmonyter (India) Ltd Preparation for Oral Or Dental Hygiene 0.52 upitat-Palmonyter (India) Ltd Preparation for Oral Or Dental Hygiene 0.52 upitat-Palmonyter (India) Ltd Preparation for Oral Or Dental Hygiene 0.52 mark Elect	sian Paints (India) Ltd	Paints & Varnishes	0.98
jprakabi Associates Ltd Construction Of Roads, Bridges, Tunnels Etc. 0.94 (Housing Finance Ltd Housing Finance Services 0.87 ujaraf State Petronet Ltd Lng Storage And Distribution 0.86 industan Unilever Ltd Cosmetics/Soaps/Toiletries/Detergents 0.82 rasim Industries Ltd Cosmetics/Soaps/Toiletries/Detergents 0.82 rasim Industries Ltd Cosmetics/Soaps/Toiletries/Detergents 0.87 aniab National Bank Banking Services 0.75 all India Ltd Coal Based Thermal Electricity 0.668 Computer software 0.62 mileloy Ltd Coal Based Thermal Electricity 0.668 Computer software 0.62 rol Vivi Engineering 0.660 rol Vivi Engineering 0.660 rol Vivi Engineering 0.660 rol Vivi Engineering 0.660 rol Honda Motors Ltd Motorcycles 0.57 intaloon Retail India Ltd Retail Trade el Authority Of India Ltd Retail Trade (Vyvs) Bank Ltd Banking Services 0.52 olgate-Palmolive (India) Ltd Preparation For Oral Or Dental Hygiene 0.52 intaloon Retail India Ltd Preparation For Oral Or Dental Hygiene 0.52 inter Cement Ltd Cement 0.45 rarat Electronics 0.44 riental Bank Of Commerce Banking Services 0.44 riental Bank Of Commerce Banking Services 0.33 elianee Communication Ltd Cement 0.45 rianal Healthcare Limited Drug Formulations 0.38 emens India Ltd Switching Apparatus 0.34 elianea Communication Ltd Cellular Mobile Phone Service 0.32 rianal Healthcare Limited Drug Formulations 0.33 elianee Communication Ltd Cellular Mobile Phone Service 0.32 riana Healthcare Limited Drug Formulations 0.33 elianee Communication Ltd Finance Related Allied Activities 0.29 riano Ltd Finance Related Allied Activities 0.29 riano Rash Mori Allia Banking Services 0.30 riano Bank Of India Banking Services 0.32 riano Healthcare Limited Casings 0.25 riano Banking Services 0.32 riano Drug Formulations 0.33 elianee Communication Ltd Cellular Mobile Phone Service 0.32 riano Drug Formulations 0.33 rianee Communication Ltd Casings 0.25 riano Drug Cott Mathemateus 0.09 riano Drug Cott Mathemateus 0.09 riano Drug Cott Mathemateus 0.09 riano Drug Cott	IPC Ltd	Thermal Electricity	
CHousing Finance Evrices 0.87 uight State Peronet Ltd Ing Storage And Distribution 0.86 Illindia Ltd Service Activities Incidental To Oil And Cas Extra 0.82 rasim Industries Ltd Cosmetics/Soaps/Toiletries/Detergents 0.79 unjab National Bank Banking Services 0.75 ail India Idd Coal Based Thermal Electricity 0.62 phasis Ltd Computer software 0.62 phasis Ltd Computer software 0.62 eel Authority Oil India Ltd Finished Steel 0.57 miladoon Retail India Ltd Finished Steel 0.52 Digate-Palmolive (India) Ltd Preparation For Oral Or Dental Hygiene 0.52 Digate-Palmolive (India) Ltd Preparation For Oral Or Dental Hygiene 0.52 Intralaon Retail India Ltd Electronics 0.44 tree Cement Ltd Cernent 0.45 arat Electronics Ltd Drug Formulations 0.33 Digate-Palmolive (India) Ltd Preparation For Oral Or Dental Hygiene 0.52 miratoware (Control Cortics Ltd) Drug Formulations 0.34 pree Cement Ltd Certonics 0.44	ipla Ltd	Drug Formulations	0.96
ujarat State Petronet Itd India Ltd Service Activities Incidental To Oll And Gas Extra India at Unilever Ltd Cosmetics/Soaps/Toiletries/Detergents 0.85 industan Unilever Ltd Cosmetics/Soaps/Toiletries/Detergents 0.85 all India Ltd Comment 0.75 all India Ltd Comment 0.75 sec. Ltd Coal Based Thermal Electricity 0.66 phasis Ltd Coal Based Thermal Electricity 0.66 phasis Ltd Computer software 0.62 mill boy Ltd Computer software 0.62 mill boy Ltd Crivil Engineering 0.60 ero Honda Motors Ltd Motorcycles 0.57 intaloon Retail India Ltd Frinished Steel 0.57 intaloon Retail India Ltd Retail Trade 0.55 logate-Palmolive (India) Ltd Preparation For Oral Or Dental Hygiene 0.52 of Vysya Bank Ltd Drug Formulations 0.52 of Vysya Bank Ltd Electronics 0.44 riental Bank Of Commerce Banking Services 0.40 riental Bank Of Commerce Banking Services 0.40 riental Electronics 1.0 Horna Cettal Ltd Electronics 0.44 riental Bank Of Commerce Banking Services 0.40 riental Bank Of Commerce Banking Services 0.40 riental Bank Of Commerce Banking Services 0.43 enemas Healthcare Limited Drug Formulations 0.33 elianee Communication Ltd Cettal Steel 0.32 miles Infrastructures Ltd Drug Formulations 0.33 elianee Communication Ltd Construction/Elevise 0.32 miles Infrastructures Ltd Drug Formulations 0.33 elianee Communication Ltd Construction/Elevise 0.30 frastructure Dev Fin Co Ltd Finance Related Allied Activities 0.29 at Angenering Ltd Castings 0.25 tat Chemicals Ltd Drug Formulations 0.33 tom Projects India Ltd Horna Finance Related Allied Activities 0.29 at Contrastructures Ltd Construction/Elevise 0.11 transformers 0.12 tatom Projects India Ltd Finance Related Allied Activities 0.29 at Contenicals Ltd Other Fertilisers 0.20 accon Engineering Co Ltd Finance Related Allied Activities 0.29 at Contenicals Ltd Other Fertilisers 0.20 at Contenicals Ltd Different India Ltd Electric Corp. 2013 AAA 2.20 ao% Prover Cird 2015 AAA 2.20 ao% Prover Cird 2015 AAA 2.20 ao% Prover Cird 2015 AAA 2.20 aof% Prover Cird 2015 AAA 2.20 ao% Prover Cird 2016 AAA 3.4 ando	Iprakash Associates Ltd	Construction Of Roads, Bridges, Tunnels Etc.	
iI India Ltd Service Activities Incidental To Oil And Gas Extra 0.85 rasim Industries Ltd Cosmetics/Soaps/Toiletries/Detergents 0.82 rasim Industries Ltd Cernent 0.75 ail India Ltd Exclud LPG Storage And Distribution 0.75 sec Ltd Coal Based Thermal Electricity 0.66 phasis Ltd Coal Based Thermal Electricity 0.60 ev Honda Motors Ltd Motorcycles 0.55 eel Authority Of India Ltd Finished Steel 0.57 Intalaoon Retail India Ltd Banking services 0.52 optate-Palmolive (India) Ltd Preparation For Oral Or Dental Hygiene 0.52 optate-Palmolive (India) Ltd Drug Formulations 0.36 ore Cement Ltd Cost Constructions 0.44 real Bank Off Commerce Banking Services 0.44 real Bank Off Commerce Banking Services 0.33 enmark Pharmaceuticals Ltd Drug Formulations 0.33 enmark Pharmaceuticals Ltd Drug Formulations 0.32 inice Communication Ltd Cell Mobile Phone Service 0.32 ining Ravitruse Dev Fin Co Ltd Finance Rel	C Housing Finance Ltd	Housing Finance Services	
industan Unilever Ltd Cosmetics/Soaps/Toiletries/Detergents 0.82 amindustries Ltd Cement 0.79 anjab National Bank Banking Services 0.75 asc Ltd Coal Based Thermal Electricity 0.668 phasis Ltd Coronge And Distribution 0.75 asc Ltd Coal Based Thermal Electricity 0.668 anj Loyd Ltd Covin Engineering 0.60 ero Honda Motors Ltd Motors/Cles 0.52 anialoon Retail India Ltd Frinshed Steel 0.57 anialoon Retail India Ltd Retail Trade 0.55 anialoon Retail India Ltd Preparation For Oral Or Dental Hygiene 0.52 anialoon Retail India Ltd Preparation For Oral Or Dental Hygiene 0.52 anialoon Retail India Ltd Preparation For Oral Or Dental Hygiene 0.52 anialoon Retail India Ltd Preparation For Oral Or Dental Hygiene 0.52 anialoon Retail Ltd Electronics 0.44 riental Bank Of Commerce Banking Services 0.440 riental Bank Of Commerce Banking Services 0.440 riental Bank Of Commerce Banking Services 0.440 riental Bank Of Commerce Banking Services 0.43 ishman Pharmaceuticals Ltd Drug Formulations 0.33 ennems Ltd Cement 0.45 ishman Pharmaceuticals Ltd Drug Formulations 0.33 ishman Pharmaceuticals Ltd Drug Formulations 0.33 ishman Pharmaceuticals Ltd Centual Mobile Phone Service 0.32 mplex Infrastructures Ltd Construction/Erection and Maintenance of Power 0.32 mice I dt Edible Oils 0.30 nion Bank Of India Banking Services 0.30 nion Bank Of India Castings 0.25 tat Chemicals Ltd Other Fertilisers 0.29 tat Offenering Co Ltd Finance Related Allied Activities 0.29 tat Offenering Co Ltd Transformers 0.112 Koop Ltd Entertainment 0.09 molt de Entertainment 0.09 molt de Entertainment 0.09 molt de Entertainment 0.09 Material Handling Equipments 0.12 Koop Ltd 2011 AAA 1.22 00% Rund Electric Corp. 2013 AAA 1.22 00% Rund Electric Corp. 2013 AAA 1.34 00% Power Coll 2015 AAA 1.34 00% Power Coll 2016 AAA 1.34 00% Power Coll 2017 AAA 1.34 00% Power Coll 2018 AAA 1.34 00% Power Coll 2018 AAA 1.34 00% Power Coll 2018 AAA 1.34 00% Power Co	ujarat State Petronet Lto	Eng Storage And Distribution	
rasim Industries LtdCement0.79milo National BankBanking Services0.75sec LtdLCG Storage And Distribution0.75phasis LtdCoal Based Thermal Electricity0.68phasis LtdComputer software0.62my Lloyd LtdCoril Engineering0.60eel Authority Of India LtdFinished Steel0.55eel Authority Of India LtdFinished Steel0.55logate-Palmolive (India) LtdPreparation For Oral Or Dental Hygiene0.52opgate-Palmolive (India) LtdPreparation For Oral Or Dental Hygiene0.52opgate-Palmolive (India) LtdDrug Formulations0.36maraceutical Industries LtdDrug Formulations0.38mere Cement LtdCement0.45arata Electronics LtdDrug Formulations0.38emens India LtdBanking Services0.40sinnan Pharmaceuticals LtdDrug Formulations0.33Drug Formulations0.330.34incarce Unrug Infrastructures LtdConstruction/Erection and Maintenance of Power0.32airco LtdFinance Related Allied Activities0.290.30rigstructure Dev Fin Co LtdFinance Related Allied Activities0.29a fangineering LtdConstruction/Erection and Maintenance of Power0.32con LtdFinance Related Allied Activities0.29a forgineering Co LtdHaterial Handling Equipments0.12noo RudMaterial Handling Equipments0.12star Chemicals LtdIndustrial Cont	industan Unilovor Ltd	Cosmotics/Soops/Toilotries/Dotorgents	
sec Ltd Coal Based Thermal Electricity 0.68 phasis Ltd Computer software 0.62 my Lloyd Ltd Civil Engineering 0.60 en Honda Motors Ltd Kotorcycles 0.59 eel Authority Of India Ltd Finished Steel 0.57 nitaloon Retail India Ltd Retail Trade 0.55 IG Vysya Bank Ltd Banking services 0.52 plgate-Palmolive (India) Ltd Preparation For Oral Or Dental Hygiene 0.52 in Pharmaceutical Industries Ltd Drug Formulations 0.44 riental Bank Of Commerce Banking Services 0.44 riental Bank Of Commerce Banking Services 0.40 rimal Healthcare Limited Drug Formulations 0.33 elinence Onnunication Ltd Celluar Mobile Phone Service 0.32 afron Ltd Construction/Erection and Maintenance of Power 0.32 afron Ltd Catings 0.25 nips Hori Ltd Construction/Erection and Maintenance of Power 0.32 afron Ltd Catings 0.25 0.20 afron Ltd Catings 0.22 0.20 afron transfo	rasim Industrios Ltd	Cosmet Cosmet	0.02
sec Ltd Coal Based Thermal Electricity 0.68 phasis Ltd Computer software 0.62 ny Lloyd Ltd Civil Engineering 0.60 een Honda Motors Ltd Kotorcycles 0.59 een Authority Of India Ltd Finished Steel 0.57 nialoon Retail India Ltd Retail Trade 0.55 GV yaya Bank Ltd Banking services 0.52 plate-Palmolive (India) Ltd Preparation For Oral Or Dental Hygiene 0.52 nr Pharmaceutical Industries Ltd Drug Formulations 0.44 martal Electronics 0.44 1 renard Healthcare Limited Drug Formulations 0.33 martal Electronics Ltd Drug Formulations 0.33 enmark Pharmaceuticals Ltd Drug Formulations 0.33 enmark Pharmaceuticals Ltd Drug Formulations 0.32 faince Communication Ltd Celluar Mobile Phone Service 0.32 nicon Ltd Castings 0.25 nipstructure Dev Fin Co Ltd Finance Related Allied Activities 0.20 acon Ingineering Co Ltd Material Handling Equipments 0.12 ncon Ltd I	iniah National Bank	Banking Services	0.75
sc Ltd Coal Based Thermal Electricity 0.68 phasis Ltd Computer software 0.62 ny Lloyd Ltd Civil Engineering 0.60 cro Honda Motors Ltd MotorcyCeles 0.59 eel Authority Of India Ltd Finished Steel 0.57 naloon Retail India Ltd Retail Trade 0.55 G Vysya Bank Ltd Banking services 0.52 plgate-Palmolive (India) Ltd Preparation For Oral Or Dental Hygiene 0.52 narat Electronics 0.44 0.45 0.44 rarat Electronics Ltd Electronics 0.44 renard Healthcare Limited Drug Formulations 0.33 marat Healthcare Limited Drug Formulations 0.33 shman Pharmaceuticals Ltd Drug Formulations 0.33 shnan Pharmaceuticals Ltd Construction/Erection and Maintenance of Power 0.32 nico Ltd Casings 0.25 0.20 nicstructure Dev Fin Co Ltd Finance Related Allied Activities 0.20 accontingineering Co Ltd Material Handling Equipments 0.12 coon Engineering Co Ltd Material Handling Equipments 0.12	ail India I to	LPG Storage And Distribution	0.75
phasis Ltd Computer software 0.62 ern Honda Motors Ltd Civil Engineering 0.60 ern Honda Motors Ltd Motorcycles 0.59 eel Authority Of India Ltd Finished Steel 0.57 Intaloon Retail India Ltd Banking services 0.52 gate-Palmolive (India) Ltd Preparation For Oral Or Dental Hygiene 0.52 In Pharmaceutical Industries Ltd Drug Formulations 0.45 arat Electronics Ltd Electronics 0.44 irental Bank Off Commerce Banking Services 0.44 mems India Ltd Drug Formulations 0.33 emmens India Ltd Drug Formulations 0.33 ishman Pharmaceuticals & Chemicals Ltd Drug formulations 0.33 liance Communication Ltd Cellular Mobile Phone Service 0.30 acto Ltd Construction/Erection and Maintenance of Power 0.32 rion Bank Of India Banking Services 0.30 nion Bank Of India Banking Services 0.30 nion Bank Of India Banking Services 0.30 instructure Dev Fin Co Ltd Finance Related Allied Activities 0.22 construction/Erection and Maintenance of Power 0.31 con Ltd Castings 0.25 con Ltd		Coal Based Thermal Electricity	0.68
ero Honda Motors Ltd Motorcycles 0.59 end Authority Vol India Ltd Finished Steel 0.57 intaloon Retail India Ltd Retail Trade 0.55 [C Vysya Bank Ltd Banking services 0.52 olgate-Palmolive (India) Ltd Preparation For Oral Or Dental Hygiene 0.52 olgate-Palmolive (India) Ltd Preparation For Oral Or Dental Hygiene 0.52 olgate-Palmolive (India) Ltd Drug Formulations 0.30 arrat Electronics Ltd Cement 0.43 arrat Electronics Ltd Drug Formulations 0.33 isiman Pharmaceuticals A Chemicals Ltd Drug Formulations 0.33 emens India Ltd Drug Formulations 0.33 siman Pharmaceuticals A Chemicals Ltd Drug Formulations 0.32 arico Ltd Edilule Oils 0.30 alico Ltd Edilule Oils 0.30 alico Ltd Edilule Oils 0.30 nian Bank Of India Banking Services 0.30 niard Bank Of Didia Banking Services 0.30 nicastructure Dev Fin Co Ltd Finance Related Allied Activities 0.29 a fingineering Ltd Castings 0.20 econ Engineering Co Ltd Material Handling Equipments 0.12 noo Ltd	phasis Ltd	Computer software	0.62
eel Authority Of India Ltd Finished Steel 0.57 natlaoon Retail India Ltd Retail Trade 0.55 GC Vysya Bank Ltd Banking services 0.52 Jogate-Palmolive (India) Ltd Preparation For Oral Or Dental Hygiene 0.52 un Pharmaceutical Industries Ltd Drug Formulations 0.50 mee Cement Ltd Cement 0.45 harat Electronics Ltd Electronics 0.44 rienial Bank Of Commerce Banking Services 0.40 rienal Healthcare Limited Drug Formulations 0.33 emmark Pharmaceuticals Ltd Drug Formulations 0.33 eliance Communication Ltd Celluar Mobile Phone Service 0.32 micro Ltd Construction/Erection and Maintenance of Power 0.32 nicon Bank Of India Banking Services 0.30 nicaructure Dev Fin Co Ltd Finance Related Allied Activities 0.29 econ Engineering Ltd Construction/Erection and Maintenance of Power 0.32 at Chemicals Ltd Other Fertilisers 0.20 econ Engineering Co Ltd Material Handling Equipments 0.12 rono Ltd Industrial Contracts & Turnkey Projects 0.11 Born Ital Motor 2014 AAA 555 153 Material Handling Equipments </td <td>unj Lloyd Ltd</td> <td>Civil Engineering</td> <td>0.60</td>	unj Lloyd Ltd	Civil Engineering	0.60
eel Authority Of India Ltd Finished Steel 0.57 natlaoon Retail India Ltd Retail Trade 0.55 GC Vysya Bank Ltd Banking services 0.52 Jogate-Palmolive (India) Ltd Preparation For Oral Or Dental Hygiene 0.52 un Pharmaceutical Industries Ltd Drug Formulations 0.50 mee Cement Ltd Cement 0.45 harat Electronics Ltd Electronics 0.44 rienial Bank Of Commerce Banking Services 0.40 rienal Healthcare Limited Drug Formulations 0.33 emmark Pharmaceuticals Ltd Drug Formulations 0.33 eliance Communication Ltd Celluar Mobile Phone Service 0.32 micro Ltd Construction/Erection and Maintenance of Power 0.32 nicon Bank Of India Banking Services 0.30 nicaructure Dev Fin Co Ltd Finance Related Allied Activities 0.29 econ Engineering Ltd Construction/Erection and Maintenance of Power 0.32 at Chemicals Ltd Other Fertilisers 0.20 econ Engineering Co Ltd Material Handling Equipments 0.12 rono Ltd Industrial Contracts & Turnkey Projects 0.11 Born Ital Motor 2014 AAA 555 153 Material Handling Equipments </td <td>ero Honda Motors Ltd</td> <td>Motorcycles</td> <td>0.59</td>	ero Honda Motors Ltd	Motorcycles	0.59
IG Vysya Bank Itd Banking services 0.52 Jopate-Palmolive (India) Itd Preparation For Oral Or Dental Hygiene 0.52 an Pharmaceutical Industries Ltd Drug Formulations 0.50 reer Cement Itd Cement 0.45 harat Electronics Ud Electronics 0.44 irental Bank Off Commerce Banking Services 0.44 irental Bank Off Commerce Banking Services 0.40 irental Bank Off Commerce Banking Services 0.33 ienmark Pharmaceuticals Ltd Drug Formulations 0.33 ishman Pharmaceuticals Ltd Drug Formulations 0.32 airco Ltd Construction/Erection and Maintenance of Power 0.32 airco Ltd Construction/Erection and Maintenance of Ower 0.32 airco Ltd Construction/Erection and Maintenance of Ower 0.32 airco Ltd Construction/Erection and Maintenance of Ower 0.32 airco Ltd Catings 0.25 at Chemicals Ltd Other Fertilisers 0.20 econ Engineering Co Ltd Material Handling Equipments 0.12 stom Projects India Ltd Industrial Contracts & Turnkey Projects 0.11 B Corp Ltd Material Handling Equipments 0.03 orporate Bonds 2.29 <	eel Authority Of India Ltd	Finished Steel	0.57
lgate-Palmolive (India) Ltd Preparation For Oral Or Dental Hygiene 0.50 mee Cement Ltd Drug Formulations 0.50 ireat Electronics Ltd Cement 0.44 ireatal Bank Of Commerce Banking Services 0.44 ireatal Bank Of Commerce Banking Services 0.43 armal Healthcare Limited Drug Formulations 0.33 lemmark Pharmaceuticals Schemicals Ltd Drug Formulations 0.33 leinner Communication Ltd Drug Formulations 0.32 arico Ltd Drug Formulations 0.33 leinner Communication Ltd Collular Mobile Phone Service 0.32 arico Ltd Frinance Related Allied Activities 0.29 arico Ltd Frinance Related Allied Activities 0.29 a Engineering Ltd Castings 0.20 con Structure Dev Fin Co Ltd Finance Related Allied Activities 0.20 con Ltd Castings 0.21 25 con Ltd Iransformers 0.12 26 stor Projects India Ltd Industrial Contracts & Turnkey Projects 0.11 B Corp Ltd Material Handling Equipments 0.00	antaloon Retail India Ltd	Retail Trade	
in Pharmaceutical Industries Ltd Drug Formulations 0.50 irread Bank Off Commerce Banking Services 0.44 irrental Bank Off Commerce Banking Services 0.44 irrental Bank Off Commerce Banking Services 0.44 irrental Bank Off Commerce Banking Services 0.34 lemmark Pharmaceuticals Ltd Drug Formulations 0.33 lemmark Pharmaceuticals Chemicals Ltd Drug Formulations 0.33 eliance Communication Ltd Cellular Mobile Phone Service 0.32 africo Ltd Construction/Erection and Maintenance of Power 0.32 africo Ltd Construction/Erection and Maintenance of Power 0.30 nion Bank Of India Banking Services 0.30 nion Bank Of India Banking Services 0.30 ia Engineering Ltd Castings 0.22 econ Engineering Co Ltd Finance Related Allied Activities 0.29 east Chemicals Ltd Industrial Contracts & Turnkey Projects 0.11 Borp Ltd Material Handling Equipments 0.12 torof Shore Ltd Shipping 0.03 orporate Bonds AAA 4.20 00% Newer Grid 2015 AAA 4.20 00% Newer Grid 2016 AAA 1.97 05%	IG Vysya Bank Ltd	Banking services	0.52
irree Cement Ltd Cement 0.45 harat Electronics Ltd Electronics 0.44 irrental Bank Off Commerce Banking Services 0.40 irranal Healthcare Limited Drug Formulations 0.38 emens India Ltd Switching Apparatus 0.34 lenmark Pharmaceuticals & Chemicals Ltd Drug Formulations 0.33 leinace Communication Ltd Cellular Mobile Phone Service 0.32 mice Communication Ltd Construction/Erection and Maintenance of Power 0.32 larico Ltd Edible Oils 0.30 inon Bank Of India Banking Services 0.30 ina Structures Ltd Construction/Erection and Maintenance of Power 0.22 lat Chemicals Ltd Other Fertilisers 0.20 ia Engineering Ltd Castings 0.25 ata Chemicals Ltd Industrial Contracts & Turnkey Projects 0.11 Istom Projects India Ltd Industrial Contracts & Turnkey Projects 0.11 Istom Projects India Ltd Material Handling Equipments 0.08 orgstat Bank Otel Company 2014 AAA 4.20 O0% Tata Motor 2014 AAA 4.20 O0% Tata Motor 2014 AAA 1.97 AAA 1.97 AAA 1.97	olgate-Palmolive (India) Ltd	Preparation For Oral Or Dental Hygiene	0.52
harat Electronics Ltd Electronics 0.44 irental Bank Of Commerce Banking Services 0.40 iramal Healthcare Limited Drug Formulations 0.38 emens India Ltd Switching Apparatus 0.33 lenmark Pharmaceuticals Ltd Drug Formulations 0.33 lenmark Pharmaceuticals Chemicals Ltd Drug Formulations 0.33 alroco Ltd Construction/Erection and Maintenance of Power 0.32 alroco Ltd Construction/Erection and Maintenance of Oewer 0.32 alroco Ltd Finance Related Allied Activities 0.29 alroch Ltd Construction/Erection and Maintenance of Power 0.30 nion Bank Of India Banking Services 0.30 nion Bank Of India Banking Services 0.30 if astructure Dev Fin Co Ltd Finance Related Allied Activities 0.29 econ Engineering Ltd Costings 0.20 econ Engineering Co Ltd Material Handling Equipments 0.12 sta Chemicals Ltd Industrial Contracts & Turnkey Projects 0.11 B Corp Ltd Material Handling Equipments 0.08 erat Offshore Ltd Shipping 0.03 opporate Bods	un Pharmaceutical Industries Ltd		0.50
Priental Bank Of Commerce Banking Services 0.40 primar Healthcare Limited Drug Fornulations 0.38 emens India Ltd Switching Apparatus 0.33 lenmark Pharmaceuticals Ltd Drug Fornulations 0.33 lenmark Pharmaceuticals Ltd Drug Fornulations 0.33 lenmark Pharmaceuticals Ltd Drug Fornulations 0.33 lance Communication Ltd Cellular Mobile Phone Service 0.32 moles Linfastructures Ltd Construction/Erection and Maintenance of Power 0.32 larico 1td Finance Related Allied Activities 0.30 inon Bank Of India Banking Services 0.30 inon Bank Of India Banking Services 0.30 infastructure Dev Fin Co Ltd Finance Related Allied Activities 0.29 ata Chemicals Ltd Other Fertilisers 0.20 econ Engineering Co Ltd Material Handling Equipments 0.12 roop Ltd Entertainment 0.09 ent Ltd Material Handling Equipments 0.03 opporate Bonds 26.56 00% 00% Power Grid 2015 AAA 2.29 120% Runz Electric Corp. 2013 AAA 2.29 20% Power Grid 2015 AAA 1.90 20% Power Grid 2015 <	hree Cement Lta		0.45
iramal Healthcare LimitedDrug Formulations0.38emems India IdSwitching Apparatus0.34lenmark Pharmaceuticals LtdDrug Formulations0.33lenmark Pharmaceuticals & Chemicals LtdDrug Formulations0.33lance Communication LtdCellular Mobile Phone Service0.32maice Linfrastructures LtdConstruction/Erection and Maintenance of Power0.32arico LtdEdilar Construction/Erection and Maintenance of Power0.30nion Bark Of IndiaBanking Services0.30nion Bark Of IndiaBanking Services0.30at Chemicals LtdConstruction/Erection and Maintenance of Power0.29ia Engineering LtdCastings0.25at Chemicals LtdOther Fertilisers0.20econ Engineering Co LtdTransformers0.12Istom Projects India LtdIndustrial Contracts & Turnkey Projects0.11B Corp LtdMaterial Handling Equipments0.09emol LtdMaterial Handling Equipments0.00orporate BodsAAA4.2000% Indian Hotel Company 2014AAA2.2920% HDFC Ltd 2012AAA1.9720% HDFC Ltd 2011AAA1.9720% HDFC 2014AAA1.6320% HDFC 2015AAA1.6320% HDFC 2016AAA1.6320% HDFC 2017AAA0.6520% HDFC 2018AAA0.6520% HDFC 2013AAA0.6520% HDFC 2014AAA0.6520% HDFC 2015AAA <td>riental Bank Of Commerce</td> <td></td> <td></td>	riental Bank Of Commerce		
emens India Ltd Switching Apparatus 0.34 lemmark Pharmaceuticals Ltd Drug Formulations 0.33 ishman Pharmaceuticals Ltd Drug Formulations 0.33 ishman Pharmaceuticals & Chemicals Ltd Cellular Mobile Phone Service 0.32 maice Ltd Cellular Mobile Phone Service 0.32 maice Ltd Cellular Mobile Phone Service 0.30 nicon Ltd Cellular Mobile Phone Service 0.30 nicon Bank Of India Banking Services 0.30 nion Bank Of India Banking Services 0.30 a Engineering Ltd Castings 0.25 con Engineering Co Ltd Finance Related Allied Activities 0.29 ata Chemicals Ltd Other Fertilisers 0.20 econ Engineering Co Ltd Material Handling Equipments 0.12 reco Ltd Transformers 0.11 B Corp Ltd Entertainment 0.09 eral Offshore Ltd Shipping 0.03 opporate Bonds 26.56 00% Power Crid 2015 AAA 4.20 00% Rower Crid 2015 AAA 1.90 1.75% Rural Electric Corp Ltd 2011 AAA 1.90 90% Power Crid 2015 AAA 1.62 90% Power Crid 2015 AAA <td>ramal Healthcare Limited</td> <td>Drug Formulations</td> <td></td>	ramal Healthcare Limited	Drug Formulations	
lenmark Pharmaceuticals Ltd Drug Formulations 0.33 siman Pharmaceuticals Chemicals Ltd Drug Formulations 0.33 eliance Communication Ltd Cellular Mobile Phone Service 0.32 molex Infrastructures Ltd Construction/Erection and Maintenance of Power 0.32 arico Ltd Edible Oils 0.30 nion Bank Of India Banking Services 0.30 a Engineering Ltd Castings 0.29 a Engineering Ltd Castings 0.20 econ Engineering Ltd Other Fertilisers 0.20 econ Engineering Co Ltd Material Handling Equipments 0.12 stom Projects India Ltd Industrial Contracts & Turnkey Projects 0.11 Stom Projects India Ltd Industrial Contracts & Turnkey Projects 0.11 B Corp Ltd Material Handling Equipments 0.08 reat Offshore Ltd Material Handling Equipments 0.08 offshore Ltd Sipping 0.03 oprate Bonds 2.29 26.56 O0% Indian Hotel Company 2014 AAA 4.20 O0% Indian Hotel Company 2014 AAA 2.29 20% HDFC Ltd 2012 AAA 1.90 95% PFC 2016 AAA 1.90 95% PFC 2016 AAA 1.63		Switching Apparatus	0.30
shman Pharmaceuticals & Chemicals Ltd Drug Formulations 0.33 Bilance Communication Ltd Cellular Mobile Phone Service 0.32 mplex Infrastructures Ltd Construction/Erection and Maintenance of Power 0.32 arico Ltd Edible Oils 0.30 nion Bank Of India Banking Services 0.30 firstructure Dev Fin Co Ltd Finance Related Allied Activities 0.29 a Engineering Ltd Castings 0.25 coon Engineering Co Ltd Material Handling Equipments 0.12 coon Engineering Co Ltd Material Handling Equipments 0.12 coon Engineering Co Ltd Industrial Contracts & Turnkey Projects 0.11 B Corp Ltd Entertainment 0.09 milt td Material Handling Equipments 0.03 Down Foreicts India Ltd Shipping 0.03 Stop Prote Bonds 2656 00% Down Foreict India Ltd AAA 4.20 O0% Notro Crid 2015 AAA 2.29 20% Hore Crid 2015 AAA 1.90 95% Power Grid 2015 AAA <t< td=""><td></td><td>Drug Formulations</td><td></td></t<>		Drug Formulations	
molex.Infrastructures.Itd Construction/Erection and Maintenance of Power 0.32 arico.1td Edible Oils 0.30 nion.Bank Of India Banking Services 0.30 fastructure Dev Fin Co.Ltd Finance Related Allied Activities 0.29 a Engineering Ltd Castings 0.25 ta Chemicals.Ltd Other Fertilisers 0.20 econ Engineering Co.Ltd Material Handling Equipments 0.12 stom Projects India Ltd Industrial Contracts & Turnkey Projects 0.11 B Corp Ltd Material Handling Equipments 0.09 mult td Entertainment 0.09 myorp ate Bonds 26.56 00% Tata Motor 2014 AAA 5.55 50% Rurel Electric Corp.2013 AAA 4.20 00% Indian Hotel Company 2014 AA 2.29 20% HDFC Ltd 2012 AAA 1.97 95% Power Corld AAA 1.63 05% IDFC 2014 AAA 1.64 .75% Relarce Ind 2015 AAA 1.64 .75% Relarce Ind 2018 AAA 1.62 .00% HDFC 2010 AAA 0.85 <td>ishman Pharmaceuticals & Chemicals Ltd</td> <td></td> <td>0.33</td>	ishman Pharmaceuticals & Chemicals Ltd		0.33
molex.Infrastructures.Itd Construction/Erection and Maintenance of Power 0.32 arico.1td Edible Oils 0.30 nion.Bank Of India Banking Services 0.30 fastructure Dev Fin Co.Ltd Finance Related Allied Activities 0.29 a Engineering Ltd Castings 0.25 ta Chemicals.Ltd Other Fertilisers 0.20 econ Engineering Co.Ltd Material Handling Equipments 0.12 stom Projects India Ltd Industrial Contracts & Turnkey Projects 0.11 B Corp Ltd Material Handling Equipments 0.09 mult td Entertainment 0.09 myorp ate Bonds 26.56 00% Tata Motor 2014 AAA 5.55 50% Rurel Electric Corp.2013 AAA 4.20 00% Indian Hotel Company 2014 AA 2.29 20% HDFC Ltd 2012 AAA 1.97 95% Power Corld AAA 1.63 05% IDFC 2014 AAA 1.64 .75% Relarce Ind 2015 AAA 1.64 .75% Relarce Ind 2018 AAA 1.62 .00% HDFC 2010 AAA 0.85 <td>eliance Communication Ltd</td> <td>Cellular Mobile Phone Service</td> <td>0.32</td>	eliance Communication Ltd	Cellular Mobile Phone Service	0.32
arico Ltd Edible Oils 0.30 ion Bank Of India Banking Services 0.30 frastructure Dev Fin Co Ltd Finance Related Allied Activities 0.29 a Engineering Ltd Castings 0.25 a Complexent and	mplex Infrastructures Ltd	Construction/Erection and Maintenance of Power	0.32
nion Bank Of India Banking Services 0.30 a fingineering Ltd Castings 0.29 a fingineering Ltd Castings 0.20 accon Engineering Ltd Other Fertilisers 0.20 accon Engineering Co Ltd Material Handling Equipments 0.12 accon Engineering Co Ltd Material Handling Equipments 0.12 accon Engineering Co Ltd Industrial Contracts & Turnkey Projects 0.11 accon Engineering Co Ltd Industrial Contracts & Turnkey Projects 0.11 accon Engineering Co Ltd Material Handling Equipments 0.09 accon Engineering Contracts & Turnkey Projects 0.11 0.01 accon Engineering Contracts & Turnkey Projects 0.01 0.03 accon Engineering Contracts & Turnkey Projects 0.03 0.03 accon Engineering Contracts & Turnkey Projects 0.03 0.03 acting Contracts & Turnkey Projects 0.04 1.23 advalue Company 2014 AAA 2.29 20% Power Grid 2015 AAA	arico Ltd	Edible Oils	0.30
frastructure Dev Fin CoLtd Finance Related Alfied Activities 0.29 a Engineering Ltd Castings 0.25 ta Chemicals Ltd Other Fertilisers 0.20 econ Engineering CoLtd Material Handling Equipments 0.12 to Cld Transformers 0.12 stom Projects India Ltd Industrial Contracts & Turnkey Projects 0.11 B Corp Ltd Entertainment 0.09 mml Ltd Material Handling Equipments 0.03 own Tata Motro 2014 AAA 26.56 00% Tata Motro 2014 AAA 4.20 00% Inata Motro 2014 AAA 4.20 00% Indian Hotel Company 2014 AA 2.29 20% HDFC Ltd 2012 AAA 1.97 20% HDFC 2014 AAA 1.90 95% PFC 2016 AAA 1.63 05% IDFC 2014 AAA 1.63 05% HDFC 2013 AAA 1.63 05% HDFC 2013 AAA 0.65 05% HDFC 2013 AAA 0.65 05% HDFC 2013 AAA	nion Bank Of India	Banking Services	0.30
econ Engineering Co Ltd Material Handling Equipments 0.12 nco Ltd Transformers 0.12 stom Projects India Ltd Industrial Contracts & Turnkey Projects 0.11 B Corp Ltd Entertainment 0.09 sml Ltd Material Handling Equipments 0.08 seat Offshore Ltd Shipping 0.03 opporate Bonds 26.56 00% Tata Motor 2014 AAA 4.20 00% Indian Hotel Company 2014 AAA 2.29 00% HDFC Ltd 2012 AAA 2.29 00% HDFC Ltd 2012 AAA 1.97 00% HDFC Coll 4 AAA 1.90 95% PFC 2016 AAA 1.63 05% HDFC 2012 AAA 1.63 05% HDFC 2013 AAA 1.63 05% HDFC 2013 AAA 0.85 06% HDFC 2014 AAA 0.65 05% HDFC 2013 AAA 1.63 05% HDFC 2013 AAA 0.76 075% Rural Electric Corp. 2013 AAA 0.76 09% WFC 2012 <td></td> <td></td> <td>0.29</td>			0.29
econ Engineering Co Ltd Material Handling Equipments 0.12 nco Ltd Transformers 0.12 stom Projects India Ltd Industrial Contracts & Turnkey Projects 0.11 B Corp Ltd Entertainment 0.09 sml Ltd Material Handling Equipments 0.08 seat Offshore Ltd Shipping 0.03 opporate Bonds 26.56 00% Tata Motor 2014 AAA 4.20 00% Indian Hotel Company 2014 AAA 2.29 00% HDFC Ltd 2012 AAA 2.29 00% HDFC Ltd 2012 AAA 1.97 00% HDFC Coll 4 AAA 1.90 95% PFC 2016 AAA 1.63 05% HDFC 2012 AAA 1.63 05% HDFC 2013 AAA 1.63 05% HDFC 2013 AAA 0.85 06% HDFC 2014 AAA 0.65 05% HDFC 2013 AAA 1.63 05% HDFC 2013 AAA 0.76 075% Rural Electric Corp. 2013 AAA 0.76 09% WFC 2012 <td></td> <td></td> <td>0.25</td>			0.25
Industrial Contracts & Turnkey Projects 0.12 Stom Projects India Ltd Industrial Contracts & Turnkey Projects 0.11 B Corp Ltd Entertainment 0.09 mil.td Material Handling Equipments 0.08 eat Offshore Ltd Shipping 0.03 Own Tata Motor 2014 AAA 5.55 50% Rural Electric Corp. 2013 AAA 4.20 D0% India Motel Company 2014 AAA 2.23 B0% Power Grid 2015 AAA 2.29 D0% HDT Intel Company 2014 AAA 1.97 D0% HDT Intel Company 2014 AAA 1.97 D0% HDT Intel Company 2014 AAA 1.84 D0% HDT Intel Company 2014 AAA 1.84 D0% HDT Intel Company 2014 AAA 1.90 D5% HDFC 2012 AAA 1.84 D5% DFC 2014 AAA 1.63 D5% IDFC 2013 AAA 1.64 D5% HDFC 2013 AAA 0.76 D0% PFC 2012 AAA 0.76 D0% FC 2012 AAA 0.58 </td <td>ta Chemicals Ltd</td> <td>Other Fertilisers</td> <td>0.20</td>	ta Chemicals Ltd	Other Fertilisers	0.20
stom Projects India Ltd Industrial Contracts & Turnkey Projects 0.11 B Corp Ltd Entertainment 0.09 ml Ltd Material Handling Equipments 0.08 reat Offshore Ltd Shipping 0.03 prorate Bonds 26.56 00% Tatat Motor 2014 AAA 5.55 50% Rural Electric Corp. 2013 AAA 4.20 00% Indian Hotel Company 2014 AAA 2.29 00% HDFC Ltd 2012 AAA 2.29 00% HDFC 2014 AAA 1.90 95% PFC 2016 AAA 1.90 95% PFC 2016 AAA 1.63 05% HDFC 2012 AAA 1.63 05% HDFC 2013 AAA 0.85 075% Rural Electric Corp Ltd 2011 AAA 0.65 05% HDFC 2013 AAA 0.65 075% RURA Lectric Corp. 2013 AAA 0.65 075% RDFC 2012 AAA 0.76 09% PURC Ltd 2018 AAA 0.58 00% PCC 2012 AAA 0.56 09% PURC 2013	econ Engineering Co Ltd	Material Handling Equipments	
B Corp Ltd Entertainment 0.09 multd Material Handling Equipments 0.08 reat Offshore Ltd Shipping 0.03 apporate Bonds	nco Lta	I ransformers	0.12
ml Ltd Material Handling Equipments 0.08 cato Offshore Ltd Shipping 0.03 prorate Bonds 26.56 00% Tata Motor 2014 AAA 5.55 .50% Rural Electric Corp. 2013 AAA 4.20 00% Indian Hotel Company 2014 AAA 2.33 00% Now Grid 2015 AAA 2.29 20% HDFC Ltd 2012 AAA 1.97 40% HDFC 2014 AAA 1.90 95% PFC 2016 AAA 1.84 05% IDFC 2014 AAA 1.63 05% IDFC 2016 AAA 1.63 05% IDFC 2010 AAA 1.63 05% IDFC 2013 AAA 0.85 05% IDFC 2013 AAA 0.65 05% HDFC 2012 AAA 0.76 09% PFC 2013 AAA 0.58 09% RFC 2014 AAA 0.58 09% RFC 2015	storn r rojects india Ltd	Industrial Contracts & Turnkey Projects	0.00
Test Offshore Ltd Shipping 0.03 opporate Bonds 26.56 00% Tata Motor 2014 AAA 5.55 .50% Rural Electric Corp. 2013 AAA 4.20 00% Indian Hotel Company 2014 AAA 2.33 80% Power Grid 2015 AAA 2.29 20% HDFC Ltd 2012 AAA 1.97 40% HDFC 2014 AAA 1.99 95% PFC 2016 AAA 1.63 05% IDFC 2016 AAA 1.63 05% IDFC 2010 AAA 1.63 05% IDFC 2013 AAA 1.04 .75% Rural Electric Corp Ltd 2018 AAA 0.85 90% PFC 2012 AAA 0.76 .90% RFC 2012 AAA 0.76 .90% RFC 2012 AAA 0.58 90% RFC 2012 AAA 0.58 90% RFC 2012 AAA 0.58 90% RFC 2012 AAA 0.58 SH BANK & OTHERS 8.69 8.69 Sh Bank & Others 8.69 8.69	b COLD FIG	Material Handling Equipments	0.09
opporate Bonds 26.56 op% Tata Motrz 2014 AAA 5.55 1.50% Rural Electric Corp. 2013 AAA 4.20 00% India Motel Company 2014 AA 4.20 20% Indian Hotel Company 2014 AA 2.33 30% Power Grid 2015 AAA 2.29 20% HDFC Lid 2012 AAA 1.97 40% HDFC C2014 AAA 1.90 95% PFC 2016 AAA 1.63 1.575% Rural Electric Corp Lid 2011 AAA 1.63 05% IDFC 2010 AAA 1.63 05% IDFC 2013 AAA 1.64 0.75% Rueliance Ind 2018 AAA 0.65 90% PFC 2012 AAA 0.65 90% PFC 2013 AAA 0.65 90% PFC 2012 AAA 0.58 90% PFC 2013 AAA 0.58 90% PFC 2012 AAA 0.58 90% RUE Electric Corp. 2013 AAA 0.58 90% RUE Alectric Corp. 2013 AAA 0.58 90% RUE Alectric Corp. 2013 AAA <		Shinning	
00% Tata Motor 2014 AAA 5.55 15,0% Rural Electric Corp. 2013 AAA 4.20 00% Indian Hotel Company 2014 AA + 2.33 00% Indian Hotel Company 2014 AA + 2.29 20% HDFC Cird 2015 AAA 2.29 20% HDFC Cird 2015 AAA 1.97 40% HDFC Cird 2012 AAA 1.90 95% PFC 2016 AAA 1.63 05% IDFC 2010 AAA 1.63 05% IDFC 2010 AAA 1.62 05% IDFC 2013 AAA 0.85 075% Reira Electric Corp. Ltd 2011 AAA 0.85 075% Reira Electric Corp. Ltd 2011 AAA 0.63 075% Reira Electric Corp. Ltd 2011 AAA 0.64 075% Reira Electric Corp. Ltd 2018 AAA 0.65 075% Reira Electric Corp. 2013 AAA 0.76 090% RUral Electric Corp. 2013 AAA 0.58 Sth BANK & Others 8.69	orporate Bonds	Subbulg	26.56
5.90% Rural Electric Corp. 2013 AAA 4.20 00% Indian Hotel Company 2014 AA + 2.33 80% Power Crid 2015 AAA 2.29 20% HDEC Ltd 2012 AAA 1.97 40% HDFC 2014 AAA 1.90 95% PFC 2016 AAA 1.84 75% Rural Electric Corp Ltd 2011 AAA 1.63 05% IDFC 2010 AAA 1.63 05% IDFC 2010 AAA 1.62 05% IDFC 2013 AAA 1.64 07% Reliance Ind 2018 AAA 0.85 90% PFC 2012 AAA 0.76 90% RFC 2012 AAA 0.58 SH BANK & OTHERS 8.69 8h Bank & Others 8.69	00% Tata Motor 2014	AAA	5.55
00% Indian Hotel Company 2014 AA 2.33 00% Power Grid 2015 AAA 2.29 20% HDFC Cold 2015 AAA 1.97 00% HDFC Cold AAA 1.90 95% PFC 2016 AAA 1.84 75% Rural Electric Corp Ltd 2011 AAA 1.63 5% IDFC 2010 AAA 1.63 5% IDFC 2013 AAA 1.64 75% Reliance Ind 2018 AAA 0.85 90% PFC 2012 AAA 0.76 90% BFC 2013 AAA 0.63 90% RFC 2014 AAA 0.68 90% BFC 2012 AAA 0.76 90% BFC 2013 AAA 0.58 SH BANK & OTHERS 8.69 8h Bank & Others 8.69	50% Rural Electric Corp. 2013		4.20
20% HDFC Ltd 2012 AAA 1.97 40% HDFC 2014 AAA 1.90 95% PFC 2016 AAA 1.84 75% Rural Electric Corp Ltd 2011 AAA 1.63 05% IDFC 2010 AAA 1.63 05% IDFC 2010 AAA 1.62 05% HDFC 2013 AAA 1.04 0.75% Rural Electric Corp. 2013 AAA 0.85 90% PFC 2012 AAA 0.76 90% RFC 2013 AAA 0.58 90% RFC 2013 AAA 0.58 90% RFC 2013 AAA 0.58 84H BANK & OTHERS 8.69 85H Bank & Others 8.69	00% Indian Hotel Company 2014	AA+	2.33
20% HDFC Ltd 2012 AAA 1.97 40% HDFC 2014 AAA 1.90 95% PFC 2016 AAA 1.84 1,75% Rural Electric Corp Ltd 2011 AAA 1.63 05% IDFC 2010 AAA 1.63 05% IDFC 2010 AAA 1.62 05% HDFC 2013 AAA 1.04 0.75% Reliance Ind 2018 AAA 0.85 90% PFC 2012 AAA 0.76 90% RVA LElectric Corp. 2013 AAA 0.58 ASH BANK & OTHERS 8.69 sh Bank & Others 8.69	80% Power Grid 2015	AAA	
40% HDFC 2014 AAA 1.90 95% PFC 2016 AAA 1.84 .75% Rural Electric Corp Ltd 2011 AAA 1.63 05% IDFC 2010 AAA 1.62 05% IDFC 2013 AAA 1.62 05% HDFC 2013 AAA 1.04 .75% Reliance Ind 2018 AAA 0.85 90% PFC 2012 AAA 0.76 .90% Rural Electric Corp. 2013 AAA 0.58 SH BANK & OTHERS 8.69 sh Bank & Others 8.69	20% HDFC Ltd 2012	AAA	1.97
95% PFC 2016 AAA 1.84 1,75% Rural Electric Corp Ltd 2011 AAA 1.63 05% IDFC 2010 AAA 1.62 05% HDFC 2013 AAA 1.64 0.75% Rural Electric Corp Ltd 2011 AAA 1.63 0.75% Rural Electric Corp 2013 AAA 0.85 90% PFC 2012 AAA 0.76 90% RUral Electric Corp. 2013 AAA 0.58 SAH Bank & OTHERS 8.69 sh Bank & Others 8.69	40% HDFC 2014		1.90
0.75% Reliance ind 2018 AAA 0.85 0.90% PFC 2012 AAA 0.76 0.90% Regression of the second sec	95% PEC 2016	AAA	1.84
0.75% Reliance ind 2018 AAA 0.85 0.90% PFC 2012 AAA 0.76 0.90% Regression of the second sec	1.75% Rural Electric Corp Ltd 2011	AAA	
0.75% Reliance ind 2018 AAA 0.85 0.90% PFC 2012 AAA 0.76 0.90% Regression of the second sec	.05% IDFC 2010	AAA	1.62
0.75% Reliance ind 2018 AAA 0.85 0.90% PFC 2012 AAA 0.76 0.90% Regression of the second sec	.50%HDFC 2013		
0.90% Rural Electric Corp. 2013 AAA 0.58 ASH BANK & OTHERS ash Bank & Others 8.69 ash Bank & Others 8.69	0.75% Reliance Ind 2018	AAA	0.85
ASH BANK & OTHERS 8.69 ash Bank & Others 8.69	.90% PFC 2012		
ASH BANK & OTHERS 8.69 ash Bank & Others 8.69	0.90% Rural Electric Corp. 2013	AAA	
asir balik & Quiets 8.69	ASH BANK & OTHERS		8.69
	ash dahk & Others		



Sector	% to NAV
Banking Services	12.78
Computer Software	5.77
Refinery	4.76
Drug Formulations	3.51
Industrial Contracts & Turnkey Projects	2.70
Housing Finance Services	2.68
Cigarettes	2.65
Prime Movers	2.18
Cellular Mobile Phone Service	2.06
Construction Of Roads, Bridges, Tunnels Etc.	1.99
Finished Steel	1.77
Petroleum Oil	1.66
Motorcycles	1.65
Copper & Copper Products	1.42
Motors & Generators	1.38
Cement	1.23
Weaving, Manufacturing Of Man-Made Fiber	1.19
Utility Vehicles Including Jeeps	1.16
Diversified	1.05
Storage Batteries	1.02
Paints & Varnishes	0.98
Thermal Electricity	0.97
Lng Storage And Distribution	0.86
Service Activities Incidental To Oil And Gas Extra	0.85
Cosmetics/Soaps/Toiletries/Detergents	0.82
LPG Storage And Distribution	0.75
Coal Based Thermal Electricity	0.68
Civil Engineering	0.60
Retail Trade	0.55
Preparation For Oral Or Dental Hygiene	0.52
Electronics	0.44
Switching Apparatus	0.34
Construction/Erection and Maintenance of Power	0.32
Edible Oils	0.30
Finance Related Allied Activities	0.29
Castings	0.25
Material Handling Equipments	0.21
Other Fertilisers	0.20
Transformers	0.12
Entertainment	0.09
Shipping	0.03
Corporate Bonds	26.56
Cash Bank & Others	8.69
Tota	100.00



Whole Life Income Fund

Investment Report January, 2010

Investment Objective: The primary investment objective of the fund is to generate income through investing in a range of debt and money market instruments of various maturities with a view to maximising the optimal balance between yield, safety and liquidity. The Fund will have no investments in equity or equity-linked instruments at any point of time.

NAV Calculation: Daily

Tax Benefits: Premiums paid under this plan are eligible for tax benefits under Section 80C of the Income Tax Act, 1961. Also, any sum received under this plan is exempt from tax under Section 10(10D) of the Income Tax Act, 1961 and are subject to amendments made therein from time to time.

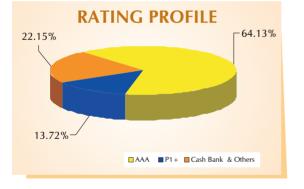
Fund Manager: Mr. Saravana Kumar

PERFORMANCE - WHOLE LIFE INCOME FUND

(NAV [in Rs.] & CRISIL Composite Bond Fund Index as on 29-Jan-10 is 12.0230 and 1575.3191 respectively)

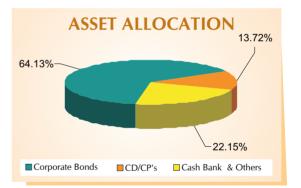
PERIOD	DATE	NAV	CRISIL Composite Bond Fund Index	NAV Change	INDEX Change
Last 1 Month	31-Dec-09	11.9430	1566.5262	0.67%	0.56%
Last 3 Months	30-Oct-09	11.8230	1548.1524	1.69%	1.75%
Last 6 Months	31-Jul-09	11.6830	1543.0987	2.91%	2.09%
Last 1 Year	30-Jan-09	11.0800	1504.7636	8.51%	4.69%
Since Inception	8-Jan-07	10.0000	1298.7900	6.21%	6.51%

Note: The investment income and prices may go down as well as up. "Since Inception" period returns are calculated as per CAGR.



RATING	% to NAV
AAA	64.13
P1+	13.72
Cash Bank & Others	22.15
Total	100.00





ASSET ALLOCATION	% to NAV
Corporate Bonds	64.13
CD/CP's	13.72
Cash Bank & Others	22.15
Net Assets	100.00

PORTFOLIO		
Instrument	Rating	% of NAV
Corporate Bonds		64.13
11.50% RECL 2013	AAA	11.74
9.45% LIC Housing 2012	AAA	10.06
8.80% Power Grid 2015	AAA	9.70
6.98% IRFC 2012	AAA	9.65
8.40% Exim Bank 2010	AAA	6.34
6.90% PFC 2012	AAA	4.80
7.40% Infrastructure 2012	AAA	3.85
9.50% HDFC 2013	AAA	2.53
2.00% Tata Motors Ltd 2014	AAA	2.52
7.20% HDFC 2010	AAA	2.42
10.00% PFC 2012	AAA	0.51
CD/CP's		13.72
Bank of Baroda 2010 - CD	P1+	6.86
State Bank of Patiala 2010 - CD	P1+	6.86
Cash Bank & Others		22.15
Cash Bank & Others		22.15
Net Assets		100.00

Whole Life Stable Growth Fund

Investment Report January, 2010

Investment Objective: The primary investment objective of the Fund is to provide reasonable returns with low to medium risk.

NAV Calculation: Daily

Tax Benefits: Premiums paid under this plan are eligible for tax benefits under Section 80C of the Income Tax Act, 1961. Also any sum received under this plan is exempt from tax under Section 10(10D) of the Income Tax Act, 1961 and are subject to amendments made therein from time to time.

Fund Manager: Mr. Saravana Kumar

PERFORMANCE - WHOLE LIFE STABLE GROWTH FUND (NAV [in Rs.] as on 29-Jan-10 is 12.0230)

PERIOD	DATE	NAV	NAV Change	INDEX Change	ASSET ALLOCATION	% to NAV
Last 1 Month	31-Dec-09	12.1460	-1.01%	-2.12%	Equity	30.06
Last 3 Months	30-Oct-09	11.7500	2.32%	2.50%	Corporate Bonds	44.29
Last 6 Months	31-Jul-09	11.4930	4.61%	3.37%	CD/CP's	9.31
Last 1 Year	30-Jan-09	9.4020	27.88%	30.74%	Cash Bank & Others	16.33
Since Inception	8-Jan-07	10.0000	6.21%	6.83%	Net Asset	100.00

Note: The investment income and prices may go down as well as up. "Since Inception" period returns are calculated as per CAGR.

PORTFOLIO		
Instrument	Industry	% of NAV
Equity		30.06
Reliance Industries Ltd	Refinery	2.56
Infosys Technologies Ltd ICICI Bank Ltd	Computer Software Banking Services	1.70 1.50
Bharat Heavy Electricals Ltd	Prime Movers	1.30
ITC Ltd	Cigarettes	1.29
HDFC Bank	Banking Services	1.24
Larsen And Toubro Ltd	Industrial Contracts & Turnkey Projects	1.22
Oil & Natural Gas Corp Ltd	Petroleum Oil	1.02
Bharti Airtel Ltd	Cellular Mobile Phone Service	0.99
State Bank Of India Crompton Greaves Ltd	Banking Services	0.96
Axis Bank Ltd	Motors & Generators Banking Services	0.82 0.70
Sintex Industries Ltd	Diversified	0.68
Exide Industries Ltd	Storage Batteries	0.66
Sterlite Industries (India) Ltd	Copper & Copper Products	0.65
Bank Of Baroda	Banking Services	0.62
United Spirits Ltd	Ethyl Alcohol (Strength Less Than 80%)	0.60
HDFC Ltd	Housing Finance Services	0.58
NTPC Ltd	Thermal Electricity	0.58
Glaxosmithkline Consumer Healthcare Ltd	Drug Formulations	0.52
Jaiprakash Associates Ltd Asian Paints (India) Ltd	Construction Of Roads, Bridges, Tunnels Etc. Paints & Varnishes	0.51 0.50
Mahindra And Mahindra Ltd	Utility Vehicles Including Jeeps	0.50
Punjab National Bank	Banking Services	0.50
Wipro Ltd	Computer Software	0.48
Oriental Bank Of Commerce	Banking Services	0.46
LIC Housing Finance Ltd	Housing Finance Services	0.45
Tata Steel Ltd	Finished Steel	0.42
Hindustan Unilever Ltd	Cosmetics/Soaps/Toiletries/Detergents	0.42
Punj Lloyd Ltd	Civil Engineering	0.41
Cesc Ltd	Coal Based Thermal Electricity	0.38
Ivrcl Infrastructures & Projects Ltd	Construction Of Roads, Bridges, Tunnels Etc.	0.38
Simplex Infrastructures Ltd Shree Cement Ltd	Construction/Erection and Maintenance of Power	0.38
Colgate-Palmolive (India) Ltd	Cement Preparation For Oral Or Dental Hygiene	0.34
Gujarat State Petronet Ltd	Ing Storage And Distribution	0.33
Sun Pharmaceutical Industries Ltd	Lng Storage And Distribution Drug Formulations	0.32
Bharat Electronics Ltd	Electronics	0.30
Tata Motors Ltd	Heavy Commercial Vehicles	0.27
Dishman Pharmaceuticals & Chemicals Ltd	Drug Formulations	0.27
Union Bank Of India	Banking Services	0.25
Reliance Communication Ltd	Cellular Mobile Phone Service	0.25
Glenmark Pharmaceuticals Ltd	Drug Formulations	0.24
Infrastructure Dev Fin Co Ltd Alstom Projects India Ltd	Finance Related Allied Activities Industrial Contracts & Turnkey Projects	0.22
Marico Ltd	Edible Oils	0.21
Piramal Healthcare Limited	Drug Formulations	0.18
Abb Ltd	Switchgears	0.12
Tata Chemicals Ltd	Other Fertilisers	0.12
Aia Engineering Ltd	Castings	0.09
Elecon Engineering Co Ltd	Material Handling Equipments	0.04
Emco Ltd	Transformers	0.04
Beml Ltd	Material Handling Equipments	0.02
Great Offshore Ltd Corporate Bonds	Shipping	0.01 44.29
6 98% IREC 2012	AAA	7.86
6.98% IRFC 2012 7.90% RECL 2012	AAA	5.92
10.75% Reliance Ind 2018	AAA	5.51
11.50% Rural Electric Corp. 2013	AAA	5.43
9.20% Power Grid 2015	AAA	5.07
8.40% Exim Bank 2010	AAA	4.96
7.20% HDFC 2010	AAA	3.93
2.00% Tata Motor 2014	AAA	2.56
9.50% HDFC 2013 9.05% IDFC 2010	AAA	1.55 1.50
9.05% IDFC 2010 CD/CP's	AAA	1.50 9.31
CD/CF 3	P1 +	4.66
State Bank of Patiala 2010 - CD		T.00
State Bank of Patiala 2010 - CD Bank of Baroda 2010 - CD		4 65
Bank of Baroda 2010 - CD	P1 +	4.65 16.33
		4.65 16.33 16.33

SECTOR STRATEGY

Sector	% to NAV
Banking Services	6.21
Refinery	2.56
Computer Software	2.17
Drug Formulations	1.53
Industrial Contracts & Turnkey Projects	1.43
Prime Movers	1.30
Cigarettes	1.29
Cellular Mobile Phone Service	1.24
Housing Finance Services	1.04
Petroleum Oil	1.02
Construction Of Roads, Bridges, Tunnels Etc.	0.88
Motors & Generators	0.82
Diversified	0.68
Storage Batteries	0.66
Copper & Copper Products	0.65
Ethyl Alcohol (Strength Less Than 80%)	0.60
Thermal Electricity	0.58
Paints & Varnishes	0.50
Utility Vehicles Including Jeeps	0.50
Finished Steel	0.42
Cosmetics/Soaps/Toiletries/Detergents	0.42
Civil Engineering	0.41
Coal Based Thermal Electricity	0.38
Construction/Erection and Maintenance of Powe	
Cement	0.34
Preparation For Oral Or Dental Hygiene	0.33
Lng Storage And Distribution	0.33
Electronics	0.30
Heavy Commercial Vehicles	0.27
Finance Related Allied Activities	0.22
Edible Oils	0.19
Switchgears	0.12
Other Fertilisers	0.12
Castings	0.09
Material Handling Equipments	0.06
Transformers	0.04
Shipping	0.01
Corporate Bonds	44.29
CD/CP's	9.31
Cash Bank & Others	16.33
Total	100.00





Whole Life Mid-Cap Equity Fund

Investment Report January, 2010

Investment Objective: The primary investment objective of the fund is to generate long-term capital appreciation from a portfolio that is invested pre-dominantly in Mid Cap Equity and Mid Cap Equity linked securities.


NAV Calculation: Daily

Tax Benefits: Premiums paid under this plan are eligible for tax benefits under Section 80C of the Income Tax Act, 1961. Also, any sum received under this plan is exempt from tax under Section 10(10D) of the Income Tax Act, 1961 and are subject to amendments made therein from time to time.

Fund Manager: Mr. Saravana Kumar

PERFORMANCE - WHOLE LIFE MID-CAP EQUITY FUND (NAV [in Rs.] & NSE CNX MID-CAP as on 29-Jan-10 is 11.8340 and 7201.85 respectively)


PERIOD	DATE	NAV	NSE CNX MID-CAP	NAV Change	INDEX Change
Last 1 Month	31-Dec-09	12.1680	7432.80	-2.74%	-3.11%
Last 3 Months	30-Oct-09	10.9220	6579.80	8.35%	9.45%
Last 6 Months	31-Jul-09	10.2840	5950.20	15.07%	21.04%
Last 1 Year	30-Jan-09	6.2010	3357.35	90.84%	114.51%
Since Inception	8-Jan-07	10.0000	5156.45	5.66%	11.54%



Note: The investment income and prices may go down as well as up. "Since Inception" period returns are calculated as per CAGR.

SECTOR STRATEGY

Sector	% to NAV
Banking Services	8.27
Drug formulations	8.05 4.73
Computer software Cement	4./3
Construction Of Roads, Bridges, Tunnels Etc.	4.14
Diversified	2.77
Motors & Generators	2.57
Paints & Varnishes	2.49
Minerals	2.34 2.05
Drugs & Pharmaceuticals Pesticides & Pesticide Intermediates, Nec	2.05
Weaving, Manufacturing Of Man-Made Fiber	1.83
Coal Based Thermal Electricity	1.81
Lng Storage And Distribution	1.80
Material Handling Equipments	1.74
Manufacture Of Pharmaceuticals, Medicinal Chemical	1.71
Civil engineering works Storage Batteries Retail Trade	1.71
Retail Trade	1.60
Financial Institutions	1.50
Manufacture Of Rubber Tyres And Tubes	1.46
Towers & Lattice Masts	1.45
Preparation For Oral Or Dental Hygiene Ethyl Alcohol (Strength Less Than 80%)	1.43
Ethyl Alcohol (Strength Less Than 80%)	1.39
Castings NBFCs(including hire purchase/leasing companies)	1.36
Steel	1.33 1.29
Electronics	1.25
Cosmetics/Soaps/Toiletries/Detergents	1.18
Transformers	1.09
Refinery Lube oils & lubricants	1.03
Construction - Civil / Turnkey - Large	0.96
Heavy commercial vehicles	0.96
Biaxially oriented polypropylene film	0.94
All India Development Institutions (Dfis)	0.94
Trade In Minerals & Energy Sources	0.93
Automobiles	0.91
Shipping Copper & Copper Products	0.90
Steam Boilers	0.80
Industrial Contracts & Turnkey Projects	
Construction/Erection and Maintenance of Power	0.77 0.76
Other Fertilisers	0.75
Dairy products	0.71
Transport Services Support Systems Housing Finance Services	0.69
Railway Wagons, Coaches Etc.	0.60
Paper And Paper Products	0.56
Tea	0.53 0.52
auto ancillary	0.52
Internal Combustion Engines	0.51
Soaps	0.41
Media-Broadcasting Switching Apparatus	0.36
LNG Storage & Distribution	0.27
Construction/erection and maintenance of power.	0.14
Power Transmission Line Services	0.13
Mobile Cranes	0.09
CD/CP's Cash Bank & Others	2.35 6.27
Total	6.2/
Total	100.00
	• Augure
SECTOR-WISE BREAK-UP	Anny Conservation Anny Conservation Annumber of Marcin, Mollays, Navada Nor- Marcine Anti-Annumber of Marcine Annumber of Marcine
0.36% - 0.34% 0.27% 0.13% - 6.77%	Autoriana & Parinte Handrahm, Nar Sachard Honoraliannon Marine Handrag Kappanish Sachar January and



ASSET ALLOCATION	% to NAV
Equity	91.38
CD/CP's	2.35
Cash Bank & Others	6.27
Net Assets	100.00

PORTFOLIO	Inducti
Instrument	Industr
Equity Crompton Greaves Ltd	Motors & Gener
Asian Paints (India) Ltd	Motors & Gener Paints & Varnish
Sesa Goa Ltd Mphasis Ltd	Minerals
Shree Cement Ltd	Computer softwa Cement
Shree Cement Ltd Lupin Ltd	Drugs & Pharma Banking Service
Union Bank Of India	Banking Service
Cadila Healthcare Ltd Bank Of Baroda	Drug formulatio Banking Service
United Phosphorus Ltd	Pesticides & Pes
Sintex Industries Ltd	Diversified
Glaxosmithkline Consumer Healthcare Ltd Aditya Birla Nuvo Ltd	Drug Formulatio Weaving Manu
Aditya Birla Nuvo Ltd Patni Computer Systems Ltd	Computer Softw
Cesc Ltd	Weaving, Manu Computer Softw Coal Based Ther Lng Storage And
Gujarat State Petronet Ltd	Civil engineerin
Lanco Infratech Ltd Aurobindo Pharma Ltd Exide Industries Ltd	Civil engineerin Manufacture Of
Exide Industries Ltd	Storage Batteries
Piramal Healthcare Limited	Drug Formulatio
Nagariuna Cons Co Ltd	Cement Construction Of
Piramal Healthcare Limited Ultratech Cement Ltd Nagarjuna Cons Co Ltd Pantaloon Retail India Ltd	Construction Of Retail Trade
Power Finance Corp Ltd Apollo Tyres Ltd	Einancial Institut
IVOU Structures Ltd	Manufacture Of Towers & Lattice
Colgate-Palmolive (India) Ltd IvrcI Infrastructures & Projects Ltd	Preparation For
IvrcI Infrastructures & Projects Ltd	Preparation For Construction Of Ethyl Alcohol (S
United Spirits Ltd Glenmark Pharmaceuticals Ltd	Drug Formulatio
Aia Engineering Ltd	Castings
Aia Engineering Ltd Shriram Transport Finance Co Ltd Jsw Steel Limited	Castings NBFCs(including
Jsw Steel Limited Bharat Electronics Ltd	Steel Electronics
Ing Vysya Bank Ltd	
Ing Vysya Bank Ltd Dishman Pharmaceuticals & Chemicals Ltd	Drug Formulatio
Dabur India Ltd	Banking services Drug Formulatic Cosmetics/Soaps Construction Of
Jaiprakash Associates Ltd Yes Bank Ltd	Construction Of Banking services
Emco Ltd	Transformers
Hindustan Petroleum Corp Ltd	Refinery
Castrol India Ltd Gammon India Ltd	Lube oils & lubr Construction - C
Ashok Leyland Ltd	Heavy commerce
Max India Limited	
Rural Electrification Corporation Ltd	All India Develo Trade In Minera
Tvs Motor Co Ltd	Automobiles
Tys Motor Co Ltd Great Eastern Shipping Co Ltd Voltas Limited	Shipping
Federal Bank Ltd	Diversified Banking services
Sterlite Industries (India) Ltd	Copper & Copp
Sterlite Industries (India) Ltd Thermax Limited	Copper & Coppe Steam Boilers
Alstom Projects India Ltd Tata Chemicals Ltd	Industrial Contra Other Fertilisers
Oriental Bank Of Commerce	Banking Service
Elecon Engineering Co Ltd	Banking Service Material Handlin
Elecon Engineering Co Ltd Nestle India Ltd	Dairy products
Container Corp Of India Ltd Aptech Ltd	Transport Servic Computer softw
Lic Housing Finance Ltd	Housing Finance
Active Television Finance Ltd Titagarh Wagons Ltd Mcnally Bharat Engineering Co Ltd Ballorgur, Induction Ltd	Housing Finance Railway Wagon
Mcnally Bharat Engineering Co Ltd	Material Handlin
Ballarpur Industries Ltd Tata Tea	Paper And Pape Tea
Rocch Ltd	auto ancillary
Cummins India Ltd	auto ancillary Internal Combus
Simplex Infrastructures Ltd	Construction/Ere Material Handlin
Godrei Consumer Products Ltd	Soaps
Godrej Consumer Products Ltd India Cements Ltd Zee News Ltd	Cement
Zee News Ltd	Media-Broadcas
Areva T&D India Ltd Karnataka Bank	Switching Appa Banking service
Karnataka Bank Madras Cements Ltd Gujarat Gas Company Ltd	Cement
Gujarat Gas Company Ltd	Cement LNG Storage & Construction/Ere
Dif Ltd	Construction/Ere
Kec International Ltd Power Grid Corp Of India Ltd	Power Transmis
Power Grid Corp Of India Ltd Action Construction Equipments Ltd Vishal Retail Ltd CD/CP's	Mobile Cranes Retail Trade
Vishal Retail Ltd	Retail Trade
CD/CP's ICICL Bank 2010 - CD	P1 +
CD/CP's ICICI Bank 2010 - CD Axis Bank 2010 - CD	P1 + P1 +
CD/CP's ICICI Bank 2010 - CD Axis Bank 2010 - CD Canara Bank 2010 - CD Cash Bank & Others	P1 + P1 + P1 +

Industry	% of NAV
Motors 9 Conceptors	91.38
Motors & Generators Paints & Varnishes	2.57
Minerals	2 34
Computer software Cement	2.29
Drugs & Pharmaceuticals	2.05
Banking Services	2.01 1.95
Drug formulations Banking Services	1.95 1.94
Pesticides & Pesticide Intermediates, Nec	1.89
Diversified	1.88
Drug Formulations	1.88
Weaving, Manufacturing Of Man-Made Fiber Computer Software Coal Based Thermal Electricity	1.83 1.82
Coal Based Thermal Electricity	1.81
Lng Storage And Distribution Civil engineering works	1.80
Manufacture Of Pharmaceuticals, Medicinal Chemical	1.71 1.71
Storage Batteries	1.65
Drug Formulations	1.65
Cement Construction Of Roads, Bridges, Tunnels Etc.	1.58 1.58 1.56
Retail Trade	1.56
Financial Institutions	1.50
Manufacture Of Rubber Tyres And Tubes Towers & Lattice Masts	1.46 1.45
Preparation For Oral Or Dental Hygiene	.43
Construction Of Roads, Bridges, Tunnels Etc. Ethyl Alcohol (Strength Less Than 80%)	1.40
Ethyl Alcohol (Strength Less Than 80%)	1.39
Drug Formulations	1.36
Castings NBFCs(including hire purchase/leasing companies)	1.36 1.33 1.29
Steel	1.29
Electronics	1.25
Banking services Drug Formulations	1.25 1.25 1.24 1.21
Cosmetics/Soaps/Toiletries/Detergents	1.18
	1.16
Banking services Transformers	1.12 1.09
Refinery	1.03
Lube oils & lubricants Construction - Civil / Turnkey - Large Heavy commercial vehicles	1.01
Construction - Civil / Turnkey - Large	0.96
Biaxially oriented polypropylene film	0.96
All India Development Institutions (Dfis)	0.94 0.93
I rade In Minerals & Energy Sources	0.93
Automobiles Shipping	0.91 0.90
Diversified	0.89
Banking services	0.88
Copper & Copper Products Steam Boilers	0.85
Industrial Contracts & Turnkey Projects	0.80
Other Fertilisers	0.77 0.75
Banking Services Material Handling Equipments	0.75
Material Handling Equipments	0.75 0.75 0.73 0.71
Dairy products Transport Services Support Systems	0.69
Computer software	0.62
Computer software Housing Finance Services Railway Wagons, Coaches Etc. Material Handling Equipments Paper And Paper Products	0.61
Material Handling Equipments	0.60 0.57
Paper And Paper Products	0.56
Tea	0.53
auto ancillary	0.52
Internal Combustion Engines Construction/Erection and Maintenance of Power	0.51
Material Handling Equipments	0.44
Soaps	0.41
Cement Media-Broadcasting	0.39 0.36
Switching Apparatus	0.34
Banking services	0.34 0.33 0.33
Cement LNG Storage & Distribution	0.33 0.27
Construction/Erection and Maintenance of Power	0.27
Construction/erection and maintenance of nower	0.14
Power Transmission Line Services	0.13
Mobile Cranes	0.09
Retail Trade	0.04 2.35
P1 +	1.12
P1 +	0.73 0.50
P1+	0.50

6.27

Whole Life Short-Term Fixed Income Fund

Investment Report January, 2010

Investment Objective: The primary investment objective of the fund is to generate stable returns by investing in fixed income securities having shorter maturity periods. Under normal circumstances, the average maturity of the Fund may be in the range of 1-3 years.

NAV Calculation: Daily

Tax Benefits: Premiums paid under this plan are eligible for tax benefits under Section 80C of the Income Tax Act, 1961. Also, any sum received under this plan is exempt from tax under Section 10(10D) of the Income Tax Act, 1961 and are subject to amendments made therein from time to time.

Fund Manager: Mr. Saravana Kumar

PERFORMANCE - WHOLE LIFE SHORT-TERM FIXED INCOME FUND

(NAV [in Rs.] & CRISIL Short-Term Bond Index as on 29-Jan-10 is 12.1230 and 1620.4374 respectively)

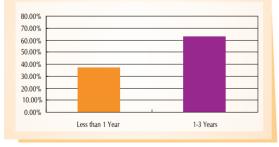
PERIOD	DATE	NAV	CRISIL Short-Term Bond Index	NAV Change	INDEX Change
Last 1 Month	31-Dec-09	12.0450	1612.5226	0.65%	0.49%
Last 3 Months	30-Oct-09	11.9080	1597.9520	1.81%	1.41%
Last 6 Months	31-Jul-09	11.7820	1585.1401	2.89%	2.23%
Last 1 Year	30-Jan-09	11.1910	1525.5280	8.33%	6.22%
Since Inception	8-Jan-07	10.0000	1281.0900	6.49%	7.98%

Note: The investment income and prices may go down as well as up. "Since Inception" period returns are calculated as per CAGR.



RATING	% to NAV
AAA	71.41
P1+	9.42
Cash Bank & Others	19.17
Net Assets	100.00







ASSET ALLOCATION	% to NAV
Corporate Bonds	71.41
CD/CP's	9.42
Cash Bank & Others	19.17
Net Assets	100.00

PORTFOLIO		
Instrument	Rating	% of NAV
Corporate Bonds		71.41
7.90% RECL 2012	AAA	14.99
9.68% IRFC 2012	AAA	13.02
8.40% Exim Bank 2010	AAA	8.37
9.45% LIC Housing 2012	AAA	7.77
6.98% IRFC 2012	AAA	6.63
7.35% HPCL 2012	AAA	6.60
6.84% HDFC 2011	AAA	5.78
7.40% Infrastructure 2012	AAA	4.95
6.90% PFC 2012	AAA	3.30
CD/CP's		9.42
Bank of Baroda 2010 - CD	P1 +	4.71
State Bank of Patiala 2010 - CD	P1+	4.71
Cash Bank & Others		19.17
Cash Bank & Others		19.17
Net Assets		100.00

Future Equity Pension Fund

Investment Report January, 2010

Investment Objective: The primary investment objective of the fund is to generate long-term capital appreciation from a portfolio that is invested pre-dominantly in equity and equity-linked securities.

NAV Calculation: Daily

Tax Benefits: Tax benefits on the premiums paid under Section 80 C and tax exemptions on death benefits under Section 10 (10 D). Upto one-third of the accumulated value can be commuted as tax-free lumpsum on your retirement day.

Fund Manager: Mr. Saravana Kumar

PERFORMANCE - FUTURE EQUITY PENSION FUND (NAV [in Rs.] & S&P CNX NIFTY as on 29-Jan-10 is 10.7750 and 4882.05 respectively)

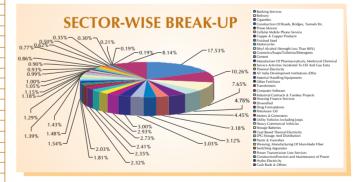
PERIOD	DATE	NAV	S&P CNX NIFTY	NAV Change	INDEX Change
Last 1 Month	31-Dec-09	11.3490	5201.05	-5.06%	-6.13%
Last 3 Month	30-Oct-09	10.4310	4711.70	3.30%	3.62%
Last 6 Month	31-Jul-09	10.0070	4636.45	7.67%	5.30%
Last 1 Year	30-Jan-09	6.2980	2874.80	71.09%	69.82%
Since Inception	4-Feb-08	10.0000	5463.50	3.83%	-5.51%

Note: The investment income and prices may go down as well as up. "Since Inception" period returns are calculated as per CAGR.

PORTFOLIO		
Instrument	Industry	% of NAV
Equity	Í Í Í Í Í Í Í Í Í Í Í Í Í Í Í Í Í Í Í	91.87
Reliance Industries Ltd	Refinery	7.65
Infosys Technologies Ltd	Computer Software	6.17
ICICI Bank Ltd	Banking Services	5.17
Larsen And Toubro Ltd	Industrial Contracts & Turnkey Projects	4.75
ITC Ltd	Cigarettes	4.45
HDFC Bank	Banking Services	3.92
HDFC Ltd	Housing Finance Services	3.18
Bharat Heavy Electricals Ltd	Prime Movers	3.00
State Bank Of India	Banking Services	2.84
Bharti Airtel Ltd	Cellular Mobile Phone Service	2.73
Oil & Natural Gas Corp Ltd	Petroleum Oil	2.41
Sterlite Industries (India) Ltd	Copper & Copper Products	2.35
Crompton Greaves Ltd	Motors & Generators	2.32
Bank Of Baroda	Banking Services	2.31
Tata Steel Ltd	Finished Steel	2.03
Axis Bank Ltd	Banking Services	2.01
Sintex Industries Ltd	Diversified	1.91
Mahindra And Mahindra Ltd	Utility Vehicles Including Jeeps	1.81
Wipro Ltd	Computer Software	1.73
Ivrcl Infrastructures & Projects Ltd	Construction Of Roads, Bridges, Tunnels Etc.	1.64
Bajaj Auto Ltd - New Shs	Motorcycles	1.54
Tata Motors Ltd	Heavy Commercial Vehicles	1.48
Jaiprakash Associates Ltd	Construction Of Roads, Bridges, Tunnels Etc.	1.47
United Spirits Ltd	Ethyl Alcohol (Strength Less Than 80%)	1.43
Cipla Ltd	Drug Formulations	1.41
Exide Industries Ltd	Storage Batteries	1.39
Mphasis Ltd	Computer software	1.33
Hindustan Unilever Ltd	Cosmetics/Soaps/Toiletries/Detergents	1.29
Punjab National Bank	Banking Services	1.28
Cesc Ltd	Coal Based Thermal Electricity	1.18
Grasim Industries Ltd	Cement	1.15
Voltas Limited	Diversified	1.12
Gail India Ltd	LPG Storage And Distribution	1.05
Patni Computer Systems Ltd	Computer Software	1.03
Dr Reddys Laboratories Ltd	Manufacture Of Pharmaceuticals, Medicinal Chemical	1.00
Asian Paints (India) Ltd	Paints & Varnishes	0.99
Oil India Ltd	Service Activities Incidental To Oil And Gas Extra	0.93
Aditya Birla Nuvo Ltd	Weaving, Manufacturing Of Man-Made Fiber	0.90
Glenmark Pharmaceuticals Ltd	Drug Formulations	0.86
NTPC Ltd	Thermal Electricity	0.86
Sun Pharmaceutical Industries Ltd	Drug Formulations	0.66
Siemens India Ltd	Switching Apparatus	0.62
Rural Electrification Corporation Ltd	All India Development Institutions (Dfis)	0.62
Power Grid Corp Of India Ltd	Power Transmission Line Services	0.50
DLF Ltd	Construction/Erection and Maintenance of Power	0.30
Mcnally Bharat Engineering Co Ltd	Material Handling Equipments	0.21
Tata Chemicals Ltd	Other Fertilisers	0.21
NHPC Ltd	Hydro Electricity	0.19
Emco Ltd	Transformers	0.19
Areva T&D India Ltd	Switching Apparatus	0.14
Elecon Engineering Co Ltd	Material Handling Equipments	0.14
Cash Bank & Others		8.14
Net Assets		100.00

SECTOR STRATEGY

Sector	% to NAV	Sector	% to NAV
Banking Services	17.53	Cosmetics/Soaps/Toiletries/Detergents	1.29
Computer Software	10.26	Coal Based Thermal Electricity	1.18
Refinery	7.65	Cement	1.15
Industrial Contracts & Turnkey Projects	4.75	LPG Storage And Distribution	1.05
Cigarettes	4.45	Manufacture Of Pharmaceuticals, Medicinal Chemical	1.00
Housing Finance Services	3.18	Paints & Varnishes	0.99
Construction Of Roads, Bridges, Tunnels Etc.	3.12	Service Activities Incidental To Oil And Gas Extra	0.93
Diversified	3.03	Weaving, Manufacturing Of Man-Made Fiber	0.90
Prime Movers	3.00	Thermal Electricity	0.86
Drug Formulations	2.93	Switching Apparatus	0.77
Cellular Mobile Phone Service	2.73	All India Development Institutions (Dfis)	0.62
Petroleum Oil	2.41	Power Transmission Line Services	0.50
Copper & Copper Products	2.35	Material Handling Equipments	0.35
Motors & Generators	2.32	Construction/Erection and Maintenance of Power	0.30
Finished Steel	2.03	Other Fertilisers	0.21
Utility Vehicles Including Jeeps	1.81	Hydro Electricity	0.19
Motorcycles	1.54	Transformers	0.19
Heavy Commercial Vehicles	1.48	Cash Bank & Others	8.14
Ethyl Alcohol (Strength Less Than 80%)	1.43	Total	100.00
Storage Batteries	1.39		





ASSET ALLOCATION	% to NAV
Equity	91.87
Cash Bank & Others	8.14
Net Assets	100.00

Future Growth Pension Fund

Investment Report January, 2010

Investment Objective: The primary investment objective of the fund is to maximise the returns with medium risk.

NAV Calculation: Daily

Tax Benefits: Tax benefits on the premiums paid under Section 80 C and tax exemptions on death benefits under Section 10 (10 D). Upto one-third of the accumulated value can be commuted as tax-free lumpsum on your retirement day.

Fund Manager: Mr. Saravana Kumar

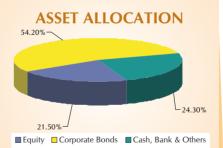
PERFORMANCE -	PERFORMANCE - FUTURE GROWTH PENSION FUND (NAV [in Rs.] as on 29-Jan-10 is 11.4060)						
PERIOD	DATE	NAV	NAV Change	INDEX Change	ASS	ET ALLOCATION	% to NAV
Last 1 Month	31-Dec-09	11.4650	-0.51%	-1.45%	Egu	ity	21.50
Last 3 Months	30-Oct-09	11.1520	2.28%	2.31%	Cor	porate Bonds	54.20
Last 6 Months	31-Jul-09	10.9700	3.97%	3.05%		h, Bank & Others	24.30
Last 1 Year	30-Jan-09	9.4350	20.89%	24.23%		,	
Since Inception	4-Feb-08	10.0000	6.85%	2.52%	Net	Assets	100.00

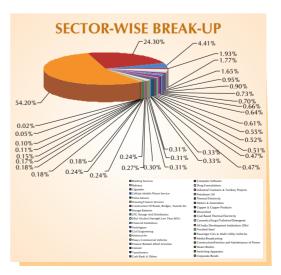
Note: The investment income and prices may go down as well as up. "Since Inception" period returns are calculated as per CAGR.

InstrumentIndustry% of NAVEquinyRefinery1.77Reliance Industries LtdRefinery1.77Infosys Technologies LtdComputer Software1.26ICCI Bank LtdBanking Services0.90ITC LtdCigarettes0.90HDFC BankBanking Services0.90Oli & Natural Gas Corp LtdPetroleum Oil0.70Bharat Heavy Electricals LtdPrime Movers0.66State Bank Of BarodaBanking Services0.61HDFC LtdCellular Molie Phone Service0.60Crompton Greaves LtdMotors & Generators0.52Sterile Industries LtdStorage Batteries0.47Sintex Industries LtdDrug formulations0.42Cadila Healthcare LtdDrug formulations0.42Cadila Healthcare LtdDrug formulations0.33Onited Spirits LtdDrug formulations0.31Gail India LtdComputer Software0.31Gail Healthcare LtdDrug formulations0.31Dishman Pharmaceuticals & Chemicals LtdDrug Formulations0.31Gail India LtdComputer Software0.27Cipla LtdComputer Software0.26Jupates LtdDrug Formulations0.31Rural Electrification Corporation LtdHinda Ltd Development Institutions0.31Gail India LtdComputer Software0.27Cipla LtdDrug Formulations0.27Juphasis LtdComputer Software0.26Juphasis LtdCompute	PORTFOLIO		
Reliance Industries ItdRefinery1.77Infosys Technologies ItdComputer Software1.26ICICI Bank ItdBanking Services1.09ITC ItdCigarettes0.95Larsen And Toubro ItdIndustrial Contracts & Turnkey Projects0.90HDFC BankBanking Services0.61State Bank Of BarodaBanking Services0.61Bank Of BarodaBanking Services0.61Bank Of BarodaBanking Services0.61HDFC ItdHousing Finance Services0.61HDFC ItdCellular Mobile Phone Service0.60Crompton Greaves ItdMotors & Generators0.52Sterlite Industries (India) ItdStorage Batteries0.47Sintex Industries ItdDrug formulations0.42Vipro ItdComputer Software0.38NTPC ItdThermal Electricity0.36Dishman Pharmaceuticals & Chemicals ItdDrug formulations0.31Gail India ItdComputer Software0.30Orbithan Pharmaceuticals & Chemicals ItdPrimeter Software0.30Dishman Pharmaceuticals & Chemicals ItdNorger Financial Institutions0.31Hindustan Unilever ItdComputer Software0.26Orbithat ItdComputer Software0.27Punjab National BankBanking Services0.27Punjab National BankBanking Services0.27Purgiab National BankBanking Services0.27Purgiab National BankBanking Services0.26Japrakas Associat	Instrument	Industry	% of NAV
Inforsys Technologies LtdComputer Software1.26ICCI Bank LtdBanking Services1.09ITC LtdCigarettes0.95Larsen And Toubro LtdIndustrial Contracts & Turnkey Projects0.90Oil & Natural Gas Corp LtdPetroleum Oil0.70Bharat Heavy Electricals LtdPrime Movers0.66State Bank Of IndiaBanking Services0.61Bank Of BarodaBanking Services0.61Bank Of BarodaBanking Services0.61Bhart Heavy Electricals LtdHousing Finance Services0.61Bhart Heavy Electricals LtdColluar Mobine Phone Service0.60Crompton Graves LtdMotors & Generators0.55Axis Bank LtdCopper & Copper Products0.51Sterlite Industries (India) LtdCopper & Copper Products0.51Exide Industries LtdDiversified0.43Cadila Healthcare LtdDrug formulations0.42Wipro LtdComputer Software0.36Dishman Pharmaceuticals & Chemicals LtdDrug Formulations0.31Cest LtdCoal Based Thermal Electricity0.33United Spirits LtdEthyl Alcohol Strength Less Than 80%)0.31Hindustan Unilever LtdComputer Software0.27Punjab National BankBanking Services0.27Punjab National BankBanking Services0.27Punjab National BankBanking Services0.21Abb LtdComputer Software0.29Cipa LtdComputer Software0.29	Equity		21.50
ICIC Bank LtdBanking Services1.09ITC LtdCigarettes0.95Larsen And Toubro LtdIndustrial Contracts & Turnkey Projects0.90HDFC BankBanking Services0.61Oil & Natural Gas Corp LtdPetroleum Oil0.70Bharat Heavy Electricals LtdPrime Movers0.66State Bank Of BandaBanking Services0.61Bhart Airtel LtdCellular Mobile Phone Service0.61Bhart Airtel LtdCellular Mobile Phone Service0.61Bhart Airtel LtdCellular Mobile Phone Service0.52Steritte Industries (India) LtdCopper & Copper Products0.51Strike Industries LtdDiversified0.47Sintex Industries LtdDiversified0.41Sintex Industries LtdDrug formulations0.42Wipro LtdComputer Software0.38NTPC LtdDrug formulations0.34Gail Healthcare LtdDrug formulations0.31Ohres CtdCoal Based Thermal Electricity0.33Cesc LtdCoal Based Thermal Electricity0.33Cesc LtdComputer software0.31Hindustan Unilever LtdComsterior Neads, Studgs, Turnets Et0.27Punjab National BankBanking Services0.27Punjab National BankBanking Services0.27Punjab National BankBanking Services0.27Punjab National BankBanking Services0.27Punjab National BankBanking Services0.26Tata Power Co Ltd			
ITC IdCigaretics0.95Larsen Ant Toubro LtdHotstrial Contracts & Turnkey Projects0.90Oil & Natural Gas Corp LtdPetroleum Oil0.70Bhart Heavy Electricals LtdPrime Movers0.66State Bank Of IndiaBanking Services0.61Bank Of BarodaBanking Services0.61Bhart Heavy Electricals LtdHousing Finance Services0.61Bhart Heavy Electricals LtdHousing Finance Services0.61Bhart Heavy Electricals LtdCellular Mobile Phone Service0.60Compton Graves LtdMotors & Generators0.55Axis Bank LtdStorage Batteries0.47Sintex Industries (India) LtdCopper & Copper Products0.51Exide Industries LtdDiversified0.43Cadila Healthcare LtdDrug formulations0.42Wipro LtdComputer Software0.33Orshman Pharmaceuticals & Chemicals LtdDrug formulations0.34Gail India LtdCospered Thermal Electricity0.33Onited Spirits LtdEthyl Alcohol (Strength Less Than 80%)0.31Power Finance Corp LtdFinancial Institutions0.31Rural Electrification Corporation LtdAllinda Development Institutions (Dis)0.30Mphasis LtdComstruction Of Roads, finding, Tunnek Etc.0.26Tata Steel LtdConstruction Of Roads, finding, Tunnek Etc.0.27Cipla LtdDrug Formulations0.27Cipla LtdDrug Formulations0.27Punjab National BankBanking Servic			
Larsen And Toubro LtdInduinal Contract & Turnkey Projects0.90HDFC BankBanking Services0.90Oil & Natural Gas Corp LtdPetroleum Oil0.70Bharat Heavy Electricals LtdPrime Movers0.66Bank Of BandaBanking Services0.61Bank Of BandaBanking Services0.61Bharti Aintel LtdCellular Mobile Phone Service0.61Bharti Aintel LtdCellular Mobile Phone Service0.62Crompton Greaves LtdMotors & Generators0.55Steite Industries LtdStorage Batteries0.47Sintex Industries LtdDiversified0.43Cadila Healthcare LtdDrug formulations0.42Wipro LtdComputer Software0.38NTPC LtdDrug formulations0.34Gail India LtdEdy Storage And Distribution0.33Cesc LtdCoal Based Thermal Electricity0.31Hindustan Unilever LtdCosmetic/Soap/Tollerie/Detergents0.31Rural Electrification Corporation LtdAllinda Development Institutions (bio .300.32Abb LtdSwitchgars0.270.27Punjab National BankBanking Services0.270.27Punjab National BankBanking Services0.210.24Mphasis LtdComsuter of Neads, Bridges, Turnels Et0.26Tat Steil LtdComsuter of Neads, Bridges, Turnels Et0.26Tat Steil LtdConstruction Cleads, Bridges, Turnels Et0.26Tata Steil LtdComsuteres Of Neads, Bridges, Turnels Et <td></td> <td></td> <td></td>			
HDFC BankBanking Services0.90Oil & Natural Gas Corp LidPetroleum Oil0.70Bharat Heavy Electricals LtdPrime Movers0.66State Bank Of IndiaBanking Services0.61Bank Of BarodaBanking Services0.61Bharti Heavy Electricals LtdPrime Movers0.66State Bank Of IndiaBanking Services0.61Bharti Airtel LtdCellular Mobile Phone Service0.60Crompton Greaves LtdMotors & Generators0.55Axis Bank LtdBanking Services0.52Sterlite Industries (India) LtdCopper & Copper Products0.51Exide Industries LtdDiversified0.43Cadila Healthcare LtdDrug formulations0.42Wipro LtdComputer Software0.38Dishman Pharmaceuticals & Chemicals LtdDrug Formulations0.34Gail India LtdCospeape And Distribution0.33Cesc LtdCoal Based Thermal Electricity0.33United Spirits LtdEthyl Alcohol Strength Less Than 80%)0.31Power Finance Corp LtdThermal Electricity0.29Tata Power Co LtdThermal Electricity0.26Nighasis LtdConsult consolwares0.27Gipla LtdDrug Formulations0.27Jaiprakash Associates LtdConstruction Of Roads, Bridger, Tunnels Etc.Oriental Bank Of CommerceBanking Services0.21Jaiprakash Associates LtdConstruction Of Roads, Bridger, Tunnels Etc.Oriental Bank Of CommerceDarug Formula			
Oil & Natural Gas Corp LtdPetroleum Oil0.70Bharat Heavy Electricals LtdPrime Movers0.66Bank Mof IndiaBanking Services0.61Bank Of BarodaBanking Services0.61Bank Of BarodaBanking Services0.61Bharti Airtel LtdCellular Mobile Phone Service0.60Crompton Greaves LtdMotors & Generators0.52Steitle Industries (India) LtdCopper & Copper Products0.51Exide Industries LtdDiversified0.43Cadila Healthcare LtdDrug formulations0.42Wipro LtdComputer Software0.38NTPC LtdThermal Electricity0.36Dishman Pharmaceuticals & Chemicals LtdDrug Formulations0.31Gail India LtdCoal Based Thermal Electricity0.33Cesc LtdCoal Based Thermal Electricity0.33United Spirits LtdElwi Alcoho (Strengh Les Than 80%)0.31Hindustan Unilever LtdComputer software0.29Power Finance Corp LtdThermal Electricity0.28Abb LtdSwitchgears0.27Punjab National BankBanking Services0.27Punjab National BankBanking Services0.26Tata Power Co LtdFinance Streage, Tunnels ftc0.26Tata Sweer LtdComstruction Reads, Bridges, Tunnels ftc0.26Tata Sweer Co LtdFinance Streage, Tunnels ftc0.26Tata Sweer Co LtdConstruction Reads, Stringes, Tunnels ftc0.26Tata Newer Co LtdFinance Read			
State Bank Of IndiaBanking Services0.61Bank Of BarodaBanking Services0.61HDFC LtdHousing Finance Services0.61Bharti Airtel LtdCellular Mobile Phone Service0.60Crompton Greaves LtdMotors & Generators0.55Sterlite Industries (India) LtdCopper & Copper Products0.51Exide Industries LtdStorage Batteries0.47Sintex Industries LtdDiversified0.43Cadila Healthcare LtdDrug formulations0.42Wipro LtdComputer Software0.38NTPC LtdThermal Electricity0.36Dishman Pharmaceuticals & Chemicals LtdDrug formulations0.31Gail India LtdCoal Based Thermal Electricity0.33Gesc LtdCoal Based Thermal Electricity0.33United Spirits LtdEthyl Alcohol Strength Less Than 80%)0.31Hindustan Unilever LtdComputer software0.29Tata Power Co LtdThermal Electricity0.28Abb LtdSwitchgears0.27Cipla LtdConstruction Or Roads, Bridges, Tunnek Rc.0.26Ivrcl Infrastructures & Projects LtdConstruction Or Roads, Bridges, Tunnek Rc.0.26Tata Power Ko LtdFinanceice0.27Jaiprakash Associates LtdConstruction Or Roads, Bridges, Tunnek Rc.0.26Tata Steel LtdFinished Steel0.24Maruti Suzuki India LtdConstruction Or Roads, Bridges, Tunnek Rc.0.26Tata Power Ko LtdFormulations0.27Di			
Bank Of BarodaBanking Services0.61HDFC LtdHousing Finance Services0.61Bharti Airtel LtdCellular Mobile Phone Service0.60Crompton Greaves LtdMotors & Generators0.55Axis Bank LtdBanking Services0.52Sterlite Industries (India) LtdCopper & Copper Products0.51Exide Industries LtdDiversified0.43Cadila Healthcare LtdDiversified0.43MiPro LtdComputer Software0.38NTPC LtdThermal Electricity0.33Cesc LtdCoal Based Thermal Electricity0.33Cesc LtdCoal Based Thermal Electricity0.33Onwer Finance Corp LtdFinancial Institutions0.31Power Finance Corp LtdComputer Software0.29Tat Power Co LtdThermal Electricity0.30Mphasis LtdComputer software0.29Tat Power Co LtdThermal Electricity0.28Abb LtdSwitchgars0.27Cipla LtdConstruction of Roads, Bridges, Tuneds Etc.0.26Tata Steel LtdConstruction of Roads, Bridges, Tuneds Etc.0.26Tata Steel LtdFinished Steel0.27Jaiprakash Associates LtdDrug Formulations0.21Unif Loyd LtdKivi Engineering0.24Maruti Suzuki India LtdPrug Formulations0.21Tata Steel LtdDrug Formulations0.21Jaiprakash Associates LtdDrug Formulations0.21Jaiprakash Associates LtdDrug Formulati			
HDFC LtdHousing Finance Services0.61Bharti Airtel LtdCellular Mobile Phone Service0.60Crompton Greaves LtdMotors & Generators0.55Sterlite Industries (India) LtdCopper & Copper Products0.51Exide Industries LtdStorage Batteries0.47Sintex Industries LtdDiversified0.43Cadila Healthcare LtdDrug formulations0.42Wipro LtdComputer Software0.38NTPC LtdDrug formulations0.34Dishman Pharmaceuticals & Chemicals LtdDrug formulations0.34Gail India LtdLPG Storage And Distribution0.33Cesc LtdCoal Based Thermal Electricity0.31Hindustan Unilever LtdCosmetic/Soap7oiletrice/Detregents0.31Power Finance Corp LtdFinancial Institutions0.31Power Finance Corp LtdThermal Electricity0.28Abb LtdComputer software0.29Tata Power Co LtdThermal Electricity0.28Abb LtdSwitchgears0.27Cipla LtdDrug Formulations0.27Punjab National BankBanking Services0.27Jaiprakash Associates LtdConstruction of Roads, Bridge, Tunnek Etc.0.26Vircl Infrastructures & Projects LtdConstruction of Roads, Bridge, Tunnek Etc.0.26Vircl Infrastructures & Projects LtdDrug Formulations0.21Jaiprakash Associates LtdDrug Formulations0.21Jaiprakash Associates LtdDrug Formulations0.21O			
Bharti Aittel LtdCellular Mobile Phone Service0.60Crompton Greaves LtdMotors & Generators0.55Axis Bank LtdBanking Services0.51Sterlite Industries (India) LtdCopper & Copper Products0.51Exide Industries LtdDiversified0.43Cadila Healthcare LtdDrug formulations0.42Wipro LtdComputer Software0.38NTPC LtdThermal Electricity0.36Dishman Pharmaceuticals & Chemicals LtdDrug Formulations0.34Gail India LtdCall Based Thermal Electricity0.33Cesc LtdCoal Based Thermal Electricity0.33United Spirits LtdEthyl Alcohol Strengh Less Tha 80%)0.31Hindustan Unilever LtdCosmetics/SoapyToletrics/Detergents0.31Power Finance Corp LtdFinancial Institutions0.30Mphasis LtdComputer software0.29Tata Power Co LtdThermal Electricity0.28Abb LtdSwitchgears0.27Jajarakash Associates LtdConstruction of Roads, Bridges, Tunnels ftc.0.26Vard Statu LtdConstruction of Roads, Bridges, Tunnels ftc.0.26Vard Statu LtdConstruction of Roads, Bridges, Tunnels ftc.0.24Punja Loyd LtdFinished Steel0.21Qiptakash Associates LtdDrug Formulations0.21Uning BankBanking Services0.23Gaxosmithkline Consumer Healthcare LtdDrug Formulations0.22Infrastructures & Projects LtdConstruction of Roads, Bridges,			
Crompton Greaves LtdMotors & Generators0.55Axis Bank LtdBanking Services0.52Sterlite Industries (India) LtdCopper & Copper Products0.51Exide Industries LtdStorage Batteries0.47Sintex Industries LtdDiversified0.43Cadia Healthcare LtdDrug formulations0.42Wipro LtdComputer Software0.38NTPC LtdThermal Electricity0.36Dishman Pharmaceuticals & Chemicals LtdDrug Formulations0.31Gail India LtdCoal Based Thermal Electricity0.33Cesc LtdCoal Based Thermal Electricity0.33United Spirits LtdEthyl Alcohol Girengh Less Than 80%0.31Hindustan Unilever LtdCosmetics/SoapvToiletties/Detergents0.31Power Finance Corp LtdFinancial Institutions (Dfis)0.30Mphasis LtdDrug Formulations0.27Zipla LtdDrug Formulations0.27Zipla LtdDrug Formulations0.27Jaiprakash Associates LtdConstruction of Roads, Bridges, Tunnek Etc.0.26Tata Steel LtdConstruction of Roads, Bridges, Tunnek Etc.0.26Tata Steel LtdFinished Steel0.24Punja Loyd LtdParkinges Parces0.21Jaiprakash Associates LtdDrug Formulations0.21Giaxosmitkhine Consumer Healthcare LtdDrug Formulations0.21Jaiprakash Associates LtdDrug Formulations0.21Giakosmitkhine Consumer Healthcare LtdDrug Formulations0.19 <td></td> <td></td> <td></td>			
Axis Bank LtdBanking Services0.52Sterlite Industries LtdCopper & Copper Products0.51Exide Industries LtdStorage Batteries0.47Sintex Industries LtdDrug formulations0.42Wipro LtdComputer Software0.38Olishman Pharmaceuticals & Chemicals LtdDrug Formulations0.34Gail India LtdLPG Storage And Distribution0.33Cesc LtdCoal Based Thermal Electricity0.33United Spirits LtdEthyl Akohol (Strength Less Than 80%)0.31Power Finance Corp LtdFinancial Institutions0.31Rural Electrification Corporation LtdAll India Development Institutions (Dfis)0.30Mphasis LtdComputer software0.29Tata Power Co LtdThermal Electricity0.28Abb LtdSwitchgears0.27Cipla LtdDrug Formulations0.27Punjab National BankBanking Services0.27Jaiprakash Associates LtdConstruction Of Roads, Bridges, Tunnels Etc.0.26Ivrcl Infrastructures & Projects LtdConstruction Of Roads, Bridges, Tunnels Etc.0.26Ivrcl Infrastructures & Counter Counter of Roads, Bridges, Tunnels Etc.0.23Glaxosmithkine Consumer Healthcare LtdDrug Formulations0.21Union Bank Of IndiaDrug Formulations0.22Genmark Pharmaceutical LtdDrug Formulations0.22Glaxosmithkline Consumer Healthcare LtdDrug Formulations0.23Glaxosmithkline Consumer Healthcare LtdDrug Formulations			
Sterlite Industries (India) LtdCopper & Copper Products0.51Exide Industries LtdStorage Batteries0.47Sintex Industries LtdDiversified0.43Cadila Healthcare LtdDrug formulations0.42Wipro LtdComputer Software0.38DTPC LtdThermal Electricity0.36Dishman Pharmaceuticals & Chemicals LtdDrug Formulations0.33Gail India LtdCola Based Thermal Electricity0.33United Spirits LtdCola Based Thermal Electricity0.31Hindustan Unilever LtdCosmetres/Deergents0.31Power Finance Corp LtdFinancial Institutions0.31Rural Electrification Corporation LtdAll India Development Institutions (Dis)0.30Mphasis LtdComputer software0.29Tata Power Co LtdThermal Electricity0.28Abb LtdDrug Formulations0.27Cipla LtdDrug Formulations0.27Jaiprakash Associates LtdConstruction Of Roads, Bridges, Tunnels Etc.0.26Ivrcl Infrastructures & Projects LtdConstruction Of Roads, Bridges, Tunnels Etc.0.26Glaxosmithkline Consumer Healthcare LtdDrug Formulations0.223Glavosmithkline Consumer Healthcare LtdDrug Formulations0.221Union Bank Of CommerceBanking Services0.231Glavosmithkline Consumer Healthcare LtdDrug Formulations0.222Glavosmithkline Consumer Healthcare LtdDrug Formulations0.221Oriental Bank Of CommerceBanking Services			
Sintex Industries LtdDiversified0.43Cadilal Healthcare LtdDrug formulations0.42Wipro LtdComputer Software0.38NTPC LtdThermal Electricity0.36Dishman Pharmaceuticals & Chemicals LtdDrug Formulations0.33Cesc LtdCoal Based Thermal Electricity0.33United Spirits LtdEthyl Alcohol (strength Less Than 80%)0.31Hindustan Unilever LtdCosmetics/Soag/Tolletrics/Detergents0.31Power Finance Corp LtdFinancial Institutions0.31Rural Electrification Corporation LtdAll India Development Institutions0.29Tata Power Co LtdThermal Electricity0.28Abb LtdComputer software0.27Punjab National BankBanking Services0.27Punjab National BankBanking Services0.27Jaiprakash Associates LtdConstruction Of Roads, Bridges, Tunnels Etc.0.26Tata Steel LtdFinished Steel0.24Oriental Bank Of CommerceBanking Services0.23Glaxosmithkline Consumer Healthcare LtdDrug Formulations0.224Oriental Bank Of CommerceBanking Services0.23Glaxosmithkline Consumer Healthcare LtdDrug Formulations0.221Union Bank Of IndiaBanking Services0.19Sue Pharmaceutical Industries LtdDrug Formulations0.211Union Bank Of IndiaBanking Services0.19Sue Pharmaceutical StdConstruction Revices0.19Sue Reve LtdMedia-Broadcas			0.51
Cadila Healthcare LtdDrug formulations0.42Wipro LtdComputer Software0.38NTPC LtdThermal Electricity0.36Dishman Pharnaceuticals & Chemicals LtdDrug Formulations0.34Gail India LtdCoal Based Thermal Electricity0.33United Spirits LtdCoal Based Thermal Electricity0.33United Spirits LtdCosnetics/Soaps/Toiletries/Detergents0.31Power Finance Corp LtdFinancial Institutions0.31Rural Electrification Corporation LtdAll India Development Institutions (Dfis)0.30Mphasis LtdComputer software0.29Tata Power Co LtdThermal Electricity0.28Abb LtdSwitchgears0.27Cipla LtdDrug Formulations0.27Liparkash Associates LtdConstruction Of Roads, Bridges, Tunnels Ec0.26Ivard Suzuki India LtdFinished Steel0.24Punja Lloyd LtdCivil Engineering0.24Punj Lloyd LtdCivil Engineering0.24Maruti Suzuki India LtdPassenger Cars & Multi Utility Velicles0.24Oriental Bank Of CommerceBanking Services0.23Glaxosmithkline Consumer Healthcare LtdDrug Formulations0.22Glenmark Pharmaceutical LtdDrug Formulations0.22Union Bank Of IndiaBanking Services0.19Sun Pharmaceutical Industries LtdDrug Formulations0.21Union Bank Of IndiaBanking Services0.19Sun Pharmaceutical Industries LtdConstruction Adm			
Wipro LtdComputer Software0.38NTPC LtdThermal Electricity0.36Dishman Pharmaceuticals & Chemicals LtdTrug Formulations0.34Gail India LtdLPG Storage And Distribution0.33Gesc LtdCoal Based Thermal Electricity0.31United Spirits LtdEhyl Acohol Strength Less Than 80%)0.31Hindustan Unilever LtdCosmetics/Soaps/Toiletries/Detregents0.31Power Finance Corp LtdFinancial Institutions0.30Mphasis LtdComputer software0.29Tata Power Co LtdThermal Electricity0.28Abb LtdSwitchgears0.27Cipla LtdDrug Formulations0.27Punjab National BankBanking Services0.26Tata Steel LtdConstruction Of Roads, Bridges, Tunnels Etc.0.26Tata Steel LtdFinished Steel0.26Tata Steel LtdFinished Steel0.24Punj Lloyd LtdCivil Engineering0.21Union Bank Of CommerceBanking Services0.23Glaxosmithkline Consumer Healthcare LtdDrug Formulations0.21Union Bank Of IndiaBanking Services0.19Simplex Infastructures LtdComputer on Mating Matings0.17Infrastructure Dev Fin Co LtdFinance Related Allied Activities0.17Infrastructure Dev Fin Co LtdFinance Related Allied Activities0.17Infrastructure Dev Fin Co LtdFinance Related Allied Activities0.17Infrastructure Dev Fin Co LtdFinance Related Allied Activiti			
NTPC LtdThermal Electricity0.36Dishman Pharmaceuticals & Chemicals LtdDrug Formulations0.33Cesc LtdCoal Based Thermal Electricity0.33United Spirits LtdEthyl Atcohol (Strength Less Than 80%)0.31Hindustan Unilever LtdCosmetics/Soaps/Toiletries/Detergents0.31Rward Electrification Corporation LtdAll India Development Institutions0.31Rural Electrification Corporation LtdAll India Development Institutions0.30Mphasis LtdComputer software0.29Tata Power Co LtdThermal Electricity0.28Abb LtdSwitchgears0.27Cipla LtdDrug Formulations0.27Punjab National BankBanking Services0.27Jaiprakash Associates LtdConstruction Of Roads, Bridges, Tunnels Etc.0.26Ivrcl Infrastructures & Projects LtdConstruction Of Roads, Bridges, Tunnels Etc.0.26Oriental Bank Of CommerceBanking Services0.23Glaxosmithkline Consumer Healthcare LtdDrug Formulations0.21Union Bank Of IndiaBanking Services0.19Bajaj Auto Ltd - New ShsMotorcycles0.19Simplex Infrastructures LtdConstruction adMainemacen of Power0.11Infrastructure Dev Fin Co LtdFinance Related Allied Activities0.19Bajaj Auto Ltd - New ShsMotorcycles0.19Bajaj Auto Ltd - New ShsMotorcycles0.13Simplex Infrastructures LtdConstructionEnci and Mainemacen of Power0.17Infrastructu			
Dishman Pharmaceuticals & Chemicals LtdDrug Formulations0.34Gail India LtdLPG Storage And Distribution0.33Cesc LtdCoal Based Thermal Electricity0.33United Spirits LtdEthyl Alcohol (Strength Less Than 80%)0.31Hindustan Unilever LtdCosmetics/SoapXToiletties/Detergents0.31Power Finance Corp LtdFinancial Institutions0.30Mphasis LtdComputer software0.29Tata Power Co LtdThermal Electrification0.27Cipla LtdDrug Formulations0.27Punjab National BankBanking Services0.27Punjab National BankBanking Services0.27Punjab National BankConstruction Of Roads, Bridges, Tunnels Etc.0.26Ivrcl Infrastructures & Projects LtdConstruction Of Roads, Bridges, Tunnels Etc.0.26Tata Steel LtdFinished Steel0.24Maruti Suzuki India LtdPassenger Cars & Multi Utility Vehicles0.22Glenmark Pharmaceuticals LtdDrug Formulations0.22Glenmark Pharmaceutical Industries LtdDrug Formulations0.21Union Bank Of IndiaBanking Services0.19Bajaj Auto Ltd - New ShsMotorcycles0.19Bajaj Auto Ltd - New ShsMotorcycles0.19Bajaj Auto Ltd - New ShsMotorcycles0.13Thermax LimitedSteam Boilers0.11Ambuja Cements LtdCellular Mobile Phone Service0.13Intrastructure Dev Fin Co LtdFinance and Auiremarce of New0.17Inf			
Gail India LtdLPG Storage And Distribution0.33Cesc LtdCoal Based Thermal Electricity0.31United Spirits LtdEthyl Atcohol (Strength Less Than 80%)0.31Hindustan Unilever LtdCosmetics/Soaps/Toiletries/Detergents0.31Power Finance Corp LtdFinancial Institutions0.33Rural Electrification Corporation LtdAll India Development Institutions (Dfis)0.30Mphasis LtdComputer software0.29Tata Power Co LtdThermal Electricity0.28Abb LtdSwitchgears0.27Cipla LtdDrug Formulations0.27Punjab National BankBanking Services0.27Jaiprakash Associates LtdConstruction of Reads, Bridges, Tunnels Etc.0.26Tata Steel LtdFinished Steel0.24Punj Lloyd LtdCivil Engineering0.24Maruti Suzuki India LtdPassenger Cars & Multi Utility Vehicles0.22Glenmark Pharmaceutical LtdDrug Formulations0.22Glenmark Pharmaceutical Industries LtdDrug Formulations0.21Union Bank Of CommerceBanking Services0.19Sun Pharmaceutical Industries LtdDrug Formulations0.19Sun Pharmaceutical Industries LtdDrug Formulations0.19Sun Pharmaceutical Industries LtdConstruction of Mainesarce of rower0.17Infrastructures LtdConstruction advintemarce of rower0.17Infrastructures LtdConstruction advintemarce of rower0.17Infrastructures LtdConstruction advinte			
Cesc LtdCoal Based Thermal Electricity0.33United Spirits LtdEthyl Alcohol (Strength Less Than 80%)0.31Hindustan Unilever LtdCosmetics/Soaps/Toiletries/Detergents0.31Power Finance Corp LtdFinancial Institutions0.31Rural Electrification Corporation LtdAll India Development Institutions (Dfis)0.30Mphasis LtdComputer software0.29Tata Power Co LtdThermal Electricity0.28Abb LtdSwitchgears0.27Cipla LtdDrug Formulations0.27Punjab National BankBanking Services0.27Jaiprakash Associates LtdConstruction Of Roads, Bridges, Tunnels Etc.0.26Ivrcl Infrastructures & Projects LtdConstruction Of Roads, Bridges, Tunnels Etc.0.26Ivrcl Infrastructures & Projects LtdConstruction Of Roads, Bridges, Tunnels Etc.0.24Maruti Suzuki India LtdPassenger Cars & Multi Utility Vehicles0.24Oriental Bank Of CommerceBanking Services0.23Glaxosmithkline Consumer Healthcare LtdDrug Formulations0.22Glemmark Pharmaceuticals LtdDrug Formulations0.19Sujaja Auto Ltd - New ShsMotorcycles0.19Sajaj Auto Ltd - New ShsMotorcycles0.19Singlex Infrastructures LtdCement0.10Arear & D India LtdSteam Boilers0.11Arata Motors LtdFinance Relet Allied Allied Activities0.15Reliance Communication LtdCellular Mobile Phone Service0.13Thermax Limit			
Hindustan Unilever LtdCosmetics/Soaps/Toiletries/Detergents0.31Power Finance Corp LtdFinancial Institutions0.31Rural Electrification Corporation LtdAll India Development Institutions (Dfis)0.30Mphasis LtdComputer software0.29Tata Power Co LtdThermal Electricity0.28Abb LtdSwitchgears0.27Cipla LtdDrug Formulations0.27Punjab National BankBanking Services0.27Jaiprakash Associates LtdConstruction of Roads, Bridges, Tunnels Etc.0.26Tata Steel LtdFinished Steel0.24Waruti Suzuki India LtdPassenger Cars & Multi Utility Vehicles0.24Maruti Suzuki India LtdPassenger Cars & Multi Utility Vehicles0.22Glaxosmithkline Consumer Healthcare LtdDrug Formulations0.22Union Bank Of CommerceBanking Services0.19Sun Pharmaceutical Industries LtdDrug Formulations0.21Union Bank Of IndiaBanking Services0.19Sun Pharmaceutical Industries LtdDrug Formulations0.19Sinplex Infrastructures LtdConstruction of Multimeance of tower0.17Infrastructure Dev Fin Co LtdFinance Related Allied Activities0.15Switching Apparatus0.050.0050.004Terta Dudia LtdSwitching Apparatus0.05Voltas LimitedDiversified0.14Amard Structures LtdCommercian Atminematic of tower0.17Infrastructure Dev Fin Co LtdFinance Related Allied A			
Power Finance Corp LtdFinancial Institutions0.31Rural Electrification Corporation LtdAll India Development Institutions (Dfis)0.30Mphasis LtdComputer software0.29Tata Power Co LtdThermal Electricity0.28Abb LtdSwitchgears0.27Cipla LtdDrug Formulations0.27Punjab National BankBanking Services0.27Jaiprakash Associates LtdConstruction Of Roads, Bridges, Tunnels Etc.0.26Tata Steel LtdFinished Steel0.24Punj Lloyd LtdCivil Engineering0.24Maruti Suzuki India LtdPassenger Cars & Multi Utility Vehicles0.22Glaxosmithkline Consumer Healthcare LtdDrug Formulations0.22Glaxosmithkline Consumer Healthcare LtdDrug Formulations0.21Union Bank Of IndiaBanking Services0.19Sun Pharmaceutical Industries LtdDrug Formulations0.19Sun Pharmaceutical Industries LtdDrug Formulations0.19Simplex Infrastructures LtdConstruction@rmecina and Maintenance of Power0.17Infrastructure Dev Fin Co LtdFinance Related Allied Activities0.18Simplex Infrastructures LtdCrement0.10Areva X&D IndiaSteam Boilers0.11Ambuja Cements LtdCement0.00Infrastructure Dev Fin Co LtdFinance Related Allied Activities0.15Reliance Communication LtdCellular Mobile Phone Service0.13Thermax LimitedSteam Boilers0.110.10 </td <td></td> <td>Ethyl Alcohol (Strength Less Than 80%)</td> <td></td>		Ethyl Alcohol (Strength Less Than 80%)	
Rural Electrification Corporation LtdAll India Development Institutions (Difis)0.30Mphasis LtdComputer software0.29Tata Power Co LtdThermal Electricity0.28Abb LtdSwitchgears0.27Cipla LtdDrug Formulations0.27Punjab National BankBanking Services0.27Jaiprakash Associates LtdConstruction Of Roads, Bridges, Tunnels Etc.0.26Ivrcl Infrastructures & Projects LtdConstruction Of Roads, Bridges, Tunnels Etc.0.26Ivrcl Infrastructures & Projects LtdConstruction Of Roads, Bridges, Tunnels Etc.0.24Maruti Suzuki India LtdPassenger Cars & Multi Utility Vehicles0.24Maruti Suzuki India LtdDrug Formulations0.22Glenmark Pharmaceuticals LtdDrug Formulations0.21Union Bank Of IndiaBanking Services0.19Su Pharmaceutical Industries LtdDrug Formulations0.19Su Pharmaceutical Industries LtdDrug Formulations0.19See News LtdMedia-Broadcasting0.18Tata Motors LtdCenturotwered and Animemarce of twore0.17Infrastructure Dev Fin Co LtdFinance Related Allied Activities0.15Reliance Communication LtdCellular Mobile Phone Service0.13Thermax LimitedSteam Boilers0.11Ambuja Cements LtdCerement0.00Notors LtdTransformers0.02Voltas LimitedDiversified0.04Bronz Coll Anal8.508.40% HDFC 2012AAA			
Mphasis LtdComputer software0.29Tata Power Co LtdThermal Electricity0.28Abb LtdSwitchgears0.27Cipla LtdDrug Formulations0.27Punjab National BankBanking Services0.27Jaiprakash Associates LtdConstruction Of Roads, Bridges, Tunnels Ec.0.26Trata Steel LtdFinished Steel0.24Punj Lloyd LtdCivil Engineering0.24Maruti Suzuki India LtdPassenger Cars. & Multi Utility Vehicles0.24Oriental Bank Of CommerceBanking Services0.23Glaxosmithkline Consumer Healthcare LtdDrug Formulations0.221Union Bank Of IndiaBanking Services0.19Sun Pharmaceuticals LtdDrug Formulations0.221Union Bank Of IndiaBanking Services0.19Sun Pharmaceutical Industries LtdDrug Formulations0.19Sun Pharmaceutical Industries LtdDrug Formulations0.19Sun Pharmaceutical Industries LtdDrug Formulations0.19Simplex Infrastructures LtdConstruction and Maintenance of tower0.17Infrastructure Dev Fin Co LtdFinance Related Allied Activities0.15Relance Communication LtdCellular Mobile Phone Service0.13Thermax LimitedSteam Boilers0.11Arteva & D India LtdSwitching Apparatus0.005Voltas LimitedDiversified0.04Enco LtdTransformers0.02Infrastructure Dev Fin Co LtdTransformers0.02In			
Tata Power Co LtdThermal Electricity0.28Abb LtdSwitchgears0.27Cipla LtdDrug Formulations0.27Punjab National BankBanking Services0.27Jaiprakash Associates LtdConstruction Of Roads, Bridges, Tunnels Etc.0.26Ivrcl Infrastructures & Projects LtdConstruction Of Roads, Bridges, Tunnels Etc.0.26Punja Lloyd LtdCivil Engineering0.24Maruti Suzuki India LtdPassenger Cars & Multi Utility Vehicles0.24Oriental Bank Of CommerceBanking Services0.23Glaxosmithkline Consumer Healthcare LtdDrug Formulations0.22Glenmark Pharmaceuticals LtdDrug Formulations0.21Union Bank Of IndiaBanking Services0.19Sun Pharmaceutical Industries LtdDrug Formulations0.19Sun Pharmaceutical Industries LtdDrug Formulations0.19Zee News LtdMedia-Broadcasting0.18Tata Motors LtdCenstructonEncen and Maintenance of Power0.17Infrastructure Dev Fin Co LtdFinance Related Allied Activities0.15Reliance Communication LtdCellular Mobile Phone Service0.13Thermax LimitedSteam Boilers0.11Areva A&D India LtdSwitching Apparatus0.05Voltas LimitedDiversified0.04Banco LtdTransformers0.02Comporate Bonds54.2010.00% IDFC 2012AAA8.508.40% HDFC 2014AAA8.508.40% HDFC 2013AAA <td< td=""><td></td><td></td><td></td></td<>			
Abb LtdSwitchgears0.27Cipla LtdDrug Formulations0.27Punjab National BankBanking Services0.27Jaiprakash Associates LtdConstruction Of Roads, Bridges, Tunnels Etc.0.26Ivtrcl Infrastructures & Projects LtdConstruction Of Roads, Bridges, Tunnels Etc.0.26Ivtrcl Infrastructures & Projects LtdConstruction Of Roads, Bridges, Tunnels Etc.0.26Tata Steel LtdFinished Steel0.24Maruti Suzuki India LtdPassenger Cars & Multi Utility Vehicles0.24Maruti Suzuki India LtdDrug Formulations0.22Glenmark Pharmaceuticals LtdDrug Formulations0.21Union Bank Of IndiaBanking Services0.19Sun Pharmaceutical Industries LtdDrug Formulations0.19Sun Pharmaceutical Industries LtdDrug Formulations0.19Sun Pharmaceutical Industries LtdDrug Formulations0.19Simplex Infrastructures LtdConstructon/Encoren and Maintenance of Power0.17Infrastructure Dev Fin Co LtdFinance Related Allied Activities0.15Reliance Communication LtdCellular Mobile Phone Service0.13Thermax LimitedSteam Boilers0.01Areva & D India LtdSwitching Apparatus0.05Voltas LimitedDiversified0.04Erco LtdTransformers0.02Corporate Bonds54.200.0410.00% IDFC 2012AAA8.508.40% HDFC 2014AAA8.508.40% HDFC 2013AAA5.10 <td></td> <td></td> <td></td>			
Cipla LtdDrug Formulations0.27Punjab National BankBanking Services0.27Jaiprakash Associates LtdConstruction Of Roads, Bridges, Tunnels Ec.0.26Ivrcl Infrastructures & Projects LtdConstruction Of Roads, Bridges, Tunnels Ec.0.26Tata Steel LtdFinished Steel0.24Punj Lloyd LtdCivil Engineering0.24Oriental Bank Of CommerceBanking Services0.23Glaxosmithkline Consumer Healthcare LtdDrug Formulations0.22Glenmark Pharmaceuticals LtdDrug Formulations0.22Union Bank Of IndiaBanking Services0.19Sun Pharmaceutical Industries LtdDrug Formulations0.19Sun Pharmaceutical Industries LtdDrug Formulations0.19Sun Pharmaceutical Industries LtdDrug Formulations0.19Sing Ja Auto Ltd - New ShsMotorcycles0.18Tata Motors LtdHeavy Commercial Vehicles0.18Simplex Infrastructures LtdConstruction/Enterion and Maintenance of New 10.170.15Reliance Communication LtdCellular Mobile Phone Service0.13Thermax LimitedSteam Boilers0.110.005Voltas LimitedDiversified0.040.05Voltas LimitedDiversified0.048.997.90% RECL 2012AAA8.548.40% HDFC 2014AAA8.548.40% HDFC 2013AAA6.877.20% HDFC 2013AAA5.109.50% HDFC 2013AAA5.102.677.6719.50% HDF			
Jaiprakash Associates LtdConstruction Of Roads, Bridges, Tunnels Etc.0.26Ivrcl Infrastructures & Projects LtdConstruction Of Roads, Bridges, Tunnels Etc.0.24Punj Lloyd LtdFinished Steel0.24Maruti Suzuki India LtdPassenger Cars & Multi Utility Vehicles0.24Oriental Bank Of CommerceBanking Services0.23Glaxosmithkline Consumer Healthcare LtdDrug Formulations0.22Glenmark Pharmaceuticals LtdDrug Formulations0.21Union Bank Of IndiaBanking Services0.19Sun Pharmaceutical Industries LtdDrug Formulations0.19Sun Pharmaceutical Mustries LtdMotorcycles0.19Zee News LtdMedia-Broadcasting0.18Tata Motors LtdHeavy Commercial Vehicles0.18Simplex Infrastructures LtdConstructionExtent and Maintenance of Power0.17Infrastructure Dev Fin Co LtdFinance Related Allied Activities0.15Reliance Communication LtdCellular Mobile Phone Service0.13Thermax LimitedSwitching Apparatus0.05Voltas LimitedDiversified0.04Emoc LtdTransformers0.02Corporate BondsInfastructure4AA8.40% HDFC 2012AAA8.508.40% HDFC 2013AAA6.877.20% HDFC 2013AAA5.109.50% HDFC 2013AAA2.67Cash Bank & OthersConstruction Extent Addia2.67Corporate BondsConstruction Extent Addia5.10 <td></td> <td></td> <td></td>			
Ivrcl Infrastructures & Projects LtdConstruction Of Roads, Bridges, Tunnek Etc.0.26Tata Steel LtdFinished Steel0.24Punj Lloyd LtdCivil Engineering0.24Maruti Suzuki India LtdPassenger Cars & Multi Utility Vehicles0.24Oriental Bank Of CommerceBanking Services0.23Glaxosmithkline Consumer Healthcare LtdDrug Formulations0.22Glenmark Pharmaceuticals LtdDrug Formulations0.21Union Bank Of IndiaBanking Services0.19Sun Pharmaceutical Industries LtdDrug Formulations0.19Bajaj Auto Ltd - New ShsMotorcycles0.19Zee News LtdMedia-Broadcasting0.18Tata Motors LtdConstructionemetric and Multimetance of Tower0.17Infrastructures LtdCrement and Animetance of Tower0.17Infrastructure Dev Fin Co LtdFinance Related Allied Activities0.15Reliance Communication LtdCellular Mobile Phone Service0.13Thermax LimitedSteam Boilers0.11Ambuja Cements LtdCement0.00Voltas LimitedDiversified0.04Emoc LtdTransformers0.0210.00% IDFC 2012AAA8.598.40% HDFC 2014AAA8.508.40% HDFC 2013AAA5.109.50% HDFC 2013AAA2.67Cash Bank & Others2.67Cash Bank & Others2.67			
Tata Steel LtdFinished Steel0.24Punj Lloyd LtdCivil Engineering0.24Maruti Suzuki India LtdPassenger Cars & Multi Utility Vehicles0.23Oriental Bank Of CommerceBanking Services0.23Glaxosmithkline Consumer Healthcare LtdDrug Formulations0.22Glenmark Pharmaceuticals LtdDrug Formulations0.21Union Bank Of IndiaBanking Services0.19Sun Pharmaceutical Industries LtdDrug Formulations0.19Baja Auto Ltd - New ShsMotorcycles0.19Zee News LtdMedia-Broadcasting0.18Tata Motors LtdHeavy Commercial Vehicles0.18Simplex Infrastructures LtdConstruction and Maintenance of Power0.17Infrastructure Dev Fin Co LtdFinance Related Allied Activities0.15Reliance Communication LtdCellular Mobile Phone Service0.13Thermax LimitedSteam Boilers0.11Areva T&D India LtdDiversified0.04Enco LtdTransformers0.02Corporate Bonds13.520.00%10.00% IDFC 2012AAA8.598.40% HDFC 2014AAA8.508.40% HDFC 2013AAA6.877.20% HDFC 2013AAA5.109.50% HDFC 2013AAA2.67Cash Bank & Others24.30			
Punj Lloyd LtdCivil Engineering0.24Maruti Suzuki India LtdPassenger Cars & Multi Utility Vehicles0.23Oriental Bank Of CommerceBanking Services0.23Glaxosmithkline Consumer Healthcare LtdDrug Formulations0.22Glenmark Pharmaceuticals LtdDrug Formulations0.21Union Bank Of IndiaBanking Services0.19Sun Pharmaceutical Industries LtdDrug Formulations0.19Bajaj Auto Ltd - New ShsMotorcyCles0.19Zee News LtdMedia-Broadcasting0.18Tata Motors LtdHeavy Commercial Vehicles0.18Simplex Infrastructures LtdConstructionExection and Maintenance of Power0.17Infrastructure Dev Fin Co LtdFinance Related Allied Activities0.15Reliance Communication LtdCellular Mobile Phone Service0.13Ambuja Gements LtdCement0.100.05Voltas LimitedDiversified0.0413.5210.00% IDFC 2012AAA8.597.42010.00% IDFC 2012AAA8.508.40% HDFC 2014AAA8.40% HDFC 2013AAA6.877.20% HDFC 2013AAA5.109.50% HDFC 2013AAA2.67Cash Bank & OthersCatago24.30			
Maruti Suzuki India LtdPassenger Cars & Multi Utility Vehicles0.24Oriental Bank Of CommerceBanking Services0.23Glaxosmithkline Consumer Healthcare LtdDrug Formulations0.22Glenmark Pharmaceuticals LtdDrug Formulations0.21Union Bank Of IndiaBanking Services0.19Sun Pharmaceutical Industries LtdDrug Formulations0.19Junion Bank Of IndiaBanking Services0.19Sun Pharmaceutical Industries LtdDrug Formulations0.19Zee News LtdMedia-Broadcasting0.18Tata Motors LtdHeavy Commercial Vehicles0.18Simplex Infrastructures LtdConstructionEmetion and Maintenance of Power0.17Infrastructure Dev Fin Co LtdFinance Related Allied Activities0.15Reliance Communication LtdCellular Mobile Phone Service0.13Thermax LimitedSteam Boilers0.11Areva T&D India LtdSwitching Apparatus0.05Voltas LimitedDiversified0.04Ecorporate Bonds54.2010.00% IDFC 2012AAA8.598.40% HDFC 2014AAA8.508.40% HDFC 2013AAA6.877.20% HDFC 2013AAA5.109.50% HDFC 2013AAA2.67Cash Bank & Others24.30			
Oriental Bank Of CommerceBanking Services0.23Glaxosmithkline Consumer Healthcare LtdDrug Formulations0.22Glenmark Pharmaceuticals LtdDrug Formulations0.21Union Bank Of IndiaBanking Services0.19Sun Pharmaceutical Industries LtdDrug Formulations0.19Baja Auto Ltd - New ShsMotorcycles0.19Zee News LtdMedia-Broadcasting0.18Tata Motors LtdHeavy Commercial Vehicles0.18Simplex Infrastructures LtdConstructionTenction and Maintenance of Four0.17Infrastructure Dev Fin Co LtdFinance Related Allied Activities0.13Thermax LimitedSteam Boilers0.11Arbua Z&D India LtdSwitching Apparatus0.005Voltas LimitedDiversified0.04Emoc LtdTransformers0.0210.00% IDFC 2012AAA8.598.40% HDFC 2014AAA8.508.40% HDFC 2013AAA6.877.20% HDFC 2013AAA5.109.50% HDFC 2013AAA2.67Cash Bank & OthersCentral5.100.50Song HDFC 2013AAA0.51Construction Second			
Glaxosmithkline Consumer Healthcare LtdDrug Formulations0.22Glenmark Pharmaceuticals LtdDrug Formulations0.21Union Bank Of IndiaBanking Services0.19Sun Pharmaceutical Industries LtdDrug Formulations0.19Bajaj Auto Ltd - New ShsMotorcycles0.19Zee News LtdMedia-Broadcasting0.18Tata Motors LtdHeavy Commercial Vehicles0.18Simplex Infrastructures LtdConstruction Textion and Maintenance of Power0.17Infrastructure Dev Fin Co LtdFinance Related Allied Activities0.13Thermax LimitedSteam Boilers0.11Areva T&D India LtdDiversified0.04Emoc LtdTransformers0.02Corporate Bonds0.0454.2010.00% IDFC 2012AAA8.598.40% HDFC 2014AAA8.508.40% HDFC 2011AAA6.877.20% HDFC 2013AAA5.109.50% HDFC 2013AAA5.109.50% HDFC 2013AAA2.67Cash Bank & OthersCere24.30			
Union Bank Of IndiaBanking Services0.19Sun Pharmaceutical Industries LtdDrug Formulations0.19Bajaj Auto Ltd - New ShsMotorcycles0.19Zee News LtdMedia-Broadcasting0.18Tata Motors LtdHeavy Commercial Vehicles0.18Simplex Infrastructures LtdConstructionEmetion and Maintenance of Power0.17Infrastructure Dev Fin Co LtdFinance Related Allied Activities0.13Reliance Communication LtdCellular Mobile Phone Service0.13Thermax LimitedSteam Boilers0.11Areva T&D India LtdSwitching Apparatus0.05Voltas LimitedDiversified0.04Ecol LtdTransformers0.02I0.00% IDFC 2012AAA8.597.9% RECL 2012AAA8.508.40% HDFC 2013AAA6.877.20% HDFC 2013AAA5.109.50% HDFC 2013AAA2.67Cash Bank & Others0.0424.30		Drug Formulations	
Sun Pharmaceutical Industries LtdDrug Formulations0.19Bajaj Auto Ltd - New ShsMotorcycles0.19Zee News LtdMedia-Broadcasting0.18Tata Motors LtdHeavy Commercial Vehicles0.18Simplex Infrastructures LtdConstruction Encloant Administratic of Power0.17Infrastructure Dev Fin Co LtdFinance Related Allied Activities0.13Thermax LimitedSteam Boilers0.11Arbuja Cements LtdCenture Dev Fin Co LtdCenture Dev Fin Co LtdArbuja Cements LtdCement0.10Areva T&D India LtdSwitching Apparatus0.05Voltas LimitedDiversified0.04Emco LtdTransformers0.02Corporate Bonds54.2010.00% IDFC 2012AAA8.598.40% HDFC 2014AAA8.508.40% HDFC 2014AAA6.877.20% HDFC 2013AAA5.109.50% HDFC 2013AAA2.67Cash Bank & OthersAAA2.67			
Bajaj Auto Ltd - New ShsMotorcycles0.19Zee News LtdMedia-Broadcasting0.18Tata Motors LtdHeavy Commercial Vehicles0.18Simplex Infrastructures LtdConstruction/Rection and Maintenace of Power0.17Infrastructure Dev Fin Co LtdFinance Related Allied Activities0.15Reliance Communication LtdCellular Mobile Phone Service0.13Thermax LimitedSteam Boilers0.11Ambuja Cements LtdCement0.00Areva T&D India LtdSwitching Apparatus0.05Voltas LimitedDiversified0.04Emco LtdTransformers0.02Corporate Bonds54.2010.00% IDFC 2012AAA8.597.9% RECL 2012AAA8.508.40% HDFC 2014AAA6.877.20% HDFC 2013AAA5.109.50% HDFC 2013AAA2.67Cash Bank & Others24.30			
Zee News LtdMedia-Broadcasting0.18Tata Motors LtdHeavy Commercial Vehicles0.18Simplex Infrastructures LtdConstructionErection and Maintenance of Power0.17Infrastructure Dev Fin Co LtdFinance Related Allied Activities0.15Reliance Communication LtdCellular Mobile Phone Service0.13Thermax LimitedSteam Boilers0.11Ambuja Cements LtdCement0.10Areva T&D India LtdSwitching Apparatus0.05Voltas LimitedDiversified0.04Ecoludation CharlesTransformers0.02Corporate Bonds54.2010.00% IDFC 2012AAA8.597.9% RECL 2012AAA8.508.40% HDFC 2014AAA6.877.20% HDFC 2013AAA5.109.50% HDFC 2013AAA2.67Cash Bank & Others24.30			
Tata Motors LtdHeavy Commercial Vehicles0.18Simplex Infrastructures LtdConstructionTerection and Maintenance of Yower0.17Infrastructure Dev Fin Co LtdFinance Related Allied Activities0.15Reliance Communication LtdCellular Mobile Phone Service0.13Thermax LimitedSteam Boilers0.11Ambuja Cements LtdCement0.10Areva T&D India LtdSwitching Apparatus0.05Voltas LimitedDiversified0.04Emoc LtdTransformers0.0210.00% IDFC 2012AAA13.5210.00% PFC 2012AAA8.597.9% RECL 2012AAA8.548.40% HDFC 2014AAA6.877.20% HDFC 2013AAA5.109.50% HDFC 2013AAA2.67Cash Bank & Others24.30			
Simplex Infrastructures LtdConstructionErrection and Maintenance of Power0.17Infrastructure Dev Fin Co LtdFinance Related Allied Activities0.15Reliance Communication LtdCellular Mobile Phone Service0.13Thermax LimitedSteam Boilers0.11Ambuja Cements LtdCement0.10Areva T&D India LtdSwitching Apparatus0.05Voltas LimitedDiversified0.04Emco LtdTransformers0.02Corporate Bonds54.2010.00% IDFC 2012AAA8.597.9% RECL 2012AAA8.508.40% HDFC 2014AAA6.877.20% HDFC 2013AAA5.109.50% HDFC 2013AAA2.67Cash Bank & Others24.30			
Reliance Communication Ltd Cellular Mobile Phone Service 0.13 Thermax Limited Steam Boilers 0.11 Ambuja Cements Ltd Cement 0.10 Areva T&D India Ltd Switching Apparatus 0.05 Voltas Limited Diversified 0.04 Emco Ltd Transformers 0.02 Corporate Bonds 54.20 10.00% IDFC 2012 AAA 8.59 7.9% RECL 2012 AAA 8.50 8.40% HDFC 2014 AAA 8.50 8.40% HDFC 2010 AAA 6.87 7.20% HDFC 2013 AAA 5.10 9.50% HDFC 2013 AAA 2.67 Cash Bank & Others Quital Additional A			
Thermax Limited Steam Boilers 0.11 Ambuja Cements Ltd Cement 0.10 Areva T&D India Ltd Switching Apparatus 0.05 Voltas Limited Diversified 0.04 Emco Ltd Transformers 0.02 Corporate Bonds 54.20 10.00% IDFC 2012 AAA 13.52 10.00% IDFC 2012 AAA 8.59 5.420 8.40% HDFC 2012 AAA 8.54 8.40% HDFC 2014 AAA 8.50 8.40% HDFC 2014 AAA 6.87 7.20% HDFC 2013 AAA 5.10 9.50% HDFC 2013 AAA 2.67 Cash Bank & Others 24.30 24.30			0.15
Ambuja Cements Ltd Cement 0.10 Areva T&D India Ltd Switching Apparatus 0.05 Voltas Limited Diversified 0.04 Emco Ltd Transformers 0.02 Corporate Bonds 54.20 10.00% IDFC 2012 AAA 13.52 10.00% IDFC 2012 AAA 8.99 7.9% RECL 2012 AAA 8.54 8.40% HDFC 2014 AAA 8.50 8.40% Exim Bank 2010 AAA 6.87 7.20% HDFC 2013 AAA 2.67 Cash Bank & Others 24.30 24.30			
Areva T&D India Ltd Switching Apparatus 0.05 Voltas Limited Diversified 0.04 Emco Ltd Transformers 0.02 Corporate Bonds 54.20 10.00% IDFC 2012 AAA 13.52 10.00% PFC 2012 AAA 8.99 7.9% RECL 2012 AAA 8.50 8.40% HDFC 2014 AAA 8.50 8.40% HDFC 2014 AAA 6.87 7.20% HDFC 2010 AAA 5.10 9.50% HDFC 2013 AAA 2.67 Cash Bank & Others 24.30 24.30			
Voltas Limited Diversified 0.04 Emco Ltd Transformers 0.02 Corporate Bonds 54:20 10.00% IDFC 2012 AAA 13.52 10.00% IDFC 2012 AAA 8.99 7.9% RECL 2012 AAA 8.54 8.40% HDFC 2014 AAA 8.54 8.40% HDFC 2014 AAA 6.87 7.20% HDFC 2010 AAA 5.10 9.50% HDFC 2013 AAA 2.67 Cash Bank & Others 24.30			
Emco Ltd Transformers 0.02 Corporate Bonds Factorial 54.20 10.00% IDFC 2012 AAA 13.52 10.00% PFC 2012 AAA 8.99 7.9% RFCL 2012 AAA 8.54 8.40% HDFC 2014 AAA 8.50 8.40% Exim Bank 2010 AAA 6.87 7.20% HDFC 2013 AAA 5.10 9.50% HDFC 2013 AAA 2.67 Cash Bank & Others 24.30 24.30			
Corporate Bonds 54.20 10.00% IDFC 2012 AAA 13.52 10.00% IDFC 2012 AAA 8.99 7.9% RECL 2012 AAA 8.54 8.40% HDFC 2014 AAA 8.50 8.40% Exim Bank 2010 AAA 6.87 7.20% HDFC 2012 AAA 5.10 9.50% HDFC 2013 AAA 2.67 Cash Bank & Others 24.30			
10.00% IDFC 2012 AAA 13.52 10.00% IDFC 2012 AAA 8.99 7.9% RECL 2012 AAA 8.54 8.40% HDFC 2014 AAA 8.50 8.40% HDFC 2014 AAA 8.50 8.40% Exim Bank 2010 AAA 6.87 7.20% HDFC 2013 AAA 5.10 9.50% HDFC 2013 AAA 2.67 Cash Bank & Others 24.30		Transformers	
7.9% RECL 2012 AAA 8.54 8.40% HDFC 2014 AAA 8.50 8.40% Exim Bank 2010 AAA 6.87 7.20% HDFC 2010 AAA 5.10 9.50% HDFC 2013 AAA 2.67 Cash Bank & Others 24.30	10.00% IDFC 2012		13.52
8.40% HDFC 2014 AAA 8.50 8.40% Exim Bank 2010 AAA 6.87 7.20% HDFC 2010 AAA 5.10 9.50% HDFC 2013 AAA 2.67 Cash Bank & Others 24.30			
8.40% Exim Bank 2010 AAA 6.87 7.20% HDFC 2010 AAA 5.10 9.50% HDFC 2013 AAA 2.67 Cash Bank & Others 24.30			
7.20% HDFC 2010 AAA 5.10 9.50% HDFC 2013 AAA 2.67 Cash Bank & Others 24.30			
9.50% HDFC 2013 AAA 2.67 Cash Bank & Others 24.30			
Cash Bank & Others 24.30			
INCLASSEIS 100.00	Net Assets		100.00

SECTOR STRATEGY	
Sector	% to NAV
Banking Services	4.41%
Computer Software	1.93%
Refinery	1.77%
Drug Formulations	1.65%
Cigarettes	0.95%
Industrial Contracts & Turnkey Projects	0.90%
Cellular Mobile Phone Service	0.73%
Petroleum Oil	0.70%
Prime Movers	0.66%
Thermal Electricity	0.64%
Housing Finance Services	0.61%
Motors & Generators	0.55%
Construction Of Roads, Bridges, Tunnels Etc.	0.52%
Copper & Copper Products	0.51%
Storage Batteries	0.47%
Diversified	0.47%
LPG Storage And Distribution	0.33%
Coal Based Thermal Electricity	0.33%
Ethyl Alcohol (Strength Less Than 80%)	0.31%
Cosmetics/Soaps/Toiletries/Detergents	0.31%

Sector	% to NAV
Financial Institutions	0.31%
All India Development Institutions (Dfis)	0.30%
Switchgears	0.27%
Finished Steel	0.24%
Civil Engineering	0.24%
Passenger Cars & Multi Utility Vehicles	0.24%
Motorcycles	0.19%
Media-Broadcasting	0.18%
Heavy Commercial Vehicles	0.18%
Construction/Erection and Maintenance of Power	
Finance Related Allied Activities	0.15%
Steam Boilers	0.11%
Cement	0.10%
Switching Apparatus	0.05%
Transformers	0.02%
Corporate Bonds	54.20%
Cash Bank & Others	24.30%
Total	100.00





Future Capital Guarantee Pension Fund

Investment Report January, 2010

Investment Objective: The key objective of the fund is to protect the capital by investing in high quality fixed-income securities and at the same time, provide access to the upside potential of equities by investing a maximum of 15% in equities and equity-linked instruments.

NAV Calculation: Daily

Tax Benefits: Tax benefits on the premiums paid under Section 80 C and tax exemptions on death benefits under Section 10 (10 D). Upto one-third of the accumulated value can be commuted as tax-free lumpsum on your retirement day.

Fund Manager: Mr. Saravana Kumar

PERFORMANCE - FUTURE CAPITAL GUARANTEE PENSION FUND (NAV [in Rs.] as on 29-Jan-10 is 11.1650)

PERIOD	DATE	NAV	NAV Change	INDEX Change
Last 1 Month	31-Dec-09	11.1730	-0.07%	-0.44%
Last 3 Month	30-Oct-09	11.0540	1.00%	2.03%
Last 6 Month	31-Jul-09	10.9540	1.93%	2.57%
Last 1 Year	30-Jan-09	10.5090	6.24%	14.46%
Since Inception	4-Feb-08	10.0000	5.70%	4.24%



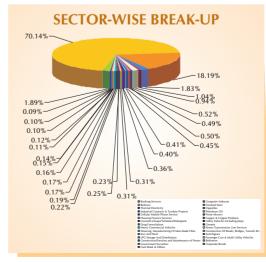
Note: The investment income and prices may go down as well as up. "Since Inception" period returns are calculated as per CAGR.

PORTFOLIO		
Instrument	Industry	% of NAV
Equity		9.77
Reliance Industries Ltd	Refinery	0.94
Infosys Technologies Ltd	Computer Software	0.69
ICICI Bank Ltd	Banking Services	0.59
ITC Ltd	Cigarettes	0.49
HDFC Bank	Banking Services	0.46
Larsen And Toubro Ltd	Industrial Contracts & Turnkey Projects	0.45
Oil & Natural Gas Corp Ltd	Petroleum Oil	0.41
Bharti Airtel Ltd	Cellular Mobile Phone Service	0.40
State Bank Of India	Banking Services	0.38
Bharat Heavy Electricals Ltd	Prime Movers	0.36
Tata Steel Ltd	Finished Steel	0.35
HDFC Ltd	Housing Finance Services	0.31
Sterlite Industries (India) Ltd	Copper & Copper Products	0.31
Axis Bank Ltd	Banking Services	0.29
Hindustan Unilever Ltd	Cosmetics/Soaps/Toiletries/Detergents	0.25
Wipro Ltd	Computer Software	0.24
Mahindra And Mahindra Ltd	Utility Vehicles Including Jeeps	0.23
Grasim Industries Ltd	Cement	0.19
Steel Authority Of India Ltd	Finished Steel	0.17
NTPC Ltd	Thermal Electricity	0.17
Tata Power Co Ltd	Thermal Electricity	0.17
Tata Motors Ltd	Heavy Commercial Vehicles	0.17
Power Grid Corp Of India Ltd	Power Transmission Line Services	0.17
Aditya Birla Nuvo Ltd	Weaving, Manufacturing Of Man-Made Fiber	0.16
Reliance Infrastructure	Thermal Electricity	0.15
Jaiprakash Associates Ltd	Construction Of Roads, Bridges, Tunnels Etc.	0.15
Jindal Steel & Power Ltd	Iron And Steel	0.14
ABB Ltd	Switchgears	0.12
Punjab National Bank	Banking Services	0.12
Gail India Ltd	LPG Storage And Distribution	0.11
Hcl Technologies Ltd	Computer Software	0.11
Sun Pharmaceutical Industries Ltd	Drug Formulations	0.11
Cipla Ltd	Drug Formulations	0.11
Maruti Suzuki India Ltd	Passenger Cars & Multi Utility Vehicles	0.10
DLF Ltd	Construction/Erection and Maintenance of Power	0.10
Indian Oil Corp Ltd	Refineries	0.09
Government Securities		1.89
9.39% GOI 2011	Sovereign	1.89
Corporate Bonds		70.14
10.00% PFC 2012	AAA	23.77
9.68% IRFC 2012	AAA	15.69
9.45% LIC Housing 2012	AAA	15.60
8.40% Exim Bank 2010	AAA	7.57
7.90% RECL 2012	AAA	3.76
7.20% HDFC 2010	AAA	3.75
Cash Bank & Others		18.19
Net Assets		100.00

SECTOR STRATEGY

Sector	% to NAV	Sector	% to NAV
Banking Services	1.83	Cement	0.19
Computer Software	1.04	Heavy Commercial Vehicles	0.17
Refinery	0.94	Power Transmission Line Services	0.17
Finished Steel	0.52	Weaving, Manufacturing Of Man-Made Fiber	0.16
Thermal Electricity	0.50	Construction Of Roads, Bridges, Tunnels Etc.	0.15
Cigarettes	0.49	Iron And Steel	0.14
Industrial Contracts & Turnkey Projects	0.45	Switchgears	0.12
Petroleum Oil	0.41	LPG Storage And Distribution	0.11
Cellular Mobile Phone Service	0.40	Passenger Cars & Multi Utility Vehicles	0.10
Prime Movers	0.36	Construction/Erection and Maintenance of Power	0.10
Housing Finance Services	0.31	Refineries	0.09
Copper & Copper Products	0.31	Government Securities	1.89
Cosmetics/Soaps/Toiletries/Detergents	0.25	Corporate Bonds	70.14
Utility Vehicles Including Jeeps	0.23	Cash Bank & Others	18.19
Drug Formulations	0.22	Total	100.00

ASSET ALLOCATION	% to NAV
Equity	9.77
Government Securities	1.89
Corporate Bonds	70.14
Cash Bank & Others	18.19
Net Assets	100.00



Future Balanced Pension Fund

Investment Report January, 2010

Investment Objective: The primary investment objective of the fund is to provide reasonable returns with low to medium risk.

NAV Calculation: Daily

Tax Benefits: Tax benefits on the premiums paid under Section 80 C and tax exemptions on death benefits under Section 10 (10 D). Upto one-third of the accumulated value can be commuted as tax-free lumpsum on your retirement day.

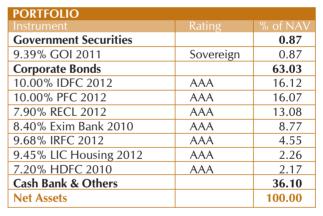
Fund Manager: Mr. Saravana Kumar

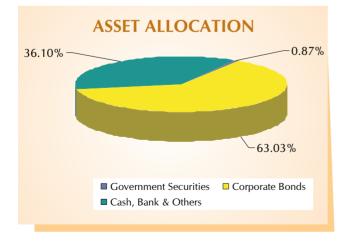
PERFORMANCE - FUTURE BALANCED PENSION FUND (NAV [in Rs.] as on 29-Jan-10 is 11.4970)

PERIOD	DATE	NAV	NAV Change	INDEX Change
Last 1 Month	31-Dec-09	11.4280	0.60%	-0.11%
Last 3 Months	30-Oct-09	11.2690	2.02%	1.94%
Last 6 Months	31-Jul-09	11.1760	2.87%	2.41%
Last 1 Year	30-Jan-09	10.7220	7.23%	11.20%
Since Inception	4-Feb-08	10.0000	7.28%	4.81%

Note: The investment income and prices may go down as well as up. "Since Inception" period returns are calculated as per CAGR.







RATING	% to NAV
Sovereign	0.87
AAA	63.03
Cash, Bank & Others	36.10
Total	100.00

ASSET ALLOCATION	% to NAV
Government Securities	0.87
Corporate Bonds	63.03
Cash Bank & Others	36.10
Net Assets	100.00

MATURITY PROFILE

Future Income Pension Fund

Investment Report January, 2010

Investment Objective: The primary investment objective of the fund is to generate income through investing in a range of debt and money market instruments of various maturities with a view to maximising the optimal balance between yield, safety and liquidity.

NAV Calculation: Daily

Tax Benefits: Tax benefits on the premiums paid under Section 80 C and tax exemptions on death benefits under Section 10 (10 D). Upto one-third of the accumulated value can be commuted as tax-free lumpsum on your retirement day.

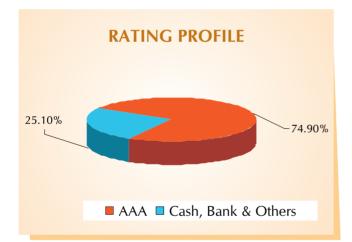
Fund Manager: Mr. Saravana Kumar


PERFORMANCE - FUTURE INCOME PENSION FUND

(NAV [in Rs.] & CRISIL Composite Bond Fund Index as on 29-Jan-10 is 11.3690 and 1575.3191 respectively)

PERIOD	DATE	NAV	CRISIL Composite Bond Fund Index	NAV Change	INDEX Change
Last 1 Month	31-Dec-09	11.2970	1566.5262	0.64%	0.56%
Last 3 Months	30-Oct-09	11.1660	1548.1524	1.82%	1.75%
Last 6 Months	31-Jul-09	11.0580	1543.0987	2.81%	2.09%
Last 1 Year	30-Jan-09	10.5410	1504.7636	7.86%	4.69%
Since Inception	4-Feb-08	10.0000	1404.2018	6.67%	5.96%

Note: The investment income and prices may go down as well as up. "Since Inception" period returns are calculated as per CAGR.





PORTFOLIO		
Instrument	Rating	% of NAV
Corporate Bonds		74.90
8.40% HDFC 2014	AAA	14.95
9.45% LIC Housing 2012	AAA	12.45
10.00% PFC 2012	AAA	11.07
9.68% IRFC 2012	AAA	10.96
7.40% Infrastructure 2012	AAA	8.93
7.90% RECL 2012	AAA	7.51
8.40% Exim Bank 2010	AAA	6.04
7.20% HDFC 2010	AAA	2.99
Cash Bank & Others		25.10
Net Assets		100.00

ASSET ALLOCATION	% to NAV	
Corporate Bonds	74.90	
Cash Bank & Others	25.10	
Net Assets	100.00	

RATING	% to NAV
AAA	74.90
Cash, Bank & Others	25.10
Total	100.00



Future Select Equity Fund

Investment Report January, 2010

Investment Objective: The primary investment objective of the fund is to provide income distribution over a period of medium to long term while at all times emphasizing the importance of capital appreciation. The fund will invest significant amount in equity and equity linked instruments specifically excluding companies predominantly dealing in Gambling, Lotteries/Contests, Animal Produce, Liquor, Tobacco, Entertainment (Films, TV etc) Hotels, Banks and Financial Institutions.

NAV Calculation: Daily

Tax Benefits: Tax benefits on the premiums paid u/s 80 C and tax exemptions on death benefits under u/s 10 (10 D). Upto one-third of the accumulated value can be commuted as tax-free lumpsum on your retirement day.

Fund Manager: Mr. Saravana Kumar

PERFORMANCE - FUTURE SELECT EQUITY FUND

(NAV [in Rs.] & S & P India 500 Shariah Index as on 29-Jan-10 is 14.9610 and 1198.63 respectively)

PERIOD	DATE	NAV	S & P India 500 Shariah Index	NAV Change	INDEX Change
Last 1 Month	31-Dec-09	15.5780	1269.50	-3.96%	-5.58%
Last 3 Months	30-Oct-09	14.2640	1132.92	4.89%	5.80%
Last 6 Months	31-Jul-09	13.7350	1104.92	8.93%	8.48%
Last 1 Year	30-Jan-09	9.9460	648.91	50.42%	84.71%
Since Inception	6-Oct-08	10.0000	844.46	35.84%	30.52%

Note: The investment income and prices may go down as well as up. "Since Inception" period returns are calculated as per CAGR.

SECTOR STRATEGY


Sector	% to NAV
Computer Software	13.63
Drug Formulations	9.64
Refinery	9.10
Industrial Contracts & Turnkey Projects	6.31
Prime Movers	5.23
Petroleum Oil	3.58
Thermal Electricity	3.11
Motorcycles	3.03
Drugs & Pharmaceuticals	2.84
Cosmetics/Soaps/Toiletries/Detergents	2.81
Motors & Generators	2.67
Cellular Mobile Phone Service	2.67
Finished Steel	2.33
Storage Batteries	2.02
Cement	2.02
Passenger Cars & Multi Utility Vehicles	2.02
LPG Storage And Distribution	2.00
Lube oils & lubricants	1.97
Paints & Varnishes	1.88
Transport Services Support Systems	1.77
Switchgears	1.76
Manufacture Of Pharmaceuticals, Medicinal Chemical	1.62
Switching Apparatus	1.40
Pesticides & Pesticide Intermediates, Nec	1.13
Preparation For Oral Or Dental Hygiene	0.74
Steam Boilers	0.71
Electronics	0.56
Edible Oils	0.13
Cash Bank & Others(Non Interest Bearing Securities)	11.31
Total	100.00



ASSET ALLOCATION	% to NAV
Equity	88.69
Cash, Bank & Others (Non Interest Bearing Securities)	11.31
Net Assets	100.00

PORTFOLIO		
Instrument	Industry	% of NAV
Equity		88.69
Reliance Industries Ltd	Refinery	9.10
Infosys Technologies Ltd	Computer Software	6.28
Bharat Heavy Electricals Ltd	Prime Movers	5.23
Larsen And Toubro Ltd	Industrial Contracts & Turnkey Projects	5.16
Oil & Natural Gas Corp Ltd	Petroleum Oil	3.58
Cadila Healthcare Ltd	Drug formulations	3.11
NTPC Ltd	Thermal Electricity	3.11
Mphasis Ltd	Computer software	2.95
Lupin Ltd	Drugs & Pharmaceuticals	2.84
Crompton Greaves Ltd	Motors & Generators	2.67
Bharti Airtel Ltd	Cellular Mobile Phone Service	2.67
Patni Computer Systems Ltd	Computer Software	2.52
Glaxosmithkline Consumer Healthcare Ltd	Drug Formulations	2.40
Steel Authority Of India Ltd	Finished Steel	2.33
Hindustan Unilever Ltd	Cosmetics/Soaps/Toiletries/Detergents	2.11
Exide Industries Ltd	Storage Batteries	2.02
Ultratech Cement Ltd	Cement	2.02
Maruti Suzuki India Ltd	Passenger Cars & Multi Utility Vehicles	2.02
Gail India Ltd	LPG Storage And Distribution	2.00
Castrol India Ltd	Lube oils & lubricants	1.97
Bajaj Auto Ltd - New Shs	Motorcycles	1.90
Asian Paints (India) Ltd	Paints & Varnishes	1.88
Wipro Ltd	Computer Software	1.88
Cipla Ltd	Drug Formulations	1.84
Container Corp Of India Ltd	Transport Services Support Systems	1.77
ABB Ltd	Switchgears	1.76
Glenmark Pharmaceuticals Ltd	Drug Formulations	1.76
Dr Reddys Laboratories Ltd	Manufacture Of Pharmaceuticals, Medicinal Chemical	1.62
Siemens India Ltd	Switching Apparatus	1.40
Alstom Projects India Ltd	Industrial Contracts & Turnkey Projects	1.15
Hero Honda Motors Ltd	Motorcycles	1.13
United Phosphorus Ltd	Pesticides & Pesticide Intermediates, Nec	1.13
Colgate-Palmolive (India) Ltd	Preparation For Oral Or Dental Hygiene	0.74
Thermax Limited	Steam Boilers	0.71
Dabur India Ltd	Cosmetics/Soaps/Toiletries/Detergents	0.70
Bharat Electronics Ltd	Electronics	0.56
Sun Pharmaceutical Industries Ltd	Drug Formulations	0.53
Marico Ltd	Edible Oils	0.13
Cash Bank & Others(Non Interest Bearing Securities)		11.31
Net Assets		100.00

ASSET ALLOCATION



Disclaimer

Investment Report January, 2010

Disclaimer:

- 1. The fund is managed by Tata AIG Life Insurance Company Ltd. (hereinafter the "Company").
- 2. Past performance is not indicative of future results. Returns are calculated on an absolute basis for a period of less than (or equal to) a year, with reinvestment of dividends (if any).
- 3. All investments made by the Company are subject to market risks. The Company does not guarantee any assured returns. The investment income and price may go down as well as up depending on several factors influencing the market.
- 4. Every effort is made to ensure that all information contained in this publication is accurate at the date of publication, but no responsibility or liability in respect of any error or omission is accepted by the Company.
- 5. Tax benefits are as per the Income Tax Act, 1961 and are subject to amendments made therein from time to time.
- 6. This material belongs to Tata AIG Life Insurance Company Ltd. Any unauthorised use, reprint or circulation is prohibited.
- 7. Please know the associated risks and the applicable charges from your Insurance agent or the intermediary or policy document of the insurer.
- 8. Various funds offered under this contract are the names of funds and do not, in any way, indicate the quality of the plans, their future prospects & returns.
- 9. Premium paid in ULIPs are subject to Investment risks associated with capital markets & the NAV of the units may go up or down based on the performance of the fund and factors influencing capital markets & the insured is responsible for his/her decision.
- 10. ULIP products are different from traditional Life Insurance products and are subject to risk factors.
- 11. Tata AIG Life Insurance Company Limited is only the name of insurance company and i. Life Balance, ii. Life Growth, iii. Life Income, v. Life Equity, vi. Life Aggressive Growth, vii. Life Stable Growth, viii. Life Short-term Fixed Income, ix. Life Growth Maximiser, x. Life Large Cap Equity, xi. Life Growth Enabler, xii. Life Capital Guarantee, xiii. Life Select Equity, xiv. 110% Capital Guarantee, xv. Tata AIG Top 50, xvi. Tata AIG Top 200, xvii. Tata AIG Aggressive Flexi, xviii. Tata AIG Stable Flexi, xix. Tata AIG Bond, xx. Tata AIG Apex Investment, xxi. Tata AIG Apex Return Lock-In Fund, xxii. Whole Life Aggressive Growth, xxiii. Whole Life Income, xxiv. Whole Life Stable Growth, xxv. Whole Life Mid-cap Equity, xxvi. Whole Life Short-term Fixed Income, xxvii. Future Equity Pension, xxviii. Future Capital Guarantee Pension, xxix. Future Growth Pension, xxx. Future Balanced Pension, xxxi. Future Income Pension, xxxii. Future Select Equity, are only the names of the Funds and does not in any way indicate the quality of the contracts, its future prospects or returns.

Tata AIG Life Insurance Company Ltd. (Tata AIG Life) (Regn. No. 110) Registered and Corporate Office: Peninsula Towers, 6th Floor, Peninsula Corporate Park, Ganpatrao Kadam Marg, Lower Parel, Mumbai - 400 013. Visit us at www.tata-aig-life.com or call toll-free on 1800-11-9966. Insurance is the subject matter of the solicitation