# Funds

Investment Report July, 2009

PENSION SHORT-TERM FIXED INCOME FUND
PENSION INCOME FUND
PENSION EQUITY FUND
PENSION LIQUID FUND
PENSION BALANCED FUND
PENSION BOND FUND
PENSION GROWTH FUND

# Pension Short-Term Fixed Income Fund

## Investment Report July, 2009

Investment Objective: The primary objective is to generate stable returns by investing in fixed-income securities having maturities between 1 & 3 years.

NAV Calculation: Daily	
Fund Manager: Mr. Vivek Sood	

#### **PERFORMANCE - PENSION SHORT-TERM FIXED INCOME FUND**

(NAV [in Rs.] & CRISIL Short Term Bond Index as on 31-July-09 is 12.0632 and 1585.1401 respectively)

PERIOD	DATE	NAV	CRISIL Short-Term Bond Index	NAV Change	INDEX Change
Last 1 Month	30-Jun-09	11.9870	1577.7392	0.64%	0.47%
Last 3 Months	29-Apr-09	11.8768	1569.8357	1.57%	0.97%
Last 6 Months	30-Jan-09	11.3332	1525.5280	6.44%	3.91%
Last 1 Year	31-Jul-08	10.6039	1422.0817	13.76%	11.47%
Since Inception	3-Jul-06	10.0000	1242.3300	20.63%	27.59%

Note: The investment income and prices may go down as well as up.



RATING	% to NAV
Sovereign	0.44
AAA	71.13
P1+	5.81
Cash, Bank & Others	22.62
TOTAL	100.00



ASSET ALLOCATION				
0.44%	71.13%			
Government Securities CD/CP's	Corporate Bonds Cash, Bank & Others			

ASSET ALLOCATION	% to NAV
Government Securities	0.44
Corporate Bonds	71.13
CD/CP's	5.81
Cash, Bank & Others	22.62
NET ASSETS	100.00

PORTFOLIO		
Instrument	Rating	% of NAV
<b>Government Securities</b>		0.44
9.39% GOI 2011	Sovereign	0.44
Corporate Bonds		71.13
8.40% EXIM Bank 2010	AAA	6.94
7.20% HDFC 2010	AAA	2.06
6.84% HDFC 2011	AAA	13.64
9.45% LIC Housing 2012	AAA	16.42
6.90% PFC 2012	AAA	14.77
9.68% IRFC 2012	AAA	5.06
7.40% Infrastructure 2012	AAA	12.24
CD/CP's		5.81
Canara Bank 2010 - CD	P1+	3.24
Axis Bank 2010 - CD	P1+	2.57
Cash, Bank & Others		22.62
Cash, Bank & Others		22.62
NET ASSETS		100.00

# **Pension Income Fund**

### Investment Report July, 2009

**Investment Objective:** To provide long-term capital appreciation by investing in high credit quality fixed income instruments. Stability of return and protection of principal over a long-term investment horizon will be the prime driver for investment management.

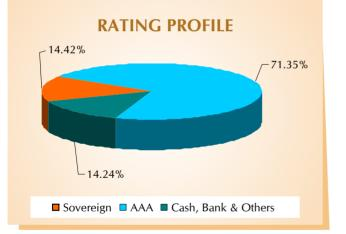
NAV Calculation: Daily	
Fund Manager: Mr. Vivek Sood	

#### **PERFORMANCE - PENSION INCOME FUND**

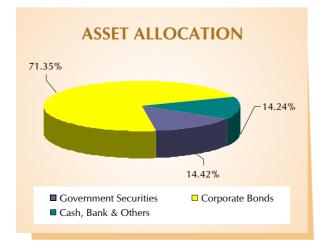
(NAV [in Rs.] & CRISIL Composite Bond Fund Index as on 31-July-09 is 13.5525 and 1543.0987 respectively)

PERIOD	DATE	NAV	CRISIL Composite Bond Fund Index	NAV Change	INDEX Change
Last 1 Month	30-Jun-09	13.4790	1541.5516	0.55%	0.10%
Last 3 Months	29-Apr-09	13.3889	1549.5941	1.22%	-0.42%
Last 6 Months	30-Jan-09	12.8308	1504.7636	5.62%	2.55%
Last 1 Year	31-Jul-08	11.6806	1382.8380	16.03%	11.59%
Since Inception	2-Mar-04	10.0000	1193.2000	35.53%	29.32%

Note: The investment income and prices may go down as well as up.

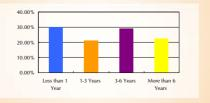


RATING	% to NAV	ASSET ALLOCATION	% to NAV
Sovereign	14.42	Government Securities	14.42
AAA	71.35	Corporate Bonds	71.35
Cash, Bank & Others	14.24	Cash, Bank & Others	14.24
Total	100.00	Net Assets	100.00
		INEL ASSELS	100.00



PORTFOLIO		
Instrument	Rating	% of NAV
Government Securities		14.42
9.39% GOI 2011	Sovereign	2.07
6.07% GOI 2014	Sovereign	2.91
7.38% GOI 2015	Sovereign	0.68
7.59% GOI 2016	Sovereign	5.13
7.46% GOI 2017	Sovereign	2.53
6.83% GOI 2039	Sovereign	1.09
Corporate Bonds		71.35
9.15% LIC 2010	AAA	2.57
8.50% Exim Bank 2011	AAA	1.03
9.80% PFC 2012	AAA	3.72
9.85% RECL 2017	AAA	2.12
8.55% HDFC 2009	AAA	3.00
10.00% HDFC 2010	AAA	2.24
10.20% IDFC 2010	AAA	10.27
9.35% ILFS 2010	AAA	3.09
10.95% RECL 2011	AAA	2.69
9.20% L&T 2012	AAA	2.08
10.00% IDFC 2012	AAA	3.71
7.45% LIC Housing 2012	AAA	3.00
7.20% RECL 2012	AAA	2.98
9.80% ICICI Bank 2013	AAA	2.14
9.20% Power Grid 2013	AAA	2.10
9.45% REC 2013	AAA	2.12
10.75% RECL 2013	AAA	3.24
9.50% Exim Bank 2013	AAA	2.08
2.00%Tata Motors 2014	AAA	6.05
8.95% IDFC 2018	AAA	1.01
11.00% PFC 2018	AAA	2.84
10.75% Reliance Industries 2018	AAA	4.49
National Housing Bank 2018	AAA	0.68
10.00% Tata Chemicals 2019	AAA	2.08
Cash, Bank & Others		14.24
Cash, Bank & Others		14.24
Net Assets		100.00

#### **MATURITY PROFILE**



# **Pension Equity Fund**

### Investment Report July, 2009

**Investment Objective:** To deliver medium to long-term capital appreciation through a portfolio essentially comprising of large cap stocks that can perform well through market and economic cycles.

#### NAV Calculation: Daily

Fund Manager: Mr. Vivek Sood

### PERFORMANCE - PENSION EQUITY FUND (NAV [in Rs.] & BSE Sensex as on 31-July-09 is 27.8609 and 15670.31 respectively)

PERIOD	DATE	NAV	BSE Sensex	NAV Change	INDEX Change
Last 1 Month	30-Jun-09	26.1718	14493.84	6.45%	8.12%
Last 3 Months	29-Apr-09	19.7210	11403.25	41.28%	37.42%
Last 6 Months	30-Jan-09	16.5687	9424.24	68.15%	66.28%
Last 1 Year	31-Jul-08	25.9190	14355.75	7.49%	9.16%
Since Inception	29-Mar-04	10.0000	5571.37	178.61%	181.26%

Note: The investment income and prices may go down as well as up.

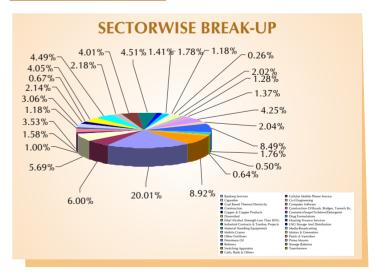
PORTFOLIO		
Instrument	Industry	% of NAV
Equity		91.08
Action Construction Equipments Ltd	Mobile Cranes	0.26
Alstom Projects India Ltd	Industrial Contracts & Turnkey Projects	0.72
Areva T&D India Ltd	Switching Apparatus	0.50
Asian Paints (India) Ltd	Paints & Varnishes	1.37
Axis Bank Ltd	Banking Services	3.14
Bank Of Baroda Ltd	Banking Services	1.64
Bharat Heavy Electricals Ltd	Prime Movers	2.04
Bharti Airtel Ltd	Cellular Mobile Phone Service	5.25
Cesc Ltd	Coal Based Thermal Electricity	1.58
Crompton Greaves Ltd	Motors & Generators	2.02
Dishman Pharmaceuticals & Chemicals Ltd	Drug Formulations	1.05
Elecon Engineering Co Ltd	Material Handling Equipments	0.71
Emco Ltd	Transformers	0.64
Exide Industries Ltd	Storage Batteries	1.76
Glenmark Pharmaceuticals Ltd	Drug Formulations	1.14
Gujarat State Petronet Ltd	Lng Storage And Distribution	1.41
Hindustan Unilever Ltd	Cosmetics/Soaps/Toiletries/Detergents	0.67
HDFC Bank	Banking Services	4.97
HDFC Ltd	Housing Finance Services	2.61
ICICI Bank Ltd	Banking Services	3.99
Infosys Technologies Ltd	Computer Software	3.53
ITC Ltd	Cigarettes	5.69
Ivrcl Infrastructures & Projects Ltd	Construction Of Roads, Bridges, Tunnels Etc.	1.68
Jaiprakash Associates Ltd	Construction Of Roads, Bridges, Tunnels Etc.	1.38
Larsen And Toubro Ltd	Industrial Contracts & Turnkey Projects	3.79
LIC Housing Finance Ltd	Housing Finance Services	1.41
Mcnally Bharat Engineering Co Ltd	Material Handling Equipments	1.07
Oil & Natural Gas Corp Ltd	Petroleum Oil	4.25
Oriental Bank Of Commerce	Banking Services	0.98
Piramal Healthcare Limited	Drug Formulations	0.69
Punj Lloyd Ltd	Civil Engineering	1.00
Punjab National Bank	Banking Services	0.95
Reliance Communication Ltd	Cellular Mobile Phone Service	0.76
Reliance Industries Ltd	Refinery	8.49
Simplex Infrastructures Ltd	Construction	1.18
Sintex Industries Ltd	Diversified	2.24
State Bank Of India	Banking Services	4.35
Sterlite Industries (India) Ltd	Copper & Copper Products	2.14
Sun Pharmaceutical Industries Ltd	Drug Formulations	1.61
Tata Chemicals Ltd	Other Fertilisers	1.28
United Spirits Ltd	Ethyl Alcohol (Strength Less Than 80%)	2.18
Voltas Limited	Diversified	1.81
Zee News Ltd	Media-Broadcasting	1.18
Cash. Bank & Others	mean bioadcasting	8.92
Cash, Bank & Others		8.92
Total		100.00

ASSET ALLOCATION	% to NAV
Equity	91.08
Cash, Bank & Others	8.92
Net Asset	100.00

#### SECTOR STRATEGY

Sector	% to NAV		S
Banking Services	20.01	[	M
Cellular Mobile Phone Service	6.00	- [	M
Cigarettes	5.69	- [	Ot
Civil Engineering	1.00	- [	Pa
Coal Based Thermal Electricity	1.58	- [	Pe
Computer Software	3.53		Pri
Construction	1.18		Re
Construction Of Roads, Bridges, Tunnels Etc.	3.06		Sto
Copper & Copper Products	2.14		Sw
Cosmetics/Soaps/Toiletries/Detergents	0.67		Tra
Diversified	4.05	- (	Ca
Drug Formulations	4.49		То
Ethyl Alcohol (Strength Less Than 80%)	2.18		
Housing Finance Services	4.01		
Industrial Contracts & Turnkey Projects	4.51		
LNG Storage And Distribution	1.41		
Material Handling Equipments	1.78		
Media-Broadcasting	1.18		

Sector	% to NAV
Mobile Cranes	0.26
Motors & Generators	2.02
Other Fertilisers	1.28
Paints & Varnishes	1.37
Petroleum Oil	4.25
Prime Movers	2.04
Refinery	8.49
Storage Batteries	1.76
Switching Apparatus	0.50
Transformers	0.64
Cash, Bank & Others	8.92
Total	100.00





Equity Cash, Bank & Others

- 91.08%

# **Pension Liquid Fund**

Investment Report July, 2009

Investment Objective: To provide safety of funds, liquidity and return on investments, in that order.

NAV Calculation: Daily

Fund Manager: Mr. Vivek Sood

#### **PERFORMANCE - PENSION LIQUID FUND**

(NAV [in Rs.] & CRISIL Liquid Fund Index as on 31-July-09 is 13.7638 and 1528.54 respectively)

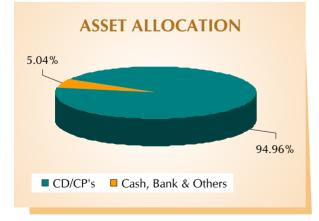
PERIOD	DATE	NAV	CRISIL Liquid Fund Index	NAV Change	INDEX Change
Last 1 Month	30-Jun-09	13.6710	1525.51	0.68%	0.20%
Last 3 Months	29-Apr-09	13.5041	1516.54	1.92%	0.79%
Last 6 Months	30-Jan-09	13.2554	1486.23	3.84%	2.85%
Last 1 Year	31-Jul-08	12.7398	1416.92	8.04%	7.88%
Since inception	25-May-04	10.0000	1113.63	37.64%	37.26%

Note: The investment income and prices may go down as well as up.



PORTFOLIO		
Instrument	Rating	% of NAV
CD/CP's		94.96
Corparation Bank 2010 - CD	P1+	31.61
Canara Bank 2010 - CD	P1+	22.08
Axis Bank 2009 - CP	P1+	13.63
PFC Ltd 2009 - CP	P1+	27.63
Cash, Bank & Others		5.04
Cash, Bank & Others		5.04
Net Assets		100.00

RATING	% to NAV
P1+	94.96
Cash, Bank & Others	5.04
Total	100.00



ASSET ALLOCATION	% to NAV
CD/CP's	94.96
Cash, Bank & Others	5.04
Net Assets	100.00



# **Pension Balanced Fund**

## Investment Report July, 2009

**Investment Objective:** To supplement the income generation from the fixed income instruments with capital appreciation of the equity assets.

#### NAV Calculation: Daily

Fund Manager: Mr. Vivek Sood

### PERFORMANCE - PENSION BALANCED FUND (NAV [in Rs.] as on 31-July-09 is 11.4018)

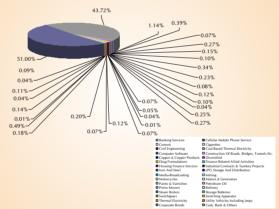
PERIOD	DATE	NAV	NAV Change	INDEX Change
Last 1 Month	30-Jun-09	11.3381	0.56%	0.90%
Last 3 Months	29-Apr-09	11.1660	2.11%	2.97%
Last 6 Months	30-Jan-09	10.6368	7.19%	8.42%
Last 1 Year	31-Jul-08	10.0013	14.00%	11.13%
Since Inception	17-Aug-07	10.0000	14.02%	14.96%

ASSET ALLOCATION	% to NAV
Equity	5.28
Corporate Bonds	51.00
Cash, Bank & Others	43.72
Net Assets	100.00

Note: The investment income and prices may go down as well as up.

PORTFOLIO			
Instrument	Rating	% of NAV	
Equity		5.28	
ABB Ltd	Switchgears	0.04	
Areva T&D India Ltd	Switching Apparatus	0.10	
Asian Paints (India) Ltd	Paints & Varnishes	0.07	
Axis Bank Ltd	Banking Services	0.20	
Bank Of Baroda Ltd	Banking Services	0.07	
Bharat Heavy Electricals Ltd	Prime Movers	0.18	
Bharti Airtel Ltd	Cellular Mobile Phone Service	0.32	
Cesc Ltd	Coal Based Thermal Electricity	0.10	
Crompton Greaves Ltd	Motors & Generators	0.12	
Exide Industries Ltd	Storage Batteries	0.14	
Gail India Ltd	LPG Storage And Distribution	0.05	
Grasim Industries Ltd	Cement	0.07	
Gujarat Nre Coke Ltd	Mining	0.01	
Hero Honda Motors Ltd	Motorcycles	0.07	
Hindustan Construction Co Ltd	Construction Of Roads, Bridges, Tunnels Etc.	0.01	
HDFC Bank	Banking Services	0.25	
HDFC Ltd	Housing Finance Services	0.25	
ICICI Bank Ltd	Banking Services	0.31	
Infosys Technologies Ltd	Computer Software	0.34	
Infrastructure Dev Fin Co Ltd	Finance Related Allied Activities	0.04	
ITC Ltd	Cigarettes	0.27	
Ivrcl Infrastructures & Projects Ltd	Construction Of Roads, Bridges, Tunnels Etc.	0.08	
Jaiprakash Associates Ltd	Construction Of Roads, Bridges, Tunnels Etc.	0.14	
Jindal Steel & Power Ltd	Iron And Steel	0.07	
Larsen And Toubro Ltd	Industrial Contracts & Turnkey Projects	0.27	
Mahindra And Mahindra Ltd	Utility Vehicles Including Jeeps	0.09	
NTPC Ltd	Thermal Electricity	0.04	
Oil & Natural Gas Corp Ltd	Petroleum Oil	0.20	
Oriental Bank Of Commerce	Banking Services	0.03	
Punj Lloyd Ltd	Civil Engineering	0.15	
Punjab National Bank	Banking Services	0.05	
Reliance Communication Ltd	Cellular Mobile Phone Service	0.07	
Reliance Industries Ltd	Refinery	0.45	
Reliance Petroleum Ltd	Refinery	0.04	
Siemens India Ltd	Switching Apparatus	0.01	
Sintex Industries Ltd	Diversified	0.12	
State Bank Of India	Banking Services	0.24	
Sterlite Industries (India) Ltd	Copper & Copper Products	0.08	
Sun Pharmaceutical Industries Ltd	Drug Formulations	0.10	
Television Eighteen India Ltd	Media-Broadcasting	0.01	
Thermax Limited Zee News Ltd	Steam Boilers	0.01	
Corporate Bonds	Media-Broadcasting	51.00	
9.80% PFC 2012	AAA	4.37	
9.68% IRFC 2012	AAA AAA	4.37	
9.20% HDFC 2012	AAA	21.32	
9.20% HDFC 2012 10.00% PFC 2012	AAA	0.87	
8.83% IREC 2012	AAA	1.71	
9.20% Power Grid 2015	AAA	16.90	
8.95% IDFC 2018	AAA	4.98	
Cash. Bank & Others		43.72	
Cash, Bank & Others		43.72	
Net Assets		100.00	

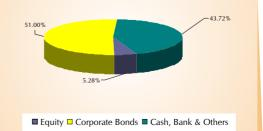
### **SECTOR-WISE BREAK-UP**



### **SECTOR STRATEGY**

Sector	% to NAV	Sector	% to NAV
Banking Services	1.14	Media-Broadcasting	0.04
Cellular Mobile Phone Service	0.39	Mining	0.01
Cement	0.07	Motorcycles	0.07
Cigarettes	0.27	Motors & Generators	0.12
Civil Engineering	0.15	Paints & Varnishes	0.07
Coal Based Thermal Electricity	0.10	Petroleum Oil	0.20
Computer Software	0.34	Prime Movers	0.18
Construction Of Roads, Bridges, Tunnels Etc.	0.23	Refinery	0.49
Copper & Copper Products	0.08	Steam Boilers	0.01
Diversified	0.12	Storage Batteries	0.14
Drug Formulations	0.10	Switchgears	0.04
Finance Related Allied Activities	0.04	Switching Apparatus	0.11
Housing Finance Services	0.25	Thermal Electricity	0.04
Industrial Contracts & Turnkey Projects	0.27	Utility Vehicles Including Jeeps	0.09
Iron And Steel	0.07	Corporate Bonds	51.00
LPG Storage And Distribution	0.05	Cash, Bank & Others	43.72
		Total	100.00

## **ASSET ALLOCATION**



# **Pension Bond Fund**

### Investment Report July, 2009

**Investment Objective:** To generate income through investing in a range of debt and money market instruments of various maturities with a view to maximising the optimal balance between yield, safety and liquidity.

NAV Calculation: Daily	
Fund Manager: Mr. Vivek Sood	

#### **PERFORMANCE - PENSION BOND FUND**

(NAV [in Rs.] & CRISIL Composite Bond Fund Index as on 31-July-09 is 11.5575 and 1543.0987 respectively)

PERIOD	DATE	NAV	CRISIL Composite Bond Fund Index	NAV Change	INDEX Change
Last 1 Month	30-Jun-09	11.5005	1541.5516	0.50%	0.10%
Last 3 Months	29-Apr-09	11.4478	1549.5941	0.96%	-0.42%
Last 6 Months	30-Jan-09	11.0971	1504.7636	4.15%	2.55%
Last 1 Year	31-Jul-08	10.2241	1382.8380	13.04%	11.59%
Since Inception	17-Aug-07	10.0000	1339.5321	15.58%	15.20%

Note: The investment income and prices may go down as well as up.



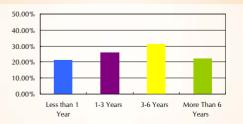


RATING	% to NAV	ASSET A
Sovereign	20.56	Governi
AAA	60.54	Corpora
P1+	4.29	CD/CP's
Cash, Bank & Others	14.61	Cash, Ba
Total	100.00	Net Ass

ASSET ALLOCATION	% to NAV
Government Securities	20.56
Corporate Bonds	60.54
CD/CP's	4.29
Cash, Bank & Others	14.61
Net Assets	100.00

PORTFOLIO		
Instrument	Rating	% of NAV
Government Securities		20.56
7.00% GOI 2012	Sovereign	2.27
6.07% GOI 2014	Sovereign	4.34
7.59% GOI 2016	Sovereign	7.66
7.46% GOI 2017	Sovereign	3.03
6.83% GOI 2039	Sovereign	3.26
Corporate Bonds		60.54
8.80% IDFC 2009	AAA	1.49
9.05% IDFC 2010	AAA	2.76
11.75%Rural Electric Corp Ltd 2011	AAA	3.29
9.45% LIC Housing 2012	AAA	1.88
9.20% Larsen & Toubro 2012	AAA	1.55
6.98% IRFC 2012	AAA	2.07
10.00% PFC 2012	AAA	7.62
7.45% LIC Housing 2012	AAA	5.97
9.80% ICICI Bank 2013	AAA	3.20
9.50% HDFC 2013	AAA	6.66
9.20% Power Grid 2013	AAA	4.70
9.50% Exim Bank 2013	AAA	4.67
2.00% Tata Motors Ltd 2014	AAA	7.53
10.75% Reliance Industries 2018	AAA	1.68
National Housing Bank 2018	AAA	2.38
10.00% Tata Chemicals 2019	AAA	3.10
CD/CP's		4.29
Corporation Bank 2010 - CD	P1+	4.29
Cash, Bank & Others		14.61
Cash, Bank & Others		14.61
Net Assets		100.00

### **MATURITY PROFILE**



# **Pension Growth Fund**

ASSET ALLOCATION

**Government Securities** 

Cash, Bank & Others

Corporate Bonds

Net Assets

Equity

% to NAV

26.89

3.30

46.10

23.71

100.00

### Investment Report July, 2009

Investment Objective: The objective of this fund is to generate long term capital appreciation and income by investing a considerable percentage of the fund in equity and equity-linked instruments and the balance in Government Bonds and high quality fixed income instruments.

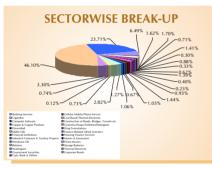
NAV Calculation: Daily

Fund Manager: Mr. Vivek Sood

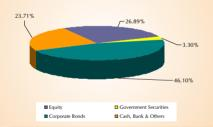
### PERFORMANCE - PENSION GROWTH FUND (NAV [in Rs.] as on 31-July-09 is 11.3381)

PERIOD	DATE	NAV	NAV Change	INDEX Change
Last 1 Month	30-Jun-09	11.1096	2.06%	2.48%
Last 3 Months	29-Apr-09	10.3547	9.50%	9.75%
Last 6 Months	30-Jan-09	9.7534	16.25%	20.17%
Last 1 Year	31-Jul-08	10.0468	12.85%	10.21%
Since Inception	17-Aug-07	10.0000	13.38%	14.50%

Note: The investment income and prices may go down as well as up.



## ASSET ALLOCATION



SECTOR STRATEGY	% to NAV
Banking Services	6.49
Cellular Mobile Phone Service	1.62
Cigarettes	1.70
Coal Based Thermal Electricity	0.71
Computer Software	1.41
Construction of Roads, Bridges, Tunnels etc.	0.30
Copper & Copper Products	0.88
Cosmetics/Soaps/Toiletries/Detergents	0.33
Diversified	0.62
Drug Formulations	1.39
Edible Oils	0.40
Finance Related Allied Activities	0.23
Financial Institutions	0.93
Housing Finance Services	1.44
Industrial Contracts & Turnkey Projects	1.03
Motors & Generators	0.67
Petroleum Oil	1.06
Prime Movers	1.27
Refinery	2.82
Storage Batteries	0.73
Switchgears	0.12
Thermal Electricity	0.74
Government Securities	3.30
Corporate Bonds	46.10
Cash, Bank & Others	23.71
Total	100.00

InstrumentRating% of NAVEquity26.89ABB LtdSwitchgears0.12Axis Bank LtdBanking Services1.04Bharat Heavy Electricals LtdPrime Movers1.27Bharti Airtel LtdCellular Mobile Phone Service1.31Cesc LtdCoal Based Thermal Electricity0.71Crompton Greaves LtdMotors & Generators0.67Dishman Pharmaceuticals & Chemicals LtdDrug Formulations0.43Exide Industries LtdStorage Batteries0.73Glenmark Pharmaceuticals LtdDrug Formulations0.43Hindustan Unilever LtdCosmetics/Soaps/Toiletries/Detergents0.33HDFC BankBanking Services1.41IDFC BankBanking Services1.42Infosys Technologies LtdComputer Software1.41Infrastructure Dev Fin Co LtdFinance Related Allied Activities0.23ITC LtdCigarettes1.70Ivrcl Infrastructures & Projects LtdConstruction Of Roads, Bridges, Tunnels Etc.0.30Larsen And Toubro LtdIndustrial Contracts & Turkey Projects1.03Marico LtdThermal Electricity0.74Oil & Natural Gas Corp LtdPetroleum Oil1.06Oriental Bank Of CommerceBanking Services0.39Punjab National BankBanking Services0.39Punjab National BankBanking Services0.31Reliance Industries LtdRefinery0.34Sintex Industries LtdRefinery0.34Sintex Industri			
Equity26.89ABB LtdSwitchgears0.12Axis Bank LtdBanking Services1.04Bharat Heavy Electricals LtdPrime Movers1.27Bharti Airtel LtdCellular Mobile Phone Service1.31Cesc LtdCoal Based Thermal Electricity0.71Crompton Greaves LtdMotors & Generators0.67Dishman Pharmaceuticals & Chemicals LtdDrug Formulations0.43Exide Industries LtdStorage Batteries0.73Glenmark Pharmaceuticals LtdDrug Formulations0.43Hindustan Unilever LtdCosmetics/Soaps/Toiletries/Detergents0.33HDFC BankBanking Services1.70HDFC LtdHousing Finance Services1.44ICICI Bank LtdBanking Services1.42Infosys Technologies LtdComputer Software1.41Infrastructure Dev Fin Co LtdFinance Related Allied Activities0.23ITC LtdIndustrial Contracts & Turnkey Projects1.03Marico LtdEdible Oils0.40NTPC LtdThermal Electricity0.74Oil & Natural Gas Corp LtdFinancial Institutions0.93Prower Finance Corp LtdFinancial Institutions0.93Reliance Industries LtdRefinery2.34Reliance Industries LtdRefinery2.34Reliance Industries LtdRefinery2.34Reliance Industries LtdDiversified0.62State Bank Of IndiaBanking Services0.33Reliance Industries LtdDiversified <th>PORTFOLIO</th> <th></th> <th></th>	PORTFOLIO		
ABB LtdSwitchgears0.12Axis Bank LtdBanking Services1.04Bharat Heavy Electricals LtdPrime Movers1.27Bharti Airtel LtdCellular Mobile Phone Service1.31Cesc LtdCoal Based Thermal Electricity0.71Crompton Greaves LtdMotors & Generators0.67Dishman Pharmaceuticals & Chemicals LtdDrug Formulations0.43Exide Industries LtdStorage Batteries0.73Glenmark Pharmaceuticals LtdDrug Formulations0.43Hindustan Unilever LtdCosmetics/Soaps/Toiletries/Detergents0.33HDFC BankBanking Services1.70HDFC LtdHousing Finance Services1.44ICICI Bank LtdBanking Services1.44Infosys Technologies LtdComputer Software1.41Infrastructure Dev Fin Co LtdFinance Related Allied Activities0.23ITC LtdCigarettes1.70Ivrcl Infrastructures & Projects LtdConstruction Of Roads, Bridges, Tunnels Etc.0.30Larsen And Toubro LtdIndustrial Contracts & Turnkey Projects1.03Marico LtdEdible Oils0.430.43NTPC LtdThermal Electricity0.74Oil & Natural Gas Corp LtdFinancial Institutions0.93Punjab National BankBanking Services0.59Power Finance Corp LtdFinancial Institutions0.93Reliance Industries LtdRefinery2.34Reliance Industries LtdRefinery2.34Reliance Industries Ltd </th <th></th> <th>Rating</th> <th></th>		Rating	
Axis Bank LtdBanking Services1.04Bharat Heavy Electricals LtdPrime Movers1.27Bharti Airtel LtdCellular Mobile Phone Service1.31Cesc LtdCoal Based Thermal Electricity0.71Crompton Greaves LtdMotors & Generators0.67Dishman Pharmaceuticals & Chemicals LtdDrug Formulations0.43Exide Industries LtdDrug Formulations0.43Hindustan Unilever LtdCosmetics/Soaps/Toiletries/Detergents0.33HDFC BankBanking Services1.70HDFC LtdHousing Finance Services1.44ICICI Bank LtdBanking Services1.42Infosys Technologies LtdComputer Software1.41Infrastructure Dev Fin Co LtdFinance Related Allied Activities0.23ITC LtdCigarettes1.70Vrcl Infrastructures & Projects LtdConstruction Of Roads, Bridges, Tunnels Etc.0.30Larsen And Toubro LtdIndustrial Contracts & Turnkey Projects1.03Marico LtdEdible Oils0.499.93Power Finance Corp LtdFinance Related Illiod Software0.59Power Finance Corp LtdFinancial Institutions0.93Punjab National BankBanking Services0.39Reliance Industries LtdRefinery2.34Reliance Petroleum LtdRefinery2.34Reliance Communication LtdCellular Mobile Phone Service0.31Reliance Industries LtdDiversified0.62State Bank Of IndiaBanking Services0.39<			
Bharat Heavy Electricals LtdPrime Movers1.27Bharti Airtel LtdCellular Mobile Phone Service1.31Cesc LtdCoal Based Thermal Electricity0.71Crompton Greaves LtdMotors & Generators0.67Dishman Pharmaceuticals & Chemicals LtdDrug Formulations0.43Exide Industries LtdStorage Batteries0.73Glenmark Pharmaceuticals LtdDrug Formulations0.43Hindustan Unilever LtdCosmetics/Soaps/Toiletries/Detergents0.33HDFC BankBanking Services1.70HDFC LtdHousing Finance Services1.44ICICI Bank LtdBanking Services1.42Infosys Technologies LtdComputer Software1.41Infrastructure Dev Fin Co LtdFinance Related Allied Activities0.23ITC LtdCigarettes1.70Ivrcl Infrastructures & Projects LtdConstruction Of Roads, Bridges, Tunnels Etc.0.30Larsen And Toubro LtdIndustrial Contracts & Turnkey Projects1.03Marico LtdCommunation Services0.59Power Finance Corp LtdFinancial Institutions0.93Punjab National BankBanking Services0.39Reliance Industries LtdRefinery2.34Reliance Communication LtdCellular Mobile Phone Service0.31Reliance Industries LtdDiversified0.62State Bank Of IndiaBanking Services1.34Sterlite Industries LtdDiversified0.62State Bank Of IndiaBanking Services1.34 </td <td>ABB Ltd</td> <td>Switchgears</td> <td>0.12</td>	ABB Ltd	Switchgears	0.12
Bharti Airtel LtdCellular Mobile Phone Service1.31Cesc LtdCoal Based Thermal Electricity0.71Crompton Greaves LtdMotors & Generators0.67Dishman Pharmaceuticals & Chemicals LtdDrug Formulations0.43Exide Industries LtdStorage Batteries0.73Glenmark Pharmaceuticals LtdDrug Formulations0.43Hindustan Unilever LtdCosmetics/Soaps/Toiletries/Detergents0.33HDFC BankBanking Services1.70HDFC LtdHousing Finance Services1.44ICICI Bank LtdBanking Services1.42Infosys Technologies LtdComputer Software1.41Infrastructure Dev Fin Co LtdFinance Related Allied Activities0.23ITC LtdCigarettes1.70Ivrcl Infrastructures & Projects LtdConstruction Of Roads, Bridges, Tunnels Etc.0.30Larsen And Toubro LtdIndustrial Contracts & Turnkey Projects1.03Marico LtdThermal Electricity0.74Oil & Natural Gas Corp LtdPetroleum Oil1.06Oriental Bank Of CommerceBanking Services0.39Punjab National BankBanking Services0.39Reliance Industries LtdRefinery2.34Reliance Communication LtdCellular Mobile Phone Service0.31Reliance Industries LtdDiversified0.62Statte Bank Of IndiaBanking Services1.34Sterlite Industries (India) LtdCopper & Copper Products0.68Sun Pharmaceutical Industries LtdDrug			
Cesc LtdCoal Based Thermal Electricity0.71Crompton Greaves LtdMotors & Generators0.67Dishman Pharmaceuticals & Chemicals LtdDrug Formulations0.43Exide Industries LtdStorage Batteries0.73Glenmark Pharmaceuticals LtdDrug Formulations0.43Hindustan Unilever LtdCosmetics/Soaps/Toiletries/Detergents0.33HDFC BankBanking Services1.70HDFC ItdHousing Finance Services1.44ICICI Bank LtdBanking Services1.42Infosys Technologies LtdComputer Software1.41Infrastructure Dev Fin Co LtdFinance Related Allied Activities0.23ITC LtdCigarettes1.70Ivrcl Infrastructures & Projects LtdConstruction Of Roads, Bridges, Tunnels Etc.0.30Larsen And Toubro LtdIndustrial Contracts & Turnkey Projects1.03Marico LtdEdible Oils0.400.40NTPC LtdThermal Electricity0.74Oil & Natural Gas Corp LtdPetroleum Oil1.06Oriental Bank Of CommerceBanking Services0.39Power Finance Corp LtdFinancial Institutions0.93Punjab National BankBanking Services0.31Reliance Petroleum LtdRefinery2.34Reliance Petroleum LtdRefinery0.48Sintex Industries LtdDiversified0.62State Bank Of IndiaBanking Services1.34Sterlite Industries (India) LtdCopper & Copper Products0.88Sun Ph	Bharat Heavy Electricals Ltd		1.27
Crompton Greaves LtdMotors & Generators0.67Dishman Pharmaceuticals & Chemicals LtdDrug Formulations0.43Exide Industries LtdStorage Batteries0.73Glenmark Pharmaceuticals LtdDrug Formulations0.43Hindustan Unilever LtdCosmetics/Soaps/Toiletries/Detergents0.33HDFC BankBanking Services1.70HDFC LtdHousing Finance Services1.44ICICI Bank LtdBanking Services1.42Infosys Technologies LtdComputer Software1.41Infrastructure Dev Fin Co LtdFinance Related Allied Activities0.23ITC LtdCigarettes1.70Ivrcl Infrastructures & Projects LtdConstruction Of Roads, Bridges, Tunnels Etc.0.30Larsen And Toubro LtdIndustrial Contracts & Turnkey Projects1.03Marico LtdEdible Oils0.400.43Oriental Bank Of CommerceBanking Services0.59Power Finance Corp LtdFinancial Institutions0.93Punjab National BankBanking Services0.39Reliance Industries LtdRefinery2.34Reliance Petroleum LtdRefinery0.48Sintex Industries LtdDiversified0.62State Bank Of IndiaBanking Services0.39Reliance Industries LtdDiversified0.62State Bank Of IndiaBanking Services1.34Sterlite Industries (India) LtdCopper & Copper Products0.88Sun Pharmaceutical Industries LtdDrug Formulations0.53 <td></td> <td></td> <td>1.31</td>			1.31
Dishman Pharmaceuticals & Chemicals LtdDrug Formulations0.43Exide Industries LtdStorage Batteries0.73Glenmark Pharmaceuticals LtdDrug Formulations0.43Hindustan Unilever LtdCosmetics/Soaps/Toiletries/Detergents0.33HDFC BankBanking Services1.70HDFC LtdHousing Finance Services1.44ICICI Bank LtdBanking Services1.42Infosys Technologies LtdComputer Software1.41Infrastructure Dev Fin Co LtdFinance Related Allied Activities0.23ITC LtdCigarettes1.70Ivrcl Infrastructures & Projects LtdConstruction Of Roads, Bridges, Tunnels Etc.0.30Larsen And Toubro LtdIndustrial Contracts & Turnkey Projects1.03Marico LtdEdible Oils0.44Ori & Natural Gas Corp LtdPetroleum Oil1.06Oriental Bank Of CommerceBanking Services0.59Power Finance Corp LtdFinancial Institutions0.93Punjab National BankBanking Services0.39Reliance Industries LtdRefinery2.34Reliance Petroleum LtdRefinery0.48Sintex Industries LtdDiversified0.62State Bank Of IndiaBanking Services1.34Sterlite Industries (India) LtdCopper & Copper Products0.88Sun Pharmaceutical Industries LtdDrug Formulations0.53Government Securities0.53Government Securities3.30	Cesc Ltd	Coal Based Thermal Electricity	0.71
Exide Industries LtdStorage Batteries0.73Glenmark Pharmaceuticals LtdDrug Formulations0.43Hindustan Unilever LtdCosmetics/Soaps/Toiletries/Detergents0.33HDFC BankBanking Services1.70HDFC LtdHousing Finance Services1.44ICICI Bank LtdBanking Services1.42Infosys Technologies LtdComputer Software1.41Infrastructure Dev Fin Co LtdFinance Related Allied Activities0.23ITC LtdCigarettes1.70Ivrcl Infrastructures & Projects LtdConstruction Of Roads, Bridges, Tunnels Etc.0.30Larsen And Toubro LtdIndustrial Contracts & Turnkey Projects1.03Marico LtdEdible Oils0.400.74Oil & Natural Gas Corp LtdPetroleum Oil1.06Oriental Bank Of CommerceBanking Services0.59Power Finance Corp LtdFinancial Institutions0.93Punjab National BankBanking Services0.31Reliance Industries LtdRefinery2.34Reliance Petroleum LtdRefinery0.48Sintex Industries LtdDiversified0.62State Bank Of IndiaBanking Services1.34Sterlite Industries (India) LtdCopper & Copper Products0.88Sun Pharmaceutical Industries LtdDrug Formulations0.53Government Securities0.53Government Securities3.30	Crompton Greaves Ltd	Motors & Generators	0.67
Glenmark Pharmaceuticals LtdDrug Formulations0.43Hindustan Unilever LtdCosmetics/Soaps/Toiletries/Detergents0.33HDFC BankBanking Services1.70HDFC LtdHousing Finance Services1.44ICICI Bank LtdBanking Services1.42Infosys Technologies LtdComputer Software1.41Infrastructure Dev Fin Co LtdFinance Related Allied Activities0.23ITC LtdCigarettes1.70Ivrcl Infrastructures & Projects LtdConstruction Of Roads, Bridges, Tunnels Etc.0.30Iarsen And Toubro LtdIndustrial Contracts & Turnkey Projects1.03Marico LtdEdible Oils0.40NTPC LtdThermal Electricity0.74Oil & Natural Gas Corp LtdPetroleum Oil1.06Oriental Bank Of CommerceBanking Services0.39Punjab National BankBanking Services0.39Reliance Communication LtdCellular Mobile Phone Service0.31Reliance Industries LtdRefinery0.48Sintex Industries LtdDiversified0.62State Bank Of IndiaBanking Services1.34Sterlite Industries (India) LtdCopper & Copper Products0.88Sun Pharmaceutical Industries LtdDrug Formulations0.53Government SecuritiesXagXagXag	Dishman Pharmaceuticals & Chemicals Ltd	Drug Formulations	0.43
Hindustan Unilever LtdCosmetics/Soaps/Toiletries/Detergents0.33HDFC BankBanking Services1.70HDFC LtdHousing Finance Services1.44ICICI Bank LtdBanking Services1.42Infosys Technologies LtdComputer Software1.41Infrastructure Dev Fin Co LtdFinance Related Allied Activities0.23ITC LtdCigarettes1.70Ivrcl Infrastructures & Projects LtdConstruction Of Roads, Bridges, Tunnels Etc.0.30Larsen And Toubro LtdIndustrial Contracts & Turnkey Projects1.03Marico LtdEdible Oils0.40NTPC LtdThermal Electricity0.74Oil & Natural Gas Corp LtdPetroleum Oil1.06Oriental Bank Of CommerceBanking Services0.59Power Finance Corp LtdFinancial Institutions0.93Punjab National BankBanking Services0.31Reliance Industries LtdRefinery2.34Reliance Petroleum LtdRefinery0.48Sintex Industries LtdDiversified0.62State Bank Of IndiaBanking Services1.34Sterlite Industries (India) LtdCopper & Copper Products0.88Sun Pharmaceutical Industries LtdDrug Formulations0.53Government Securities0.533.30	Exide Industries Ltd	Storage Batteries	0.73
HDFC BankBanking Services1.70HDFC LtdHousing Finance Services1.44ICICI Bank LtdBanking Services1.42Infosys Technologies LtdComputer Software1.41Infrastructure Dev Fin Co LtdFinance Related Allied Activities0.23ITC LtdCigarettes1.70Ivrcl Infrastructures & Projects LtdConstruction Of Roads, Bridges, Tunnels Etc.0.30Larsen And Toubro LtdIndustrial Contracts & Turnkey Projects1.03Marico LtdEdible Oils0.40NTPC LtdThermal Electricity0.74Oil & Natural Gas Corp LtdPetroleum Oil1.06Oriental Bank Of CommerceBanking Services0.59Power Finance Corp LtdFinancial Institutions0.93Punjab National BankBanking Services0.31Reliance Industries LtdRefinery2.34Reliance Petroleum LtdRefinery0.48Sintex Industries LtdDiversified0.62State Bank Of IndiaBanking Services1.34Sterlite Industries (India) LtdCopper & Copper Products0.88Sun Pharmaceutical Industries LtdDrug Formulations0.53Government Securities0.533.30	Glenmark Pharmaceuticals Ltd	Drug Formulations	0.43
HDFC LtdHousing Finance Services1.44ICICI Bank LtdBanking Services1.42Infosys Technologies LtdComputer Software1.41Infrastructure Dev Fin Co LtdFinance Related Allied Activities0.23ITC LtdCigarettes1.70Ivrcl Infrastructures & Projects LtdConstruction Of Roads, Bridges, Tunnels Etc.0.30Larsen And Toubro LtdIndustrial Contracts & Turnkey Projects1.03Marico LtdEdible Oils0.40NTPC LtdThermal Electricity0.74Oil & Natural Gas Corp LtdPetroleum Oil1.06Oriental Bank Of CommerceBanking Services0.59Power Finance Corp LtdFinancial Institutions0.93Punjab National BankBanking Services0.31Reliance Industries LtdRefinery2.34Reliance Petroleum LtdRefinery0.48Sintex Industries LtdDiversified0.62State Bank Of IndiaBanking Services1.34Sterlite Industries (India) LtdCopper & Copper Products0.88Sun Pharmaceutical Industries LtdDrug Formulations0.53Government Securities0.533.30	Hindustan Unilever Ltd	Cosmetics/Soaps/Toiletries/Detergents	0.33
ICICI Bank LtdBanking Services1.42Infosys Technologies LtdComputer Software1.41Infrastructure Dev Fin Co LtdFinance Related Allied Activities0.23ITC LtdCigarettes1.70Ivrcl Infrastructures & Projects LtdConstruction Of Roads, Bridges, Tunnels Etc.0.30Larsen And Toubro LtdIndustrial Contracts & Turnkey Projects1.03Marico LtdEdible Oils0.40NTPC LtdThermal Electricity0.74Oil & Natural Gas Corp LtdPetroleum Oil1.06Oriental Bank Of CommerceBanking Services0.39Punjab National BankBanking Services0.39Reliance Industries LtdRefinery2.34Reliance Petroleum LtdRefinery0.48Sintex Industries LtdDiversified0.62State Bank Of IndiaBanking Services1.34Sterlite Industries (India) LtdCopper & Copper Products0.88Sun Pharmaceutical Industries LtdDrug Formulations0.53Government Securities0.530.530.53			1.70
Infosys Technologies LtdComputer Software1.41Infrastructure Dev Fin Co LtdFinance Related Allied Activities0.23ITC LtdCigarettes1.70Ivrcl Infrastructures & Projects LtdConstruction Of Roads, Bridges, Tunnels Etc.0.30Larsen And Toubro LtdIndustrial Contracts & Turnkey Projects1.03Marico LtdEdible Oils0.40NTPC LtdThermal Electricity0.74Oil & Natural Gas Corp LtdPetroleum Oil1.06Oriental Bank Of CommerceBanking Services0.59Power Finance Corp LtdFinancial Institutions0.93Punjab National BankBanking Services0.31Reliance Industries LtdRefinery2.34Sintex Industries LtdDiversified0.62State Bank Of IndiaBanking Services1.34Sterlite Industries (India) LtdCopper & Copper Products0.88Sun Pharmaceutical Industries LtdDrug Formulations0.53Government Securities0.530.53	HDFC Ltd	Housing Finance Services	1.44
Infrastructure Dev Fin Co LtdFinance Related Allied Activities0.23ITC LtdCigarettes1.70Ivrcl Infrastructures & Projects LtdConstruction Of Roads, Bridges, Tunnels Etc.0.30Larsen And Toubro LtdIndustrial Contracts & Turnkey Projects1.03Marico LtdEdible Oils0.40NTPC LtdThermal Electricity0.74Oil & Natural Gas Corp LtdPetroleum Oil1.06Oriental Bank Of CommerceBanking Services0.59Power Finance Corp LtdFinancial Institutions0.93Punjab National BankBanking Services0.31Reliance Industries LtdRefinery2.34Sintex Industries LtdDiversified0.62State Bank Of IndiaBanking Services1.34Sterlite Industries (India) LtdCopper & Copper Products0.88Sun Pharmaceutical Industries LtdDrug Formulations0.53Government Securities0.530.53	ICICI Bank Ltd	Banking Services	1.42
ITC LtdCigarettes1.70Ivrcl Infrastructures & Projects LtdConstruction Of Roads, Bridges, Tunnels Etc.0.30Larsen And Toubro LtdIndustrial Contracts & Turnkey Projects1.03Marico LtdEdible Oils0.40NTPC LtdThermal Electricity0.74Oil & Natural Gas Corp LtdPetroleum Oil1.06Oriental Bank Of CommerceBanking Services0.59Power Finance Corp LtdFinancial Institutions0.93Punjab National BankBanking Services0.39Reliance Communication LtdCellular Mobile Phone Service0.31Reliance Petroleum LtdRefinery2.34Sintex Industries LtdDiversified0.62State Bank Of IndiaBanking Services1.34Sterlite Industries LtdCopper & Copper Products0.88Sun Pharmaceutical Industries LtdDrug Formulations0.53Government Securities0.533.30	Infosys Technologies Ltd	Computer Software	1.41
Ivrcl Infrastructures & Projects LtdConstruction Of Roads, Bridges, Tunnels Etc.0.30Larsen And Toubro LtdIndustrial Contracts & Turnkey Projects1.03Marico LtdEdible Oils0.40NTPC LtdThermal Electricity0.74Oil & Natural Gas Corp LtdPetroleum Oil1.06Oriental Bank Of CommerceBanking Services0.59Power Finance Corp LtdFinancial Institutions0.93Punjab National BankBanking Services0.39Reliance Communication LtdCellular Mobile Phone Service0.31Reliance Petroleum LtdRefinery2.34Sintex Industries LtdDiversified0.62State Bank Of IndiaBanking Services1.34Sterlite Industries (India) LtdCopper & Copper Products0.88Sun Pharmaceutical Industries LtdDrug Formulations0.53Government Securities0.533.30	Infrastructure Dev Fin Co Ltd	Finance Related Allied Activities	0.23
Larsen And Toubro LtdIndustrial Contracts & Turnkey Projects1.03Marico LtdEdible Oils0.40NTPC LtdThermal Electricity0.74Oil & Natural Gas Corp LtdPetroleum Oil1.06Oriental Bank Of CommerceBanking Services0.59Power Finance Corp LtdFinancial Institutions0.93Punjab National BankBanking Services0.39Reliance Communication LtdCellular Mobile Phone Service0.31Reliance Petroleum LtdRefinery2.34Reliance Petroleum LtdDiversified0.62State Bank Of IndiaBanking Services1.34Sterlite Industries (India) LtdCopper & Copper Products0.88Sun Pharmaceutical Industries LtdDrug Formulations0.53Government Securities0.533.30	ITC Ltd	Cigarettes	1.70
Marico LtdEdible Oils0.40NTPC LtdThermal Electricity0.74Oil & Natural Gas Corp LtdPetroleum Oil1.06Oriental Bank Of CommerceBanking Services0.59Power Finance Corp LtdFinancial Institutions0.93Punjab National BankBanking Services0.39Reliance Communication LtdCellular Mobile Phone Service0.31Reliance Industries LtdRefinery2.34Reliance Petroleum LtdRefinery0.48Sintex Industries LtdDiversified0.62State Bank Of IndiaBanking Services1.34Sterlite Industries (India) LtdCopper & Copper Products0.88Sun Pharmaceutical Industries LtdDrug Formulations0.53Government Securities3.303.30	Ivrcl Infrastructures & Projects Ltd	Construction Of Roads, Bridges, Tunnels Etc.	0.30
NTPC LtdThermal Electricity0.74Oil & Natural Gas Corp LtdPetroleum Oil1.06Oriental Bank Of CommerceBanking Services0.59Power Finance Corp LtdFinancial Institutions0.93Punjab National BankBanking Services0.39Reliance Communication LtdCellular Mobile Phone Service0.31Reliance Industries LtdRefinery2.34Sintex Industries LtdDiversified0.62State Bank Of IndiaBanking Services1.34Sterlite Industries (India) LtdCopper & Copper Products0.88Sun Pharmaceutical Industries LtdDrug Formulations0.53Government Securities3.303.30	Larsen And Toubro Ltd	Industrial Contracts & Turnkey Projects	1.03
Oil & Natural Gas Corp LtdPetroleum Oil1.06Oriental Bank Of CommerceBanking Services0.59Power Finance Corp LtdFinancial Institutions0.93Punjab National BankBanking Services0.39Reliance Communication LtdCellular Mobile Phone Service0.31Reliance Industries LtdRefinery2.34Reliance Petroleum LtdRefinery0.48Sintex Industries LtdDiversified0.62State Bank Of IndiaBanking Services1.34Sterlite Industries (India) LtdCopper & Copper Products0.88Sun Pharmaceutical Industries LtdDrug Formulations0.53Government Securities3.303.30	Marico Ltd	Edible Oils	0.40
Oriental Bank Of CommerceBanking Services0.59Power Finance Corp LtdFinancial Institutions0.93Punjab National BankBanking Services0.39Reliance Communication LtdCellular Mobile Phone Service0.31Reliance Industries LtdRefinery2.34Reliance Petroleum LtdRefinery0.48Sintex Industries LtdDiversified0.62State Bank Of IndiaBanking Services1.34Sterlite Industries (India) LtdCopper & Copper Products0.88Sun Pharmaceutical Industries LtdDrug Formulations0.53Government Securities3.30	NTPC Ltd	Thermal Electricity	0.74
Power Finance Corp LtdFinancial Institutions0.93Punjab National BankBanking Services0.39Reliance Communication LtdCellular Mobile Phone Service0.31Reliance Industries LtdRefinery2.34Reliance Petroleum LtdRefinery0.48Sintex Industries LtdDiversified0.62State Bank Of IndiaBanking Services1.34Sterlite Industries (India) LtdCopper & Copper Products0.88Sun Pharmaceutical Industries LtdDrug Formulations0.53Government Securities3.30	Oil & Natural Gas Corp Ltd	Petroleum Oil	1.06
Punjab National BankBanking Services0.39Reliance Communication LtdCellular Mobile Phone Service0.31Reliance Industries LtdRefinery2.34Reliance Petroleum LtdRefinery0.48Sintex Industries LtdDiversified0.62State Bank Of IndiaBanking Services1.34Sterlite Industries (India) LtdCopper & Copper Products0.88Sun Pharmaceutical Industries LtdDrug Formulations0.53Government Securities3.30	Oriental Bank Of Commerce	Banking Services	0.59
Reliance Communication LtdCellular Mobile Phone Service0.31Reliance Industries LtdRefinery2.34Reliance Petroleum LtdRefinery0.48Sintex Industries LtdDiversified0.62State Bank Of IndiaBanking Services1.34Sterlite Industries (India) LtdCopper & Copper Products0.88Sun Pharmaceutical Industries LtdDrug Formulations0.53Government Securities3.30	Power Finance Corp Ltd	Financial Institutions	0.93
Reliance Industries LtdRefinery2.34Reliance Petroleum LtdRefinery0.48Sintex Industries LtdDiversified0.62State Bank Of IndiaBanking Services1.34Sterlite Industries (India) LtdCopper & Copper Products0.88Sun Pharmaceutical Industries LtdDrug Formulations0.53Government Securities3.30	Punjab National Bank	Banking Services	0.39
Reliance Petroleum LtdRefinery0.48Sintex Industries LtdDiversified0.62State Bank Of IndiaBanking Services1.34Sterlite Industries (India) LtdCopper & Copper Products0.88Sun Pharmaceutical Industries LtdDrug Formulations0.53Government Securities3.30	Reliance Communication Ltd	Cellular Mobile Phone Service	0.31
Sintex Industries LtdDiversified0.62State Bank Of IndiaBanking Services1.34Sterlite Industries (India) LtdCopper & Copper Products0.88Sun Pharmaceutical Industries LtdDrug Formulations0.53Government Securities3.30	Reliance Industries Ltd	Refinery	2.34
State Bank Of IndiaBanking Services1.34Sterlite Industries (India) LtdCopper & Copper Products0.88Sun Pharmaceutical Industries LtdDrug Formulations0.53Government Securities3.30	Reliance Petroleum Ltd	Refinery	0.48
Sterlite Industries (India) Ltd Copper & Copper Products 0.88   Sun Pharmaceutical Industries Ltd Drug Formulations 0.53   Government Securities 3.30	Sintex Industries Ltd	Diversified	0.62
Sun Pharmaceutical Industries Ltd Drug Formulations 0.53   Government Securities 3.30	State Bank Of India	Banking Services	1.34
Sun Pharmaceutical Industries Ltd Drug Formulations 0.53   Government Securities 3.30	Sterlite Industries (India) Ltd	Copper & Copper Products	0.88
Government Securities 3.30	Sun Pharmaceutical Industries Ltd		0.53
9.39% GOL 2011 Sovereign 3.30	Government Securities		
	9.39% GOI 2011	Sovereign	3.30
Corporate Bonds 46.10	Corporate Bonds	<u> </u>	46.10
8.40% Exim Bank 2010 AAA 11.64	1	AAA	11.64
7.20% HDFC 2010 AAA 34.46	7.20% HDFC 2010	AAA	34.46
Cash, Bank & Others 23.71			
Cash, Bank & Others 23.71			
Net Assets 100.00	,		

# Disclaimer

#### Investment Report July, 2009

#### **Disclaimer:**

- 1. The fund is managed by Tata AIG Life Insurance Company Ltd. (hereinafter the "Company").
- 2. Past performance is not indicative of future results. Returns are calculated on an absolute basis for a period of less than (or equal to) a year, with reinvestment of dividends (if any).
- 3. All investments made by the Company are subject to market risks. The Company does not guarantee any assured returns. The investment income and price may go down as well as up depending on several factors influencing the market.
- 4. Every effort is made to ensure that all information contained in this publication is accurate at the date of publication, but no responsibility or liability in respect of any error or omission is accepted by the Company.
- 5. Tax benefits are as per the Income Tax Act, 1961 and are subject to amendments made therein from time to time.
- 6. This material belongs to Tata AIG Life Insurance Company Ltd. Any unauthorised use, reprint or circulation is prohibited.
- 7. Please know the associated risks and the applicable charges from your Insurance agent or the intermediary or policy document of the Insurer.
- 8. Various funds offered under this contract are the names of funds and do not, in any way, indicate the quality of the plans, their future prospects & returns.
- 9. Premium paid in ULIPs are subject to Investment risks associated with capital markets & the NAV of the units may go up or down based on the performance of the fund and factors influencing capital markets & the insured is responsible for his/her decision.
- 10. ULIP products are different from traditional Life Insurance products and are subject to risk factors.
- 11. Tata AIG Life Insurance Company Limited is only the name of insurance company and i. Pension Short-term Fixed Income, ii. Pension Income, iii. Pension Equity, iv. Pension Liquid, v. Pension Balanced, vi. Pension Bond, vii. Pension Growth, are only the names of the funds and does not in any way indicate the quality of the contracts, its future prospects or returns.

Tata AIG Life Insurance Company Ltd. (Tata AIG Life) (Regn. No. 110) Registered and Corporate Office: Peninsula Towers, 6th Floor, Peninsula Corporate Park, Ganpatrao Kadam Marg, Lower Parel, Mumbai - 400 013. Visit us at www.tata-aig-life.com or call toll-free on 1800-11-9966. Insurance is the subject matter of the solicitation